


Nama : Muhammad Rendy
NIM : 22/503275/TK/54980

Awal

Form1

**PLN**

Nama Karyawan


Dep. Karyawan

ID Departemen:
HR : HR
ENG : Engineer
DEV : Developer
PM : Product M
FIN : Finance

	_id_karyawan	_nama	_id_dep	_nama_dep
▶	K1	Rendy	HR	HR
	K2	kocak	ENG	Engineer
	K3	junpro	PM	Product Manager
*				

Insert data

Form1


**PLN**

Nama Karyawan

Dep. Karyawan


ID Departemen:
HR : HR
ENG : Engineer
DEV : Developer
PM : Product M
FIN : Finance

	_id_karyawan	_nama	_id_dep	_nama_dep
	K1	Rendy	HR	HR
	K2	kocak	ENG	Engineer
▶	K3	junpro	PM	Product Manager
*				

Informasi
 Data karyawan berhasil dimasukkan!

Yang di Ensert tadi kita Edit

Form1

**PLN**


Nama Karyawan

Dep. Karyawan

ID Departemen:
HR : HR
ENG : Engineer
DEV : Developer
PM : Product M
FIN : Finance


	_id_karyawan	_nama	_id_dep	_nama_dep
	K1	Rendy	HR	HR
	K2	kocak	ENG	Engineer
	K3	junpro	PM	Product Manager
▶	K4	dia	FIN	Finance
*				

Informasi ×

 Data karyawan berhasil diperbarui!

Yang di Edit kita Delete

Form1

**PLN**


Nama Karyawan

Dep. Karyawan

ID Departemen:
HR : HR
ENG : Engineer
DEV : Developer
PM : Product M
FIN : Finance


	_id_karyawan	_nama	_id_dep	_nama_dep
	K1	Rendy	HR	HR
	K2	kocak	ENG	Engineer
	K3	junpro	PM	Product Manager
▶	K4	kamu	PM	Product Manager
*				

Informasi ×

 Data karyawan berhasil dihapus!

Maka tampilan akhir sama seperti awal

Form1



PLN

Nama Karyawan

Dep. Karyawan

Insert

Edit

Delete

ID Departemen:
HR : HR
ENG : Engineer
DEV : Developer
PM : Product M
FIN : Finance

	_id_karyawan	_nama	_id_dep	_nama_dep
▶	K1	Rendy	HR	HR
	K2	kocak	ENG	Engineer
	K3	junpro	PM	Product Manager
*				