


Meriton Hotel



Occupancy

Bookings

Cancellations

property\_id

All

Date

All

Month\_name

All

Weeknumber

All

room\_class

All

MOM\_Rev%

50.44%

Weekly%\_Rev

1385.34%

Rev\_PAR

\$7.35K

ADR

14.91K

Total\_Revenue

\$1.71bn

Revenue by property\_name

property\_name

Meriton Exotica

Meriton Palace

Meriton City

Meriton Blu

Meriton Bay

Meriton Grands

Meriton Seasons

Revenue

\$0.0bn

\$0.1bn

\$0.2bn

\$0.3bn

Revenue by city

city

Mumbai

Delhi

Bangalore

Hyderabad

Agra

Pune

Goa

Revenue

\$0.0bn

\$0.5bn

Revenue by property\_name

property\_name

Meriton Exot...

Meriton Pala...

Meriton City

Meriton Blu

Meriton Bay

Meriton Gra...

Meriton Seas...

Revenue

\$0.0bn

\$0.2bn

\$0.4bn

Revenue by room\_class

room\_class

Elite

Premium

Presidential

Standard 18.12%

Elite 32.79%

Premium 27.05%

Preside... 22.05%

Date

1/05/2022

2/05/2022

3/05/2022

4/05/2022

5/05/2022

6/05/2022

7/05/2022

8/05/2022

9/05/2022

10/05/2022

11/05/2022

12/05/2022

13/05/2022

14/05/2022

15/05/2022

16/05/2022

17/05/2022

18/05/2022

19/05/2022

20/05/2022

21/05/2022

22/05/2022

23/05/2022

24/05/2022

25/05/2022

26/05/2022

27/05/2022

Total

Running\_total

\$25,357,111

\$42,765,917

\$60,300,105

\$77,632,159

\$95,533,195

\$112,960,081

\$138,182,064

\$163,879,383

\$181,417,364

\$199,114,360

\$217,041,068

\$234,516,453

\$252,379,504

\$277,617,984

\$298,695,160

\$313,462,020

\$327,782,843

\$341,976,304

\$356,652,229

\$371,310,398

\$392,540,159

\$417,961,673

\$435,821,902

\$453,075,360

\$470,888,682

\$488,326,115

\$506,055,104

\$1,708,771,229

Meriton Hotel



Finance

Bookings

Cancellations

Daytype

All

All

Date

All

Weeknumber

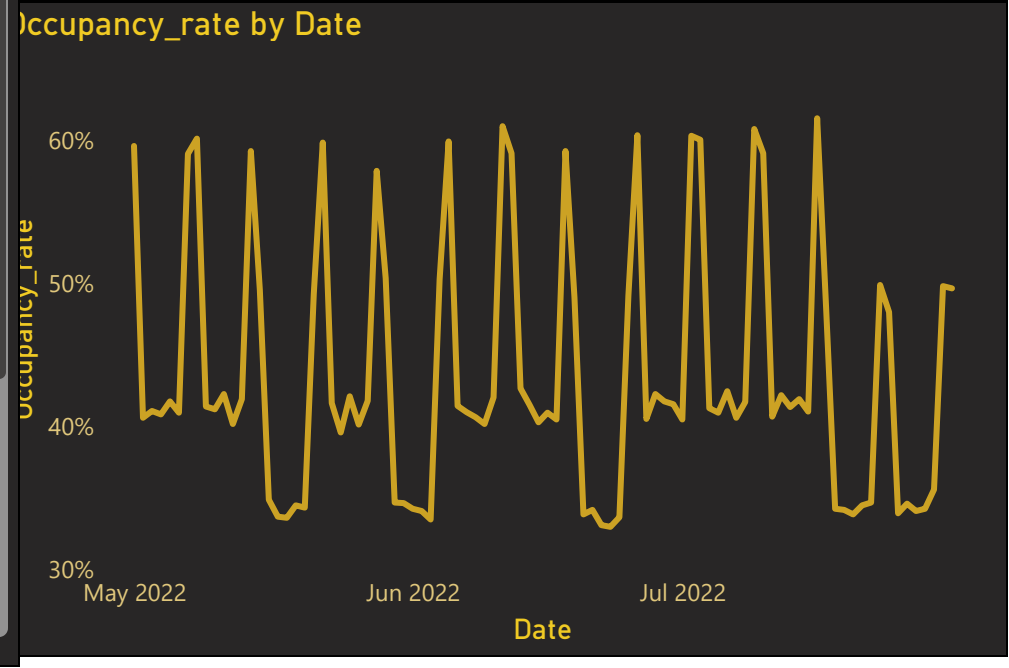
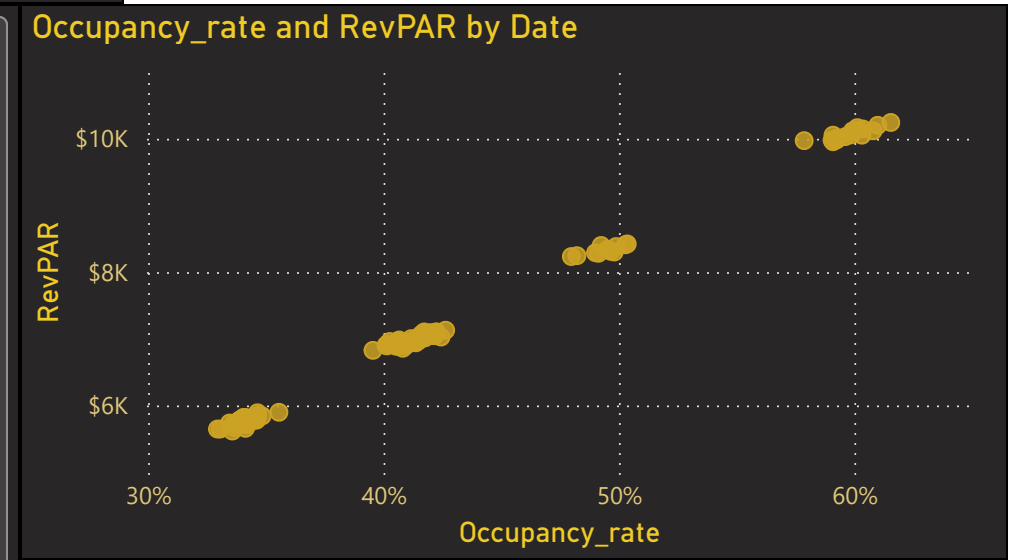
All

room\_class

All

Occupancy	MOM_Rev%	Rev_Corelation	MOM_trend	WOW_trend
43.50%	50.44%	1.00	-0.12%	0.00%

property_id	Elite	Premium	Presidential	Standard
19563	39.98%	39.99%	40.76%	39.64%
19562	49.76%	49.51%	50.70%	49.67%
19561	39.86%	39.99%	38.35%	41.00%
19560	48.66%	46.45%	48.30%	49.25%
19559	39.69%	41.43%	43.48%	41.08%
19558	32.78%	34.06%	36.80%	33.34%
18563	38.72%	39.60%	39.07%	39.57%
18562	49.42%	50.22%	50.71%	48.71%
18561	50.41%	50.17%	46.86%	49.41%
18560	50.00%	49.95%	52.03%	50.07%
18559	34.31%	33.65%	34.27%	33.02%
18558	39.60%	40.34%	40.71%	39.86%
17564	33.72%	33.42%	33.70%	33.22%
17563	50.00%	51.83%	50.34%	48.91%
17562	33.08%	31.56%	37.14%	35.38%
17561	50.69%	49.60%	55.71%	48.54%
17560	39.95%	39.52%	38.46%	40.30%
17559	49.92%	51.49%	50.62%	49.80%
17558	39.96%	38.77%	41.49%	40.85%
16563	50.03%	49.95%	48.31%	49.68%
Total	43.23%	43.25%	44.75%	43.53%



Meriton Hotel



Occupancy

Bookings

Finance

property\_id

All

Date

All

Month\_name

All

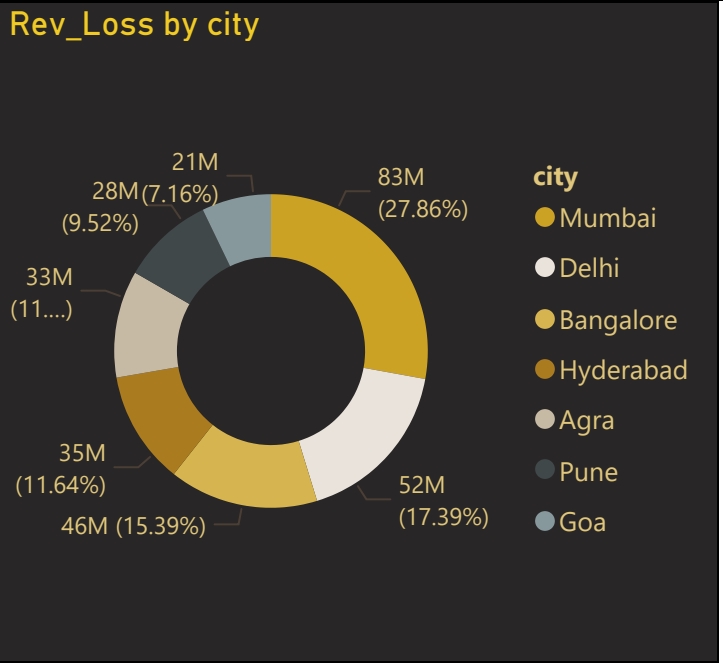
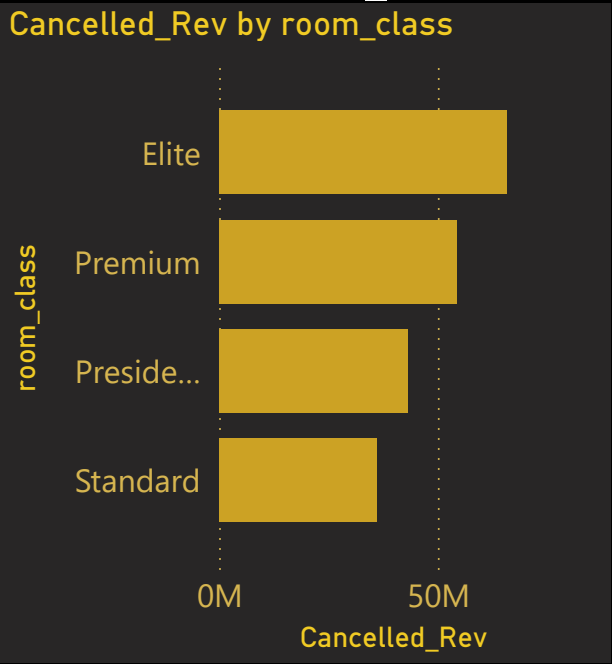
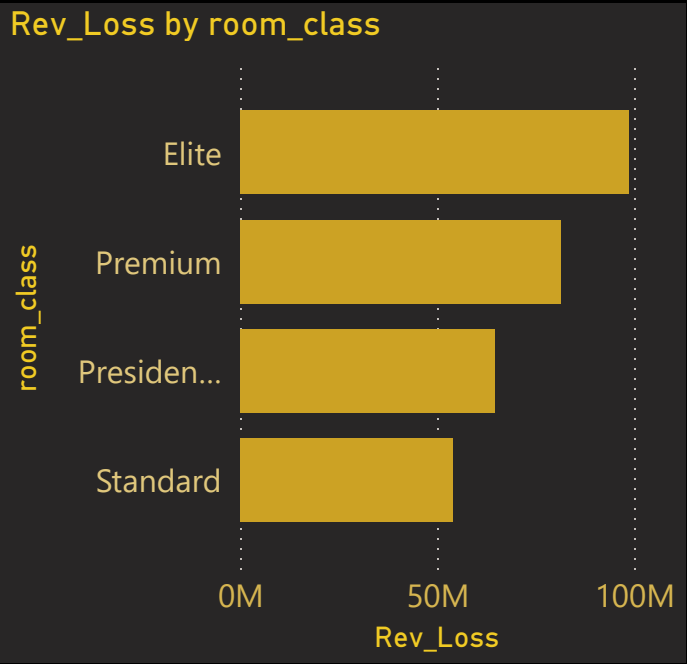
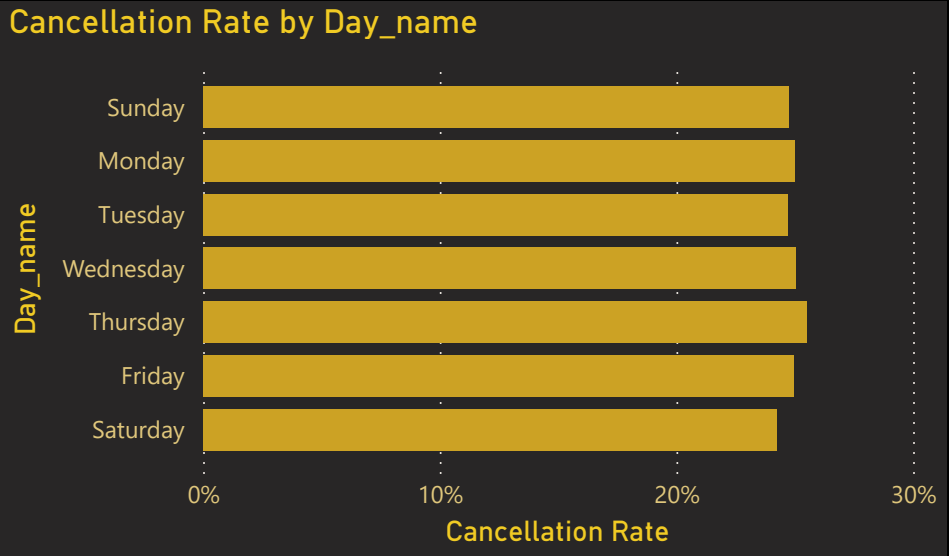
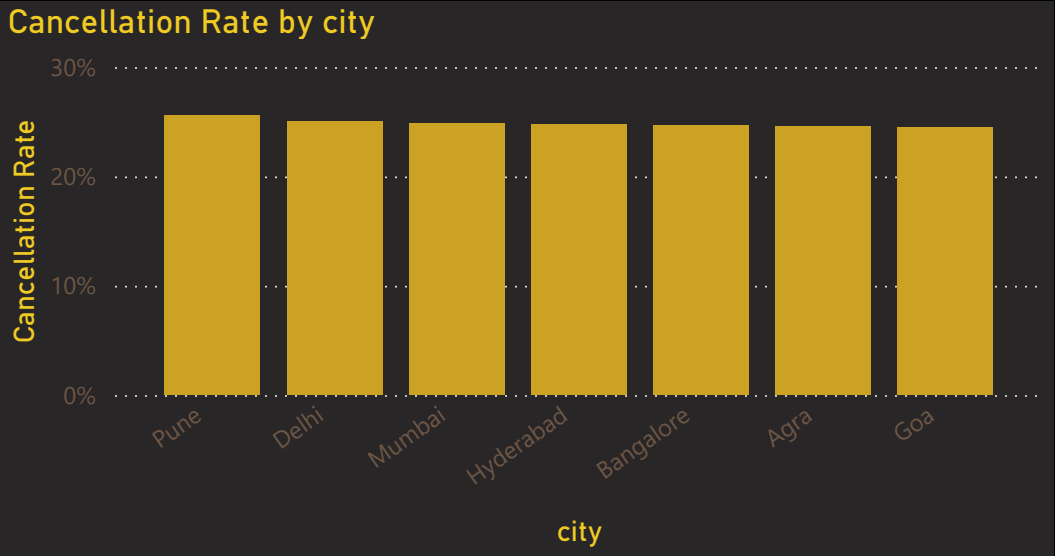
Weeknumber

All


room\_class

All

Cancellation_rate	Cancell_rev_Loss	Cancell_Avg_Capacity	WOW_Cancellation	MOM_Cancellation
24.83%	299M	7.35K	2.14%	-1%



Meriton Hotel



Occupancy

Finance

Cancellations

property\_id

All

Date

All

Month\_name

All

Weeknumber

All

room\_class

All

Online Booking\_rate

54.96%

offline\_Booking\_Rate

2.90%

Avg\_LeadTime\_booking

3.71

Rev\_per\_ava-Room

- 1%

ALOS

2.37

