

남C못

TEAM PROJECT

목차 및 소개

목차

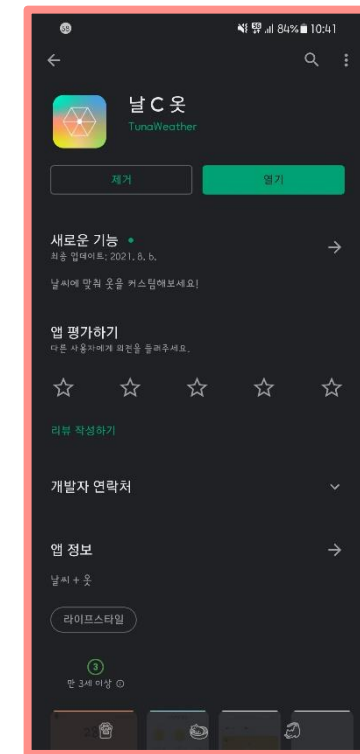
- 산출물
- 개발환경
- 시스템흐름도
- DB
- 주요기능

소개

오늘의 날씨

+

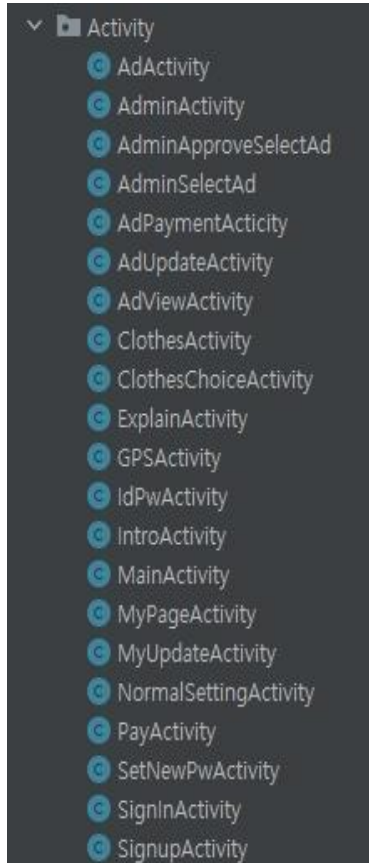
기온별 옷차림



산출물

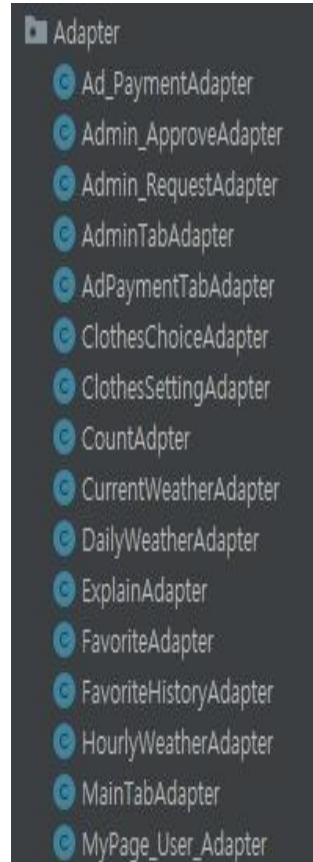
Activity

21개



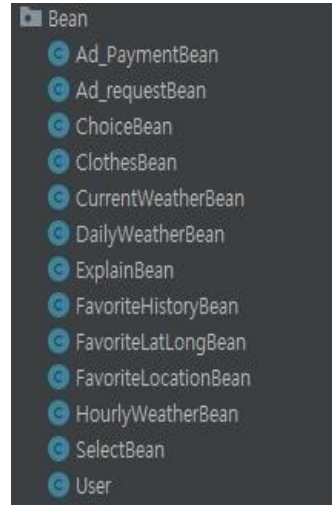
Adapter

16개



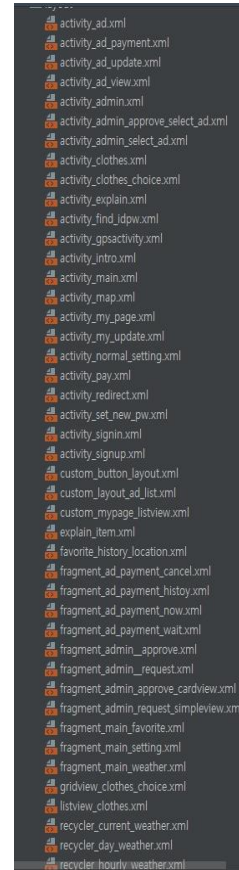
Bean

13개



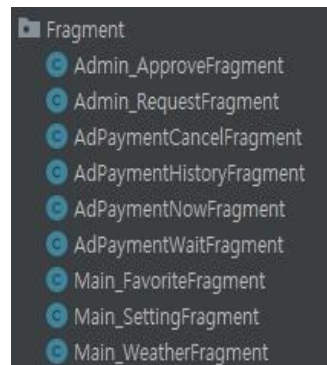
Layout

44개



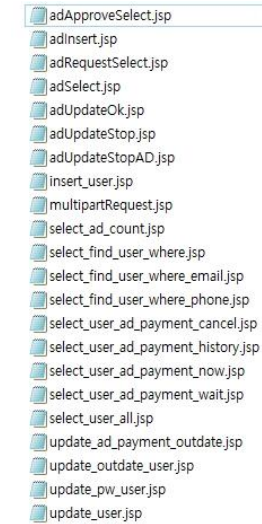
Fragment

9개

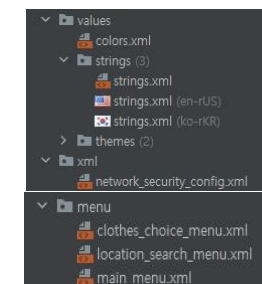


JSP

22개



ECT

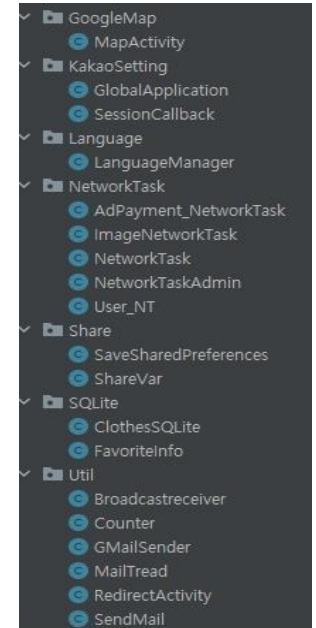


Strings 3개

Colors 1개

Menu 3개

ECT



KaKao 2개

Language 1개

NetworkTask 5개

Share 2개

SQLite 2개

Util 6개

GoogleMap 1개

총합 151개

개발환경


Programming Language



DB



SERVER



IDE



협업툴



로그인API



이용

kakao developers

날씨 API



카카오결제 API



아이콘/이미지/포맷



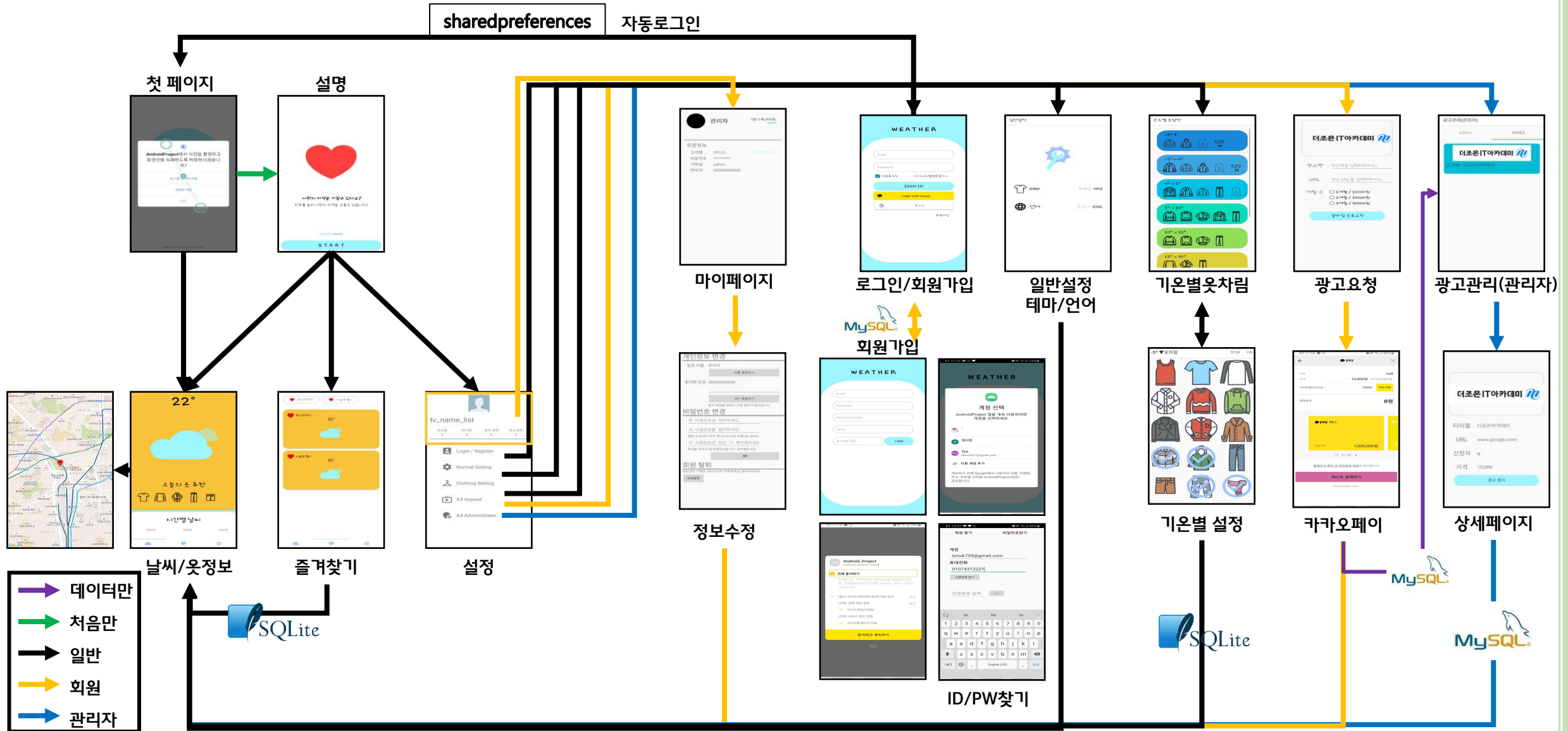
Library



MapAPI

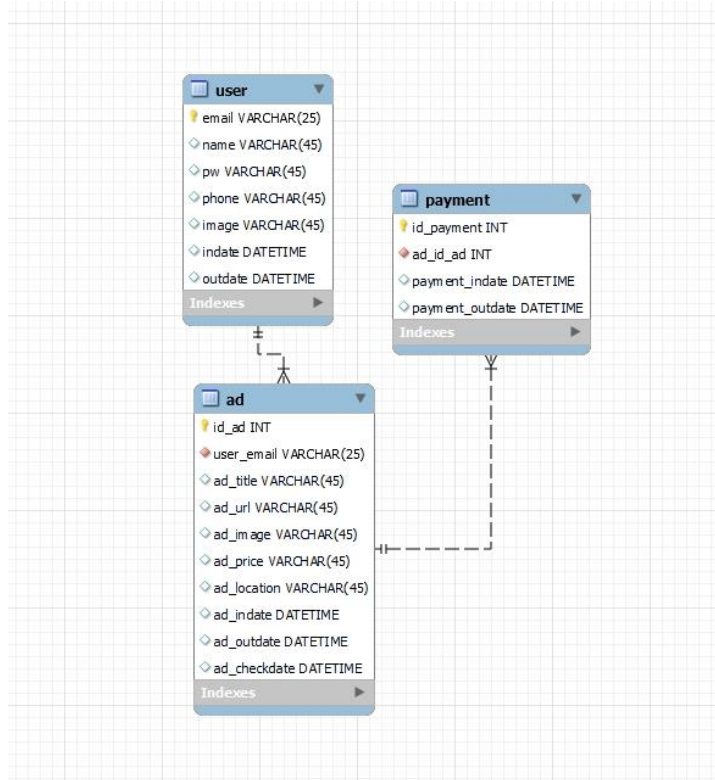


시스템 흐름도



DB

EER



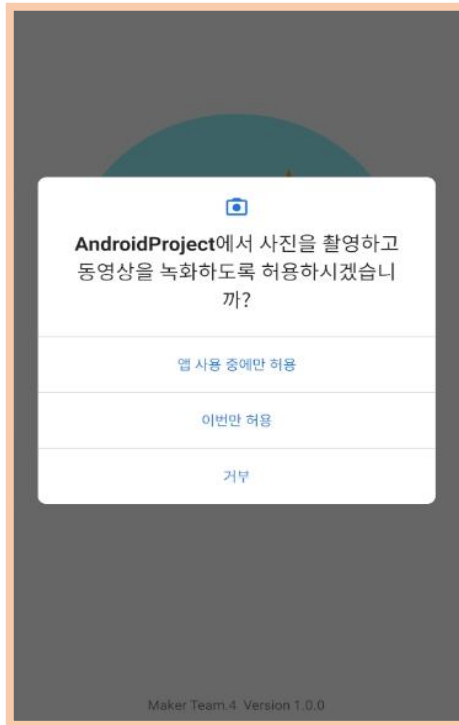
SQLite

	id	location	latitude	longitude	heart
...	필터	필터	필터	필터	
1	1	서울특별시	37.566535	126.97796919999999	Y
2	2	경기도	37.321877799999996	126.83088479999999	Y
3	3	강원도	37.751853	128.87605740000004	N
4	4	제주특별자치도	33.4996213	126.5311884	Y

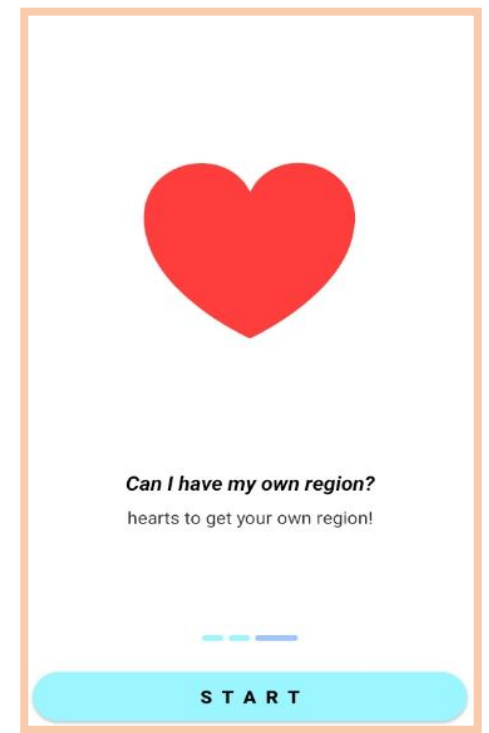
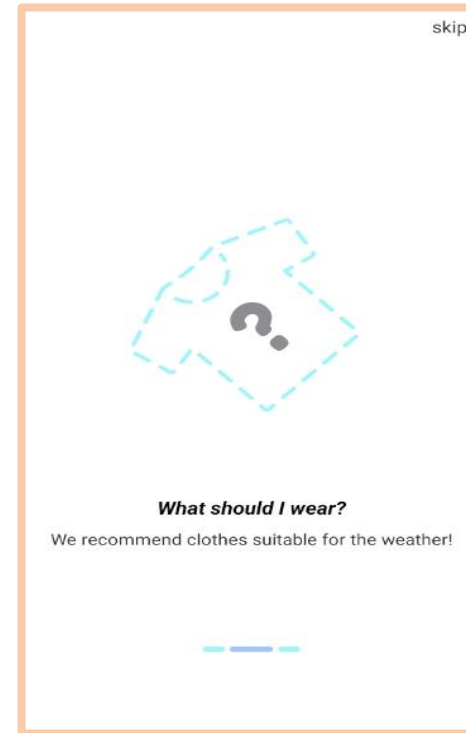
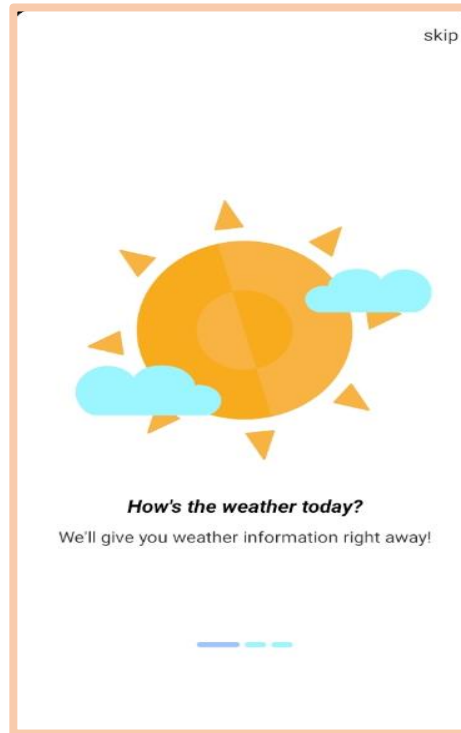
	Temperature	item1	item2	item3	item4	item5
	필터	필터	필터	필터	필터	필터
1	-5° ▼	10.png	11.png	14.png	15.png	NULL
2	-5° ~ 0°	9.png	10.png	11.png	14.png	15.png
3	0° ~ 5°	7.png	9.png	10.png	12.png	14.png
4	5° ~ 10°	5.png	6.png	8.png	7.png	12.png
5	10° ~ 15°	5.png	6.png	8.png	12.png	NULL
6	15° ~ 20°	3.png	4.png	12.png	NULL	NULL
7	20° ~ 25°	2.png	3.png	4.png	12.png	13.png
8	25° ~ 30°	2.png	12.png	13.png	NULL	NULL
9	30° ▲	1.png	2.png	13.png	NULL	NULL

주요기능

퍼미션 / 인트로

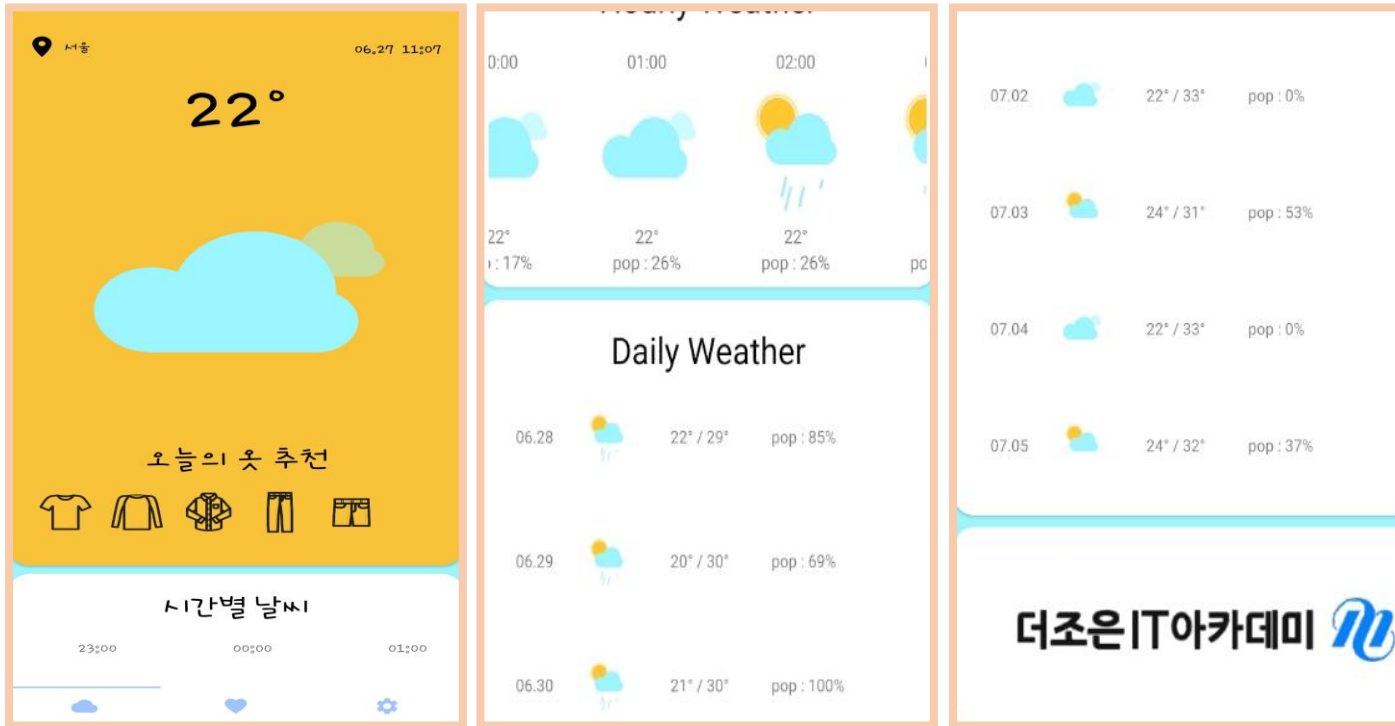


ViewPager2 를 활용한 설명 및 SharedPreferences를 활용하여 첫 시작시에만 적용



주요기능

TabBar 와 Fragment 사용 RecyclerView, CardView 활용



날씨에 따라 배경색, 이미지 변경

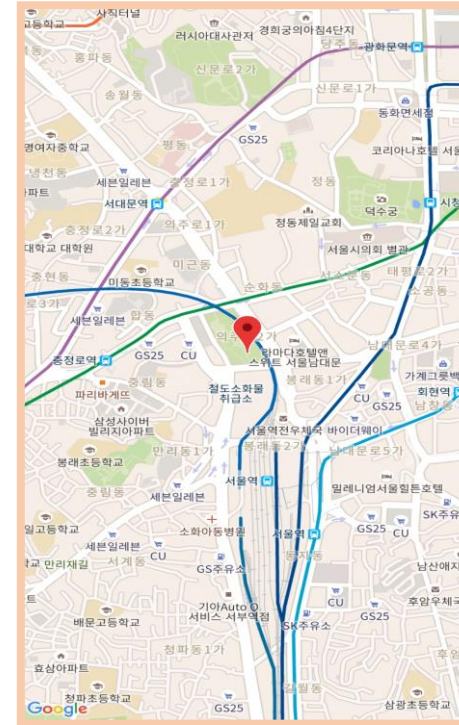


주요기능

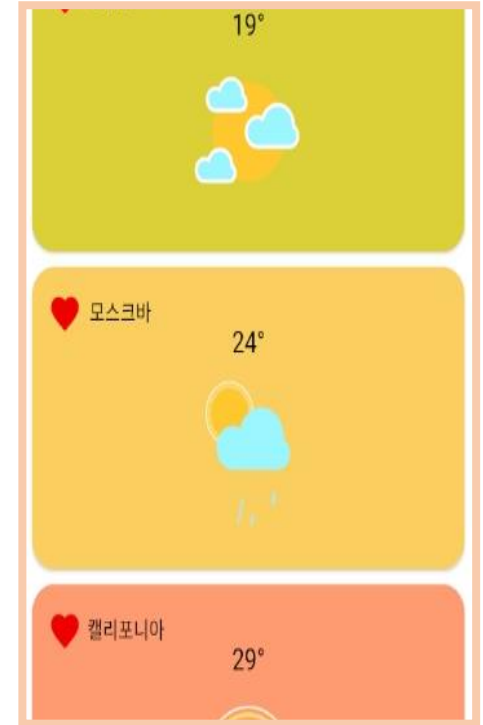
테마설정 및 언어설정



GoogleMap API활용



SQLite사용 즐겨찾기

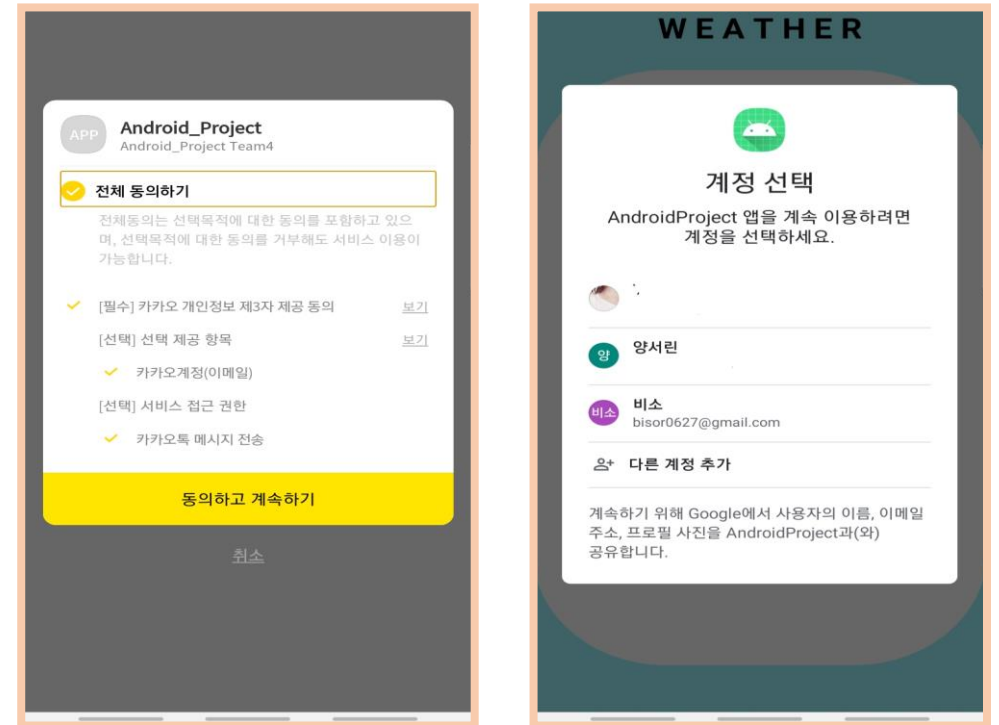


주요기능

SQLite, RecyclerView, GridView를 활용한 온도별 옷선택



카카오, Google로그인



주요기능

핸드폰인증을 통한 회원 가입 및 비밀번호 찾기 JSP,mySQL를 활용하여 DB에 저장

Email

Password

Password Check

name

휴대전화 번호

CODE

계정

tonuk759@gmail.com

휴대전화

01074312221

인증번호 받기

인증번호 입력

확인

or for to

1 2 3 4 5 6 7 8 9 0

q w e r t y u i o p

a s d f g h j k l

↑ z x c v b n m

!#1 , English (US) . 완료

SharedPreferences 를 활용한 자동로그인

Email

Password

☒ 자동로그인

아이디/비밀번호찾기 >

SIGN IN

Login with Kakao

로그인

회원가입

사진 업로드

더조은IT아카데미

광고명

광고명을 입력해주세요.

URL

광고 URL를 입력해주세요.

개월 수

☐ 1개월 / 10000원

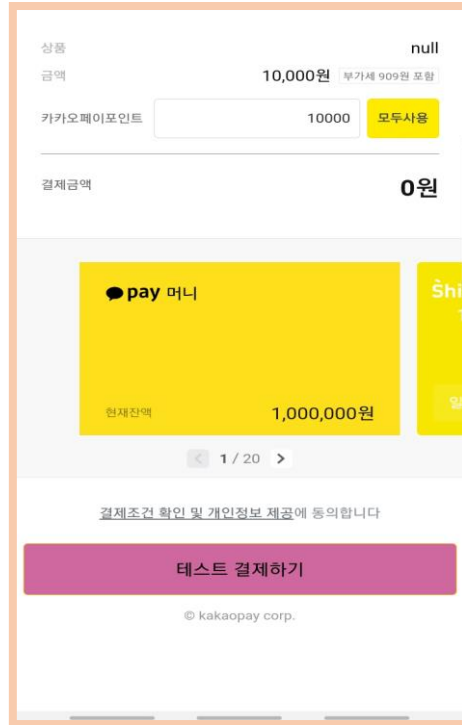
☐ 2개월 / 20000원

☐ 3개월 / 30000원

결제 및 등록요청

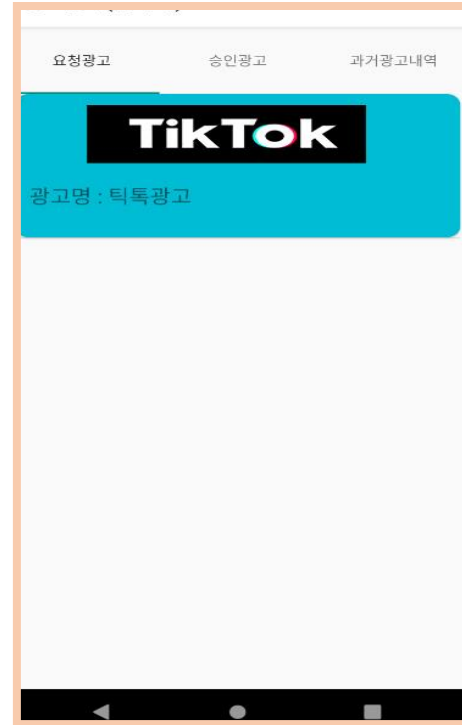
주요기능

카카오페이 API활용 결제



Mockup of a Kakao Pay payment screen. The screen displays a payment amount of 10,000원 (Korean Won) and a balance of 1,000,000원. It includes a '결제금액' (Payment Amount) section showing 0원 (0 Won) and a '결제조건 확인 및 개인정보 제공에 동의합니다' (I agree to the payment conditions and provide personal information) checkbox. A pink button labeled '테스트 결제하기' (Test Payment) is visible at the bottom.

JSP,mysql를 활용하여 광고 DB저장 및 관리자 로그인시 승인,거절



Mockup of a TikTok ad approval screen. The screen shows a blue header with the TikTok logo and the text '광고명 : 틱톡광고' (Ad Name: TikTok Ad). Below the header, there is a large white area for the ad content. The screen is framed by an orange border.



Mockup of a TikTok ad details screen. The screen displays the TikTok logo at the top. Below the logo, there is a form with the following fields: '타이틀' (Title) with the value '틱톡광고' (TikTok Ad), 'URL' with the value 'www.tictock.com', '신청자' (Applicant) with the value 'project3@naver.com', and '가격' (Price) with the value '30000원' (30,000 Won). At the bottom, there are two buttons: '광고 승인' (Approve Ad) and '광고 거절' (Reject Ad).