

Submission Worksheet

CLICK TO GRADE

<https://learn.ethereallab.app/assignment/IT114-005-F2024/it114-module-2-java-refresh-readings/grade/ovp>

Course: IT114-005-F2024

Assignment: [IT114] Module 2 Java Refresh Readings

Student: Om P. (ovp)

Submissions:

Submission Selection

1 Submission [submitted] 9/30/2024 11:58:35 PM

Instructions

^ COLLAPSE ^

1. Visit w3schools and go to the Java Tutorial section: <https://my-learning.w3schools.com/tutorial/java>
2. Complete the following readings
 1. Introduction Lessons 1.1 - 1.5
 2. Output Lessons 2.1 - 2.2
 3. Variables Lessons 3.1 - 3.4
 4. Data Types Lessons 4.1 - 4.7
 5. Operators and Math 6.1 - 6.2
 6. Conditionals Lessons 7.1 - 7.3
 7. Loops Lessons 8.1 - 8.4
 8. Arrays 9.1 - 9.3

Guide:

1. Make sure you're in the main branch locally (`git checkout main`) and `git pull origin main` any pending changes
2. Make a new branch per the recommended branch name below (`git checkout -b ...`)
3. Fill in the items in the worksheet below (save as often as necessary)
4. Once finished, export the worksheet
5. Add the output file to any location of your choice in your repository folder (i.e., a Module2 folder)
6. Check that git sees it via `git status`
7. If everything is good, continue to submit
 1. Track the file(s) via `git add (name_of_file)`
 2. Commit the changes via `git commit -m "some summary message"` (don't forget the commit message)

3. Push the changes to GitHub via `git push origin (the_branch_name)` (don't forget to refer to the proper branch)
4. Create a pull request from the homework related branch to main (i.e., `main <- "homework branch"`)
5. Open and complete the merge of the pull request (it should turn purple)
6. Locally checkout main and pull the latest changes (to prepare for future work)
7. Take the same output file and upload it to Canvas

Branch name: M2-Java-Readings

Group

100%

Group: Learn Java Tutorial (Part 1)

Tasks: 1

Points: 8

^ COLLAPSE ^

Task

100%

Group: Learn Java Tutorial (Part 1)

Task #1: Read the following sections

Weight: ~100%

Points: ~8.00

^ COLLAPSE ^

Columns: 1

Sub-Task

100%

Group: Learn Java Tutorial (Part 1)

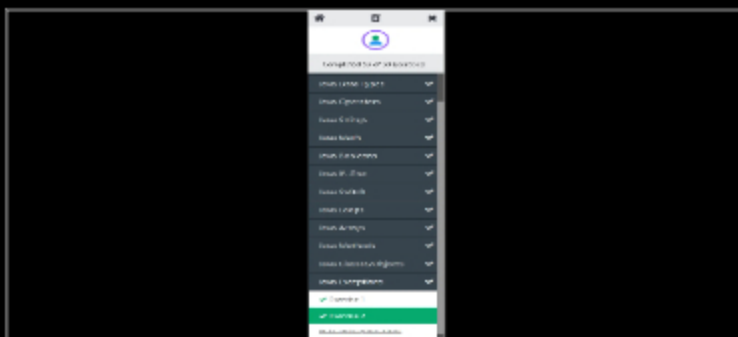
Task #1: Read the following sections

Sub Task #1: Introduction Lessons 1.1 - 1.5

Task Screenshots

Gallery Style: 2 Columns

4 2 1



done

✓

Caption Hint: *Describe/highlight what's being shown*

Sub-Task

Group: Learn Java Tutorial (Part 1)

Task #1: Read the following sections

Sub Task #2: Output Lessons 2.1 - 2.2

100%

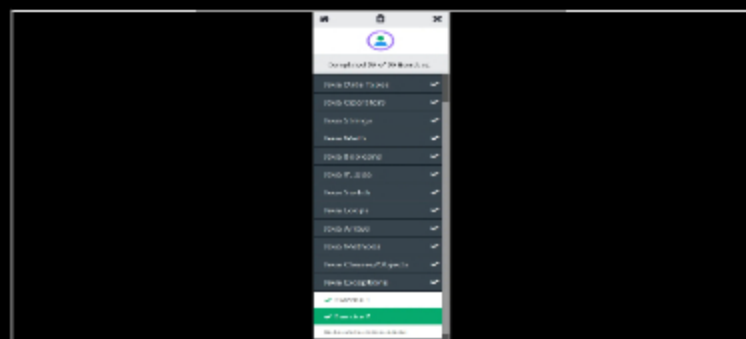
Task Screenshots

Gallery Style: 2 Columns

4

2

1



done

Caption(s) (required) ✓

Caption Hint: *Describe/highlight what's being shown*

Sub-Task

Group: Learn Java Tutorial (Part 1)

Task #1: Read the following sections

Sub Task #3: Variables Lessons 3.1 - 3.4

100%

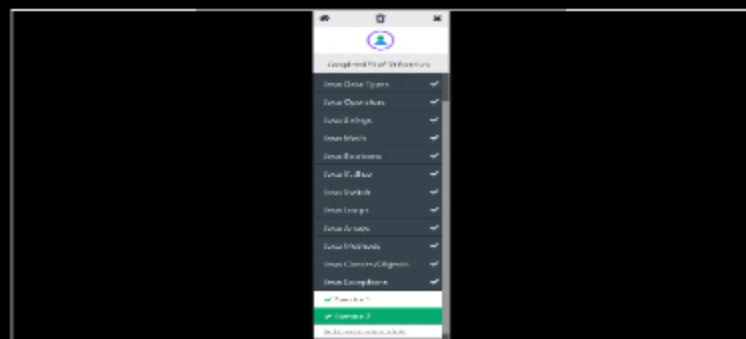
Task Screenshots

Gallery Style: 2 Columns

4

2

1



done

Caption(s) (required) ✓

Caption Hint: *Describe/highlight what's being shown*

Sub-Task

Group: Learn Java Tutorial (Part 1)

Task #1: Read the following sections

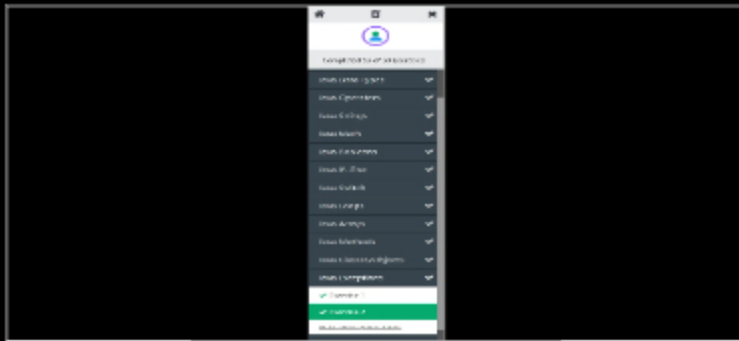
Sub Task #4: Data Types Lessons 4.1 - 4.7

100%

Task Screenshots

Gallery Style: 2 Columns

4 2 1



done

Caption(s) (required) ✓

Caption Hint: *Describe/highlight what's being shown*

Sub-Task

100%

Group: Learn Java Tutorial (Part 1)

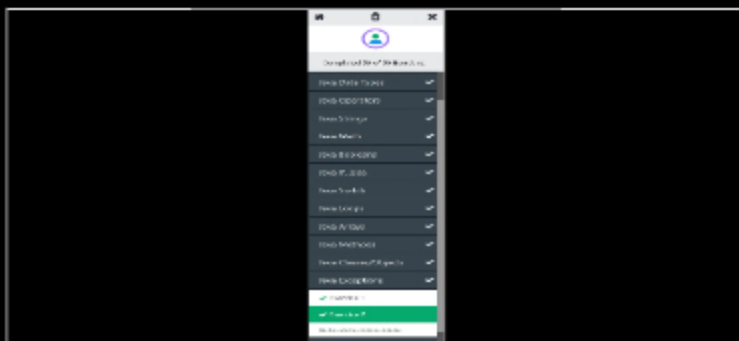
Task #1: Read the following sections

Sub Task #5: Operators and Math 6.1 - 6.2

Task Screenshots

Gallery Style: 2 Columns

4 2 1



done

Caption(s) (required) ✓

Caption Hint: *Describe/highlight what's being shown*

Sub-Task

100%

Group: Learn Java Tutorial (Part 1)

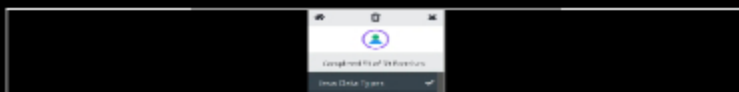
Task #1: Read the following sections

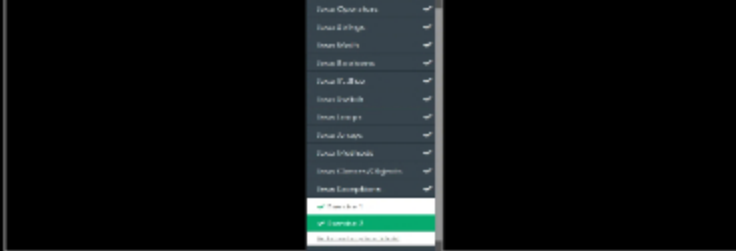
Sub Task #6: Conditionals Lessons 7.1 - 7.3

Task Screenshots

Gallery Style: 2 Columns

4 2 1





done

Caption(s) (required) ✓

Caption Hint: *Describe/highlight what's being shown*

Sub-Task

Group: Learn Java Tutorial (Part 1)

Task #1: Read the following sections

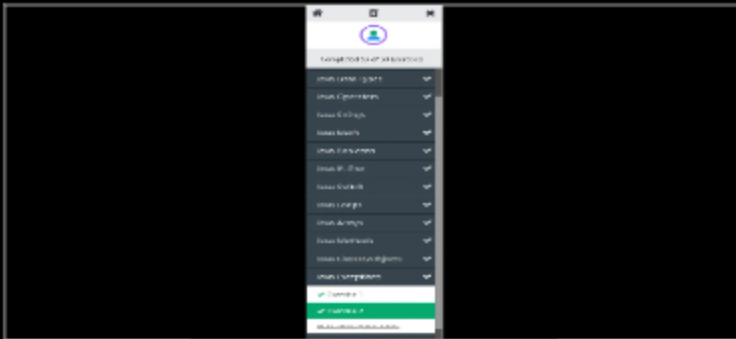
Sub Task #7: Loops Lessons 8.1 - 8.4



Task Screenshots

Gallery Style: 2 Columns

4 2 1



done

Caption(s) (required) ✓

Caption Hint: *Describe/highlight what's being shown*

Sub-Task

Group: Learn Java Tutorial (Part 1)

Task #1: Read the following sections

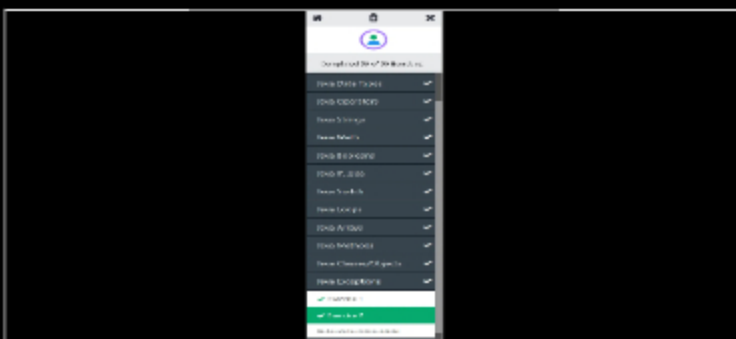
Sub Task #8: Arrays 9.1 - 9.3



Task Screenshots

Gallery Style: 2 Columns

4 2 1



done

Caption(s) (required) ✓

Caption Hint: *Describe/highlight what's being shown*

End of Task 1

End of Group: Learn Java Tutorial (Part 1)

Task Status: 1/1

Group



Group: Reflection

Tasks: 1

Points: 2

^ COLLAPSE ^

Task



Group: Reflection

Task #1: Reflect on the following topics

Weight: ~100%

Points: ~2.00

^ COLLAPSE ^

Columns: 1

Sub-Task



Group: Reflection

Task #1: Reflect on the following topics

Sub Task #1: What concepts/topics were totally new to you?

≡ Task Response Prompt

Mention specific concepts/topics

Response:

Nothing, it was all a refresher on CS113.

Sub-Task



Group: Reflection

Task #1: Reflect on the following topics

Sub Task #2: What concepts/topics were you already familiar with?

≡ Task Response Prompt

Mention specific concepts/topics

Response:

Basically all of them.

Sub-Task



Group: Reflection

Task #1: Reflect on the following topics

100%

Sub Task #3: What topics do you still not feel confident about? If confident, explain why.

≡ Task Response Prompt

At least a few reasonable sentences.

Response:

Polymorphism is still a little hard for me to understand, I dont know what it is.

End of Task 1

End of Group: Reflection

Task Status: 1/1

End of Assignment