

# Pharmaceutical Sales & Stock Dashboard



Total Sales

\$958.4...

Total Profit

\$559K

Total Cost

\$399K

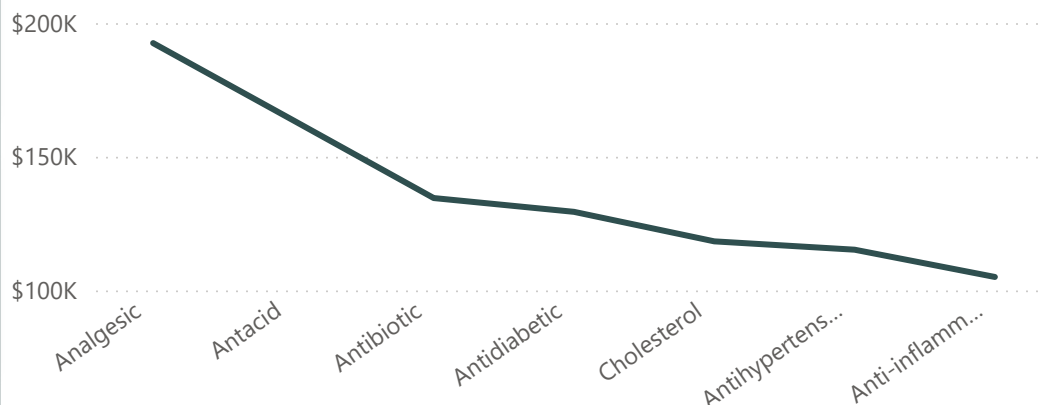
Drug Sold

2825

No of patient

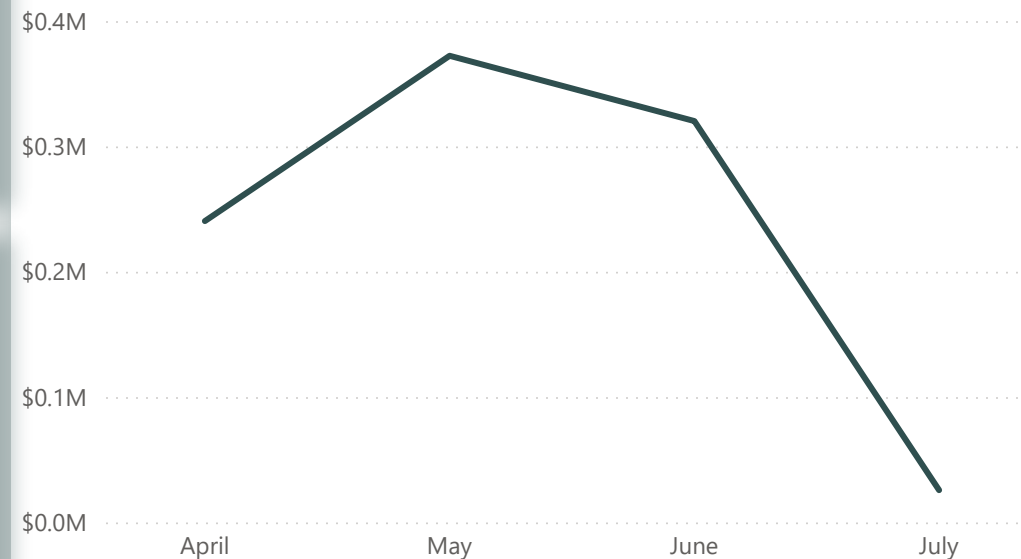
100

Total Sales by Drug\_Category

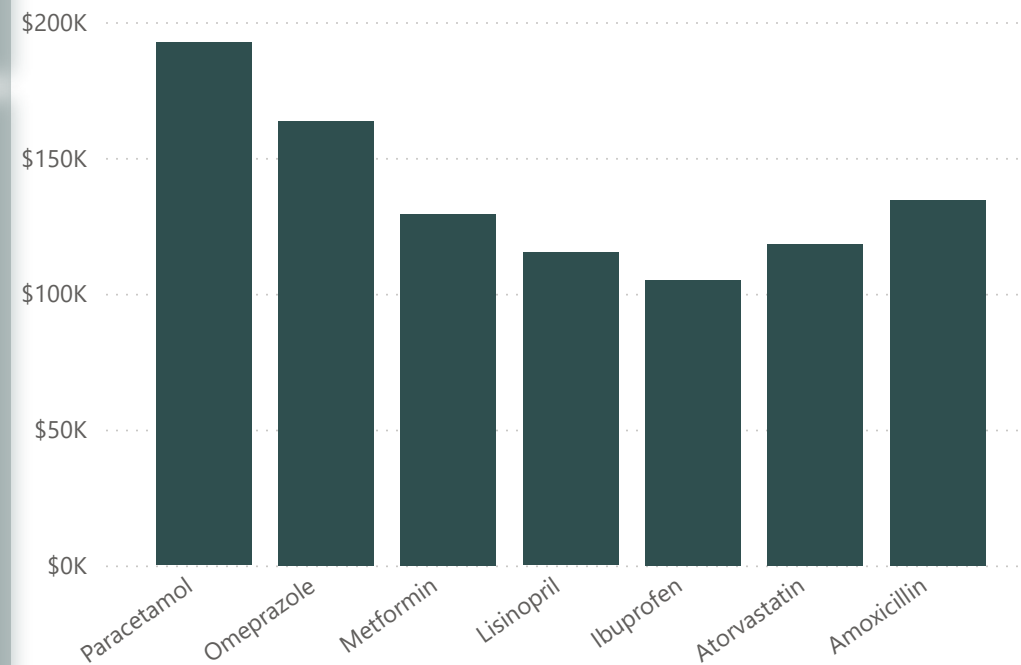


Drug_Name	Sum of Quantity_Dispensed	Patient_ID	Total_Cost	Sum of Total_Profit
Amoxicillin	45	P012	\$9,000	\$12,600
Atorvastatin	37	P004	\$7,400	\$10,360
Atorvastatin	23	P017	\$5,750	\$8,050
Lisinopril	19	P020	\$3,800	\$5,320
Lisinopril	33	P023	\$8,250	\$11,550
Lisinopril	30	P024	\$3,000	\$4,200
Metformin	31	P027	\$6,200	\$8,680
Metformin	13	P029	\$1,300	\$1,820
Omeprazole	11	P014	\$1,100	\$1,540
Omeprazole	9	P030	\$1,800	\$2,520
Paracetamol	12	P014	\$1,800	\$2,520
Paracetamol	11	P010	\$1,100	\$1,540
Total	356			\$85,610

Total Sales By Month



Total sales By Drug\_Name





Total Quantity Sold

2825

Total Quantity IN\_STORE

5343

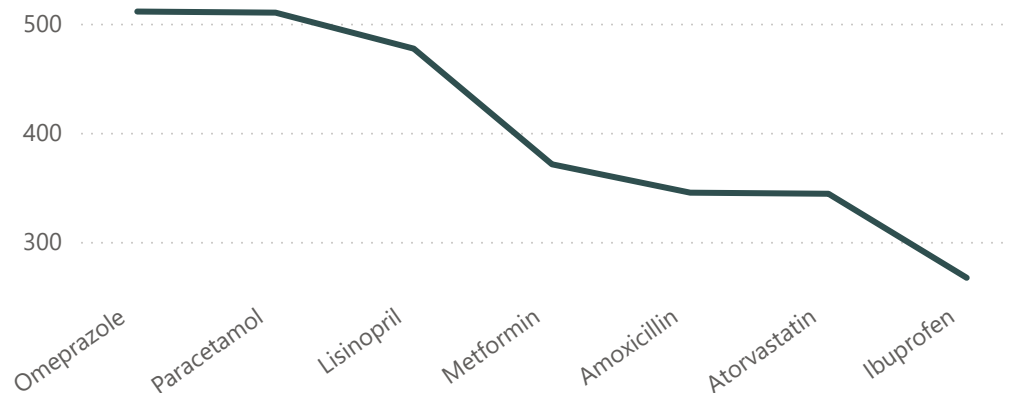
Patient Count

30

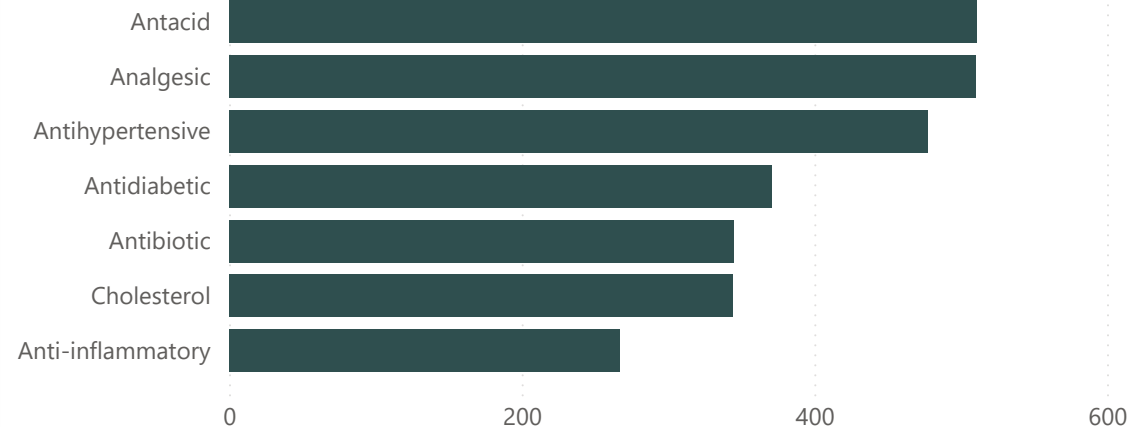
No Of Drug Category

7

### MOST DISPENSED DRUG



### MOST DISPENSED CATEGORY



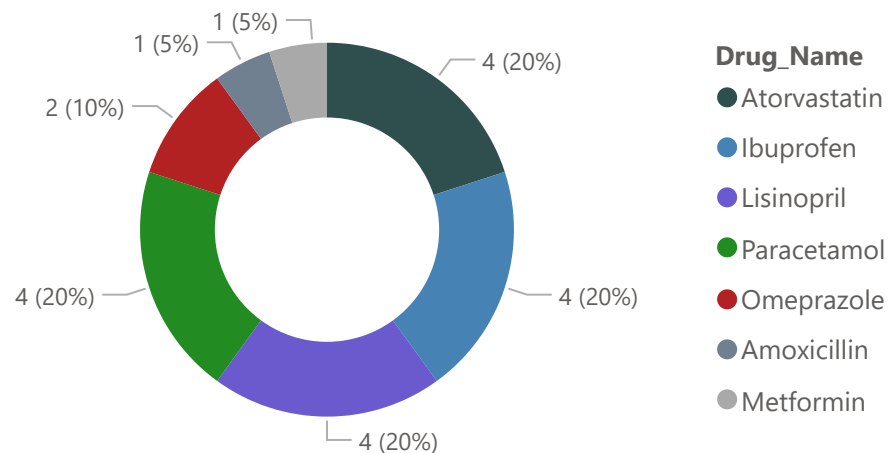
Month

- ☐ April
- ☐ May
- ☐ June
- ☐ July

Expiring

- ☐ No
- ☐ Yes

### LOW STOCK COUNT



Drug_Name	Drug_Category	Sum of Quantity_Dispensed	Sum of Quantity_Remaining	Expiring
Amoxicillin	Antibiotic	300	609	No
Amoxicillin	Antibiotic	45	42	Yes
Atorvastatin	Cholesterol	284	631	No
Atorvastatin	Cholesterol	60	81	Yes
Ibuprofen	Anti-inflammatory	267	447	No
Lisinopril	Antihypertensive	395	951	No
Lisinopril	Antihypertensive	82	145	Yes
Metformin	Antidiabetic	327	631	No
Metformin	Antidiabetic	44	102	Yes
Omeprazole	Antacid	491	795	No
Total		2825	5343	

Drug\_Na...

- ☐ Amoxicillin
- ☐ Atorvastat...
- ☐ Ibuprofen
- ☐ Lisinopril
- ☐ Metformin
- ☐ Omepraz...
- ☐ Paraceta...