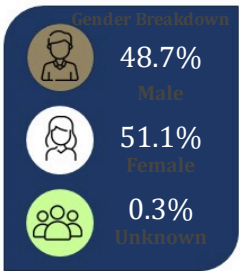
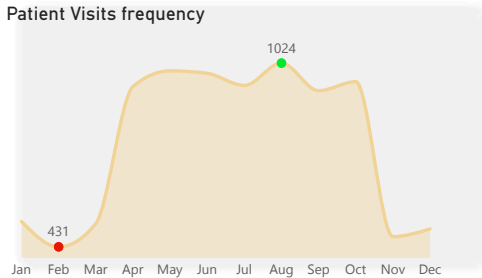
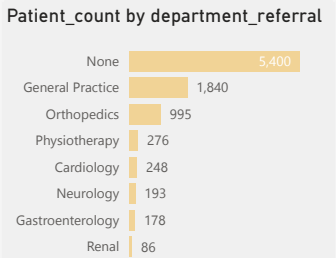
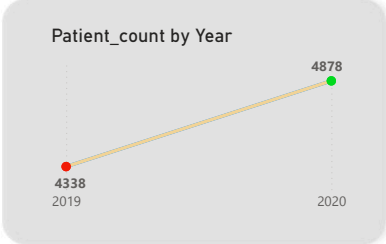
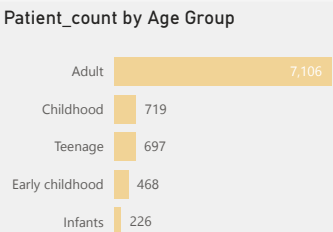
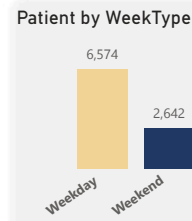

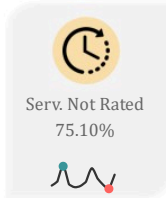

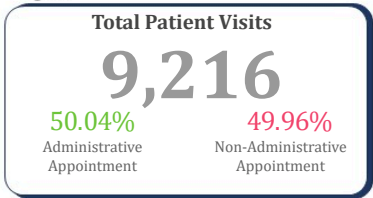


🔗 Patients Emergency Room Visit Report

Select Moment (Time) AM PM



The darkest orange shade indicates that it has the LOWEST wait time for the Age-Group

	0-10	11-20	21-30	31-40	41-50	51-60	61-70	70+
White	5.35	5.28	5.51	5.72	5.77	5.10	5.60	5.01
Two or More Races	5.89	5.61	5.83	5.17	4.85	5.48	5.60	4.54
Pacific Islander	5.55	5.68	6.17	5.96	6.80	5.83	5.57	5.11
Native American/Alaska Native	6.28	5.50	6.17	4.61	5.86	5.83	4.92	5.08
Declined to Identify	5.22	5.18	6.22	4.87	5.85	5.44	5.68	5.07
Asian	5.71	5.78	5.47	5.15	4.83	6.44	5.64	5.29
African American	5.49	5.05	5.72	5.65	6.16	5.50	5.31	4.96