

Credit Card Transaction Report

Q4

Q3

Q2

Q1

week_start_date

All

Low

Med

High

Gold

Silver

Blue

Platinum

F

M

Revenue

57M

Total Intrest

8.0M

Amount

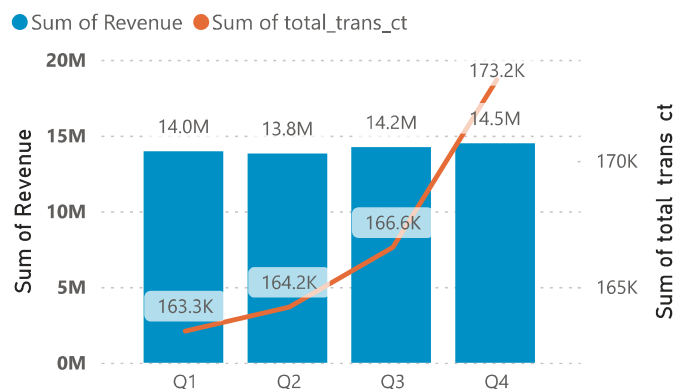
45.5M

Count

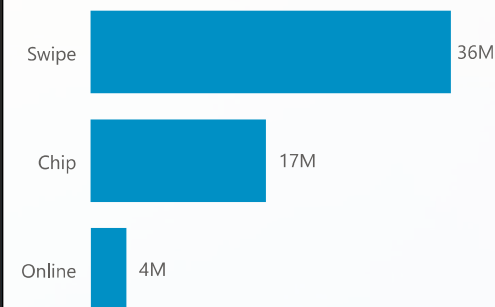
667.2K

card_category	Sum of Revenue	Sum of total_trans_amt	Sum of interest_earned
Blue	47188612	37840749	6,614,172.62
Gold	2533682	2091362	384,755.16
Platinum	1135608	953314	161,629.05
Silver	5659109	4647596	821,922.98
Total	56517011	45533021	7,982,479.81

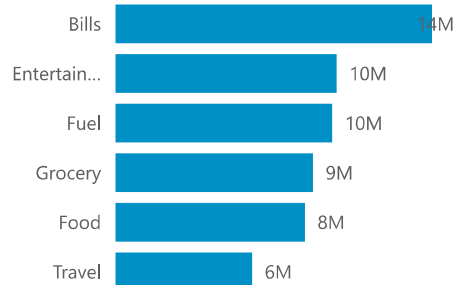
Qtr Revenue and total trans count



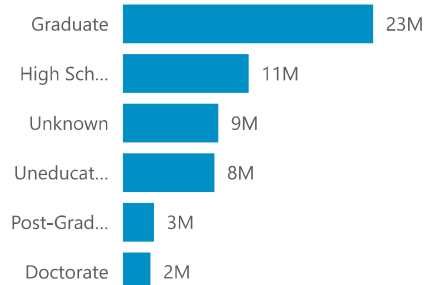
Revenue by Use Chip



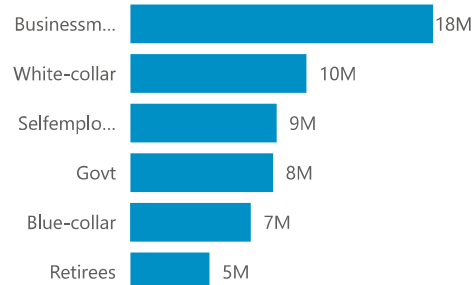
Revenue by Expenditure type



Revenue by Education



Revenue by Customer Job



Customer Acq cost

