



## Hr Attrition Dashboard

How Employees left our Organization

Department

HR

R&D

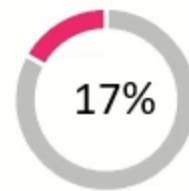
Sales

**Average**  
Age of Employees  
37 Years

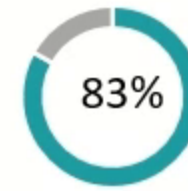


Total Employees

2925



Total Employees  
Attrition Rate  
492



Total Active  
Employees  
2433



F



M

Total Employees by  
High Performance

413  
Employees



Total Employees by  
Low performance

79  
Employees



Total Attribution  
by work distance

Very far	102
Near by	296
Far	94

Total Attrition  
by Employees Job Role

Healthcare Representative	19
Human Resources	24
Laboratory Technician	130
Manager	11
Manufacturing Director	23
Research Director	5
Research Scientist	99
Sales Executive	113
Sales Representative	68

Total Average Job Role Attrition

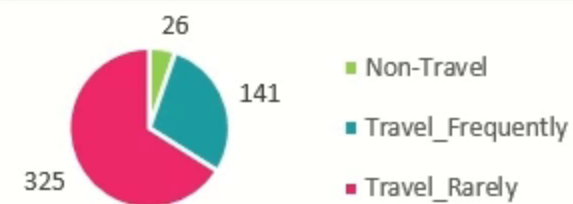
55



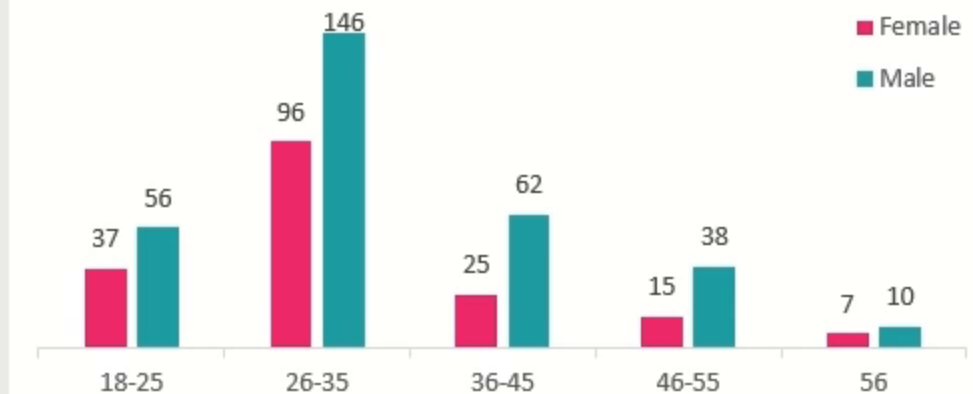
Total Attrition  
by Employees Education

Bachelor's Degree	200
Master's Degree	120
Associates Degree	90
High School	60
Doctoral Degree	10

Total Attrition  
by Business travels



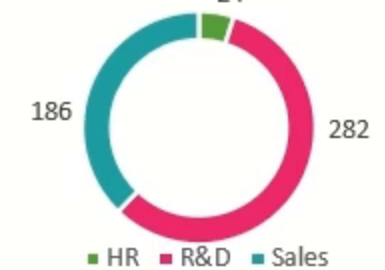
Total Attrition By Employees Age



Total Attrition by  
Gender

Male	63%
Female	37%

Total Attrition by Dept





## Hr Attrition Dashboard

How Employees left our Organization

Department

HR

R&D

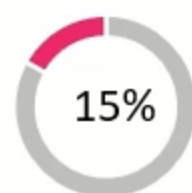
Sales

**Average**  
Age of Employees  
37 Years



Total Employees

1906



Total Employees  
Attrition Rate  
15%  
282



Total Active  
Employees  
1624



F



M

Total Employees by  
High Performance

227  
Employees



Total Employees by  
Low performance

55  
Employees



Total Attribution  
by work distance

☐ Very far 54  
☐ Near by 176  
☐ Far 52

Total Attrition  
by Employees Job Role

Healthcare Representative	19
Laboratory Technician	130
Manager	6
Manufacturing Director	23
Research Director	5
Research Scientist	99

Total Average Job Role Attrition

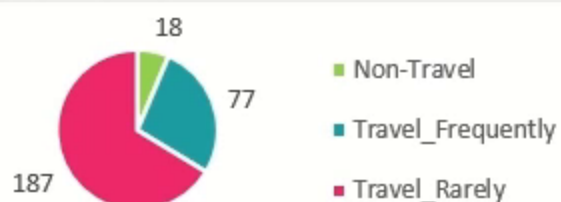
47



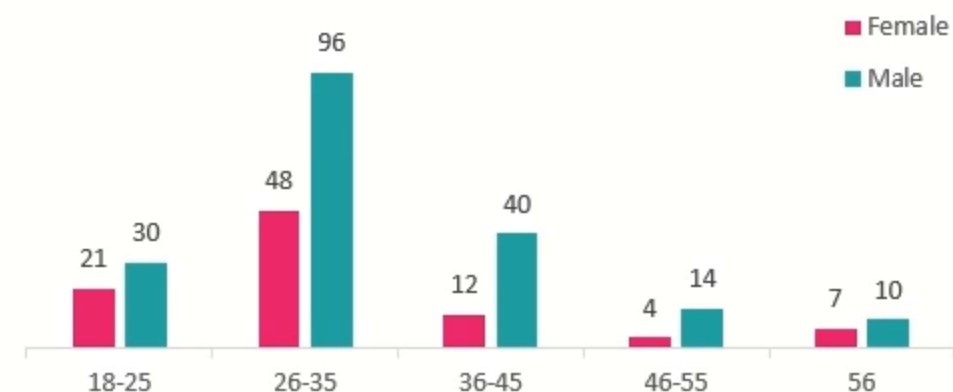
Total Attrition  
by Employees Education

Bachelor's Degree	120
Master's Degree	60
Associates Degree	50
High School	40
Doctoral Degree	10

Total Attrition  
by Business travels



Total Attrition By Employees Age



Total Attrition by  
Gender

Male	67%
Female	33%

Total Attrition by Dept

