



Overall



Vehicle Type



Revenue



Cancellation




Ratings

Date

01-07-2024



30-07-2024



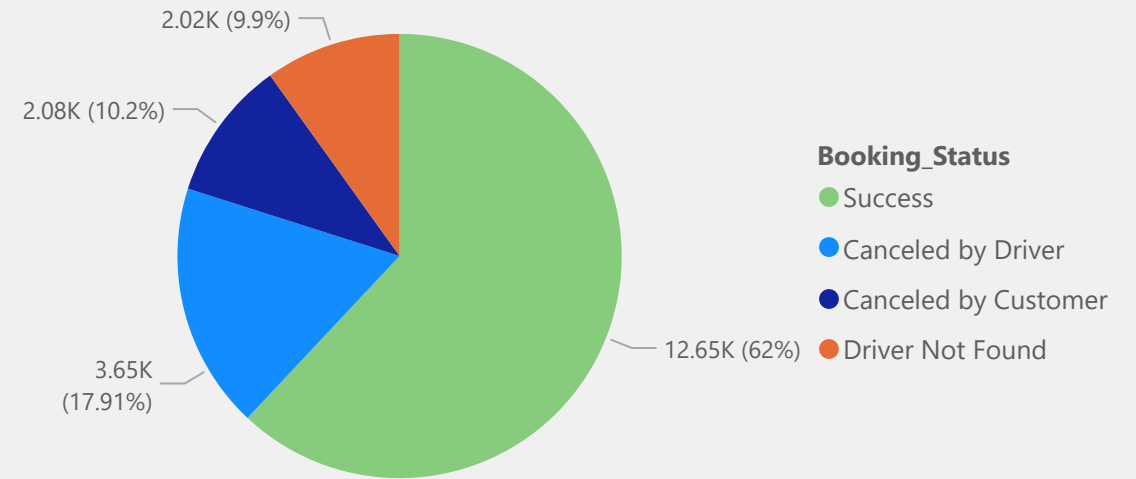
Total Bookings

20.41K

Total Booking Value

7M

Booking Status Breakdown



Ride Volume Over Time





Overall



Vehicle Type



Revenue



Cancellation



Ratings

01-07-2024



30-07-2024



Vehicle Type	Total Booking Value	Success Booking Value	Avg. Distance Travelled	Total Distance Travelled
 Prime Sedan	1.7M	1.1M	24.3	45.0K
 Prime SUV	1.6M	962.2K	25.1	44.7K
 Prime Plus	1.5M	934.9K	24.7	41.5K
 Mini	1.6M	973.6K	25.0	45.1K
 Auto	1.6M	992.8K	10.0	18.1K
 Bike	1.6M	985.1K	25.7	47.6K
 E-Bike	1.6M	994.8K	25.2	47.0K



Overall



Vehicle Type



Revenue

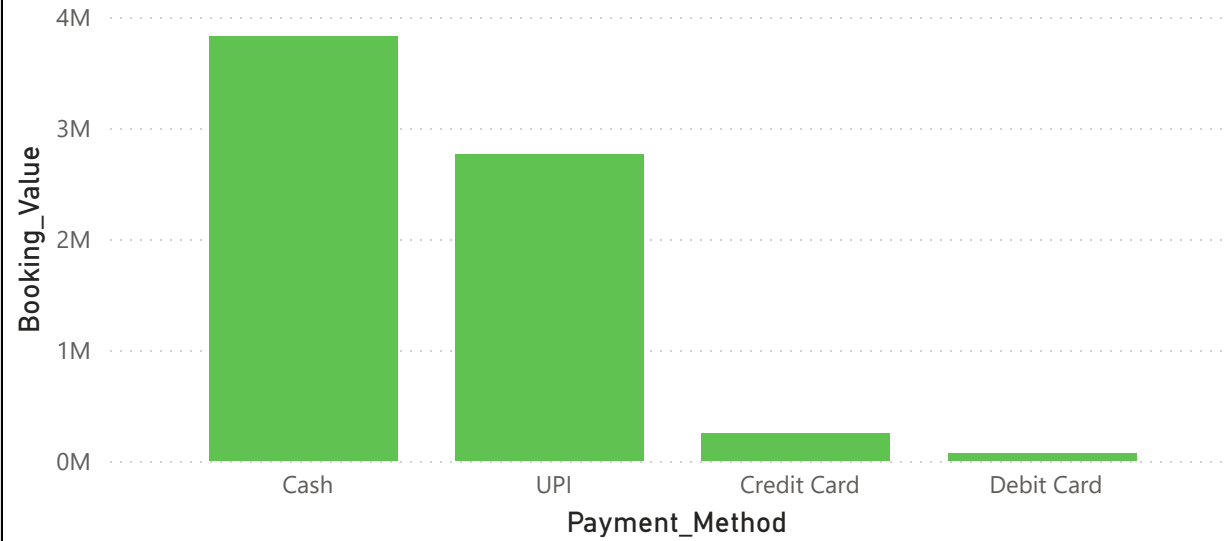


Cancellation



Ratings

Revenue by Payment Method



Date

01-07-2024



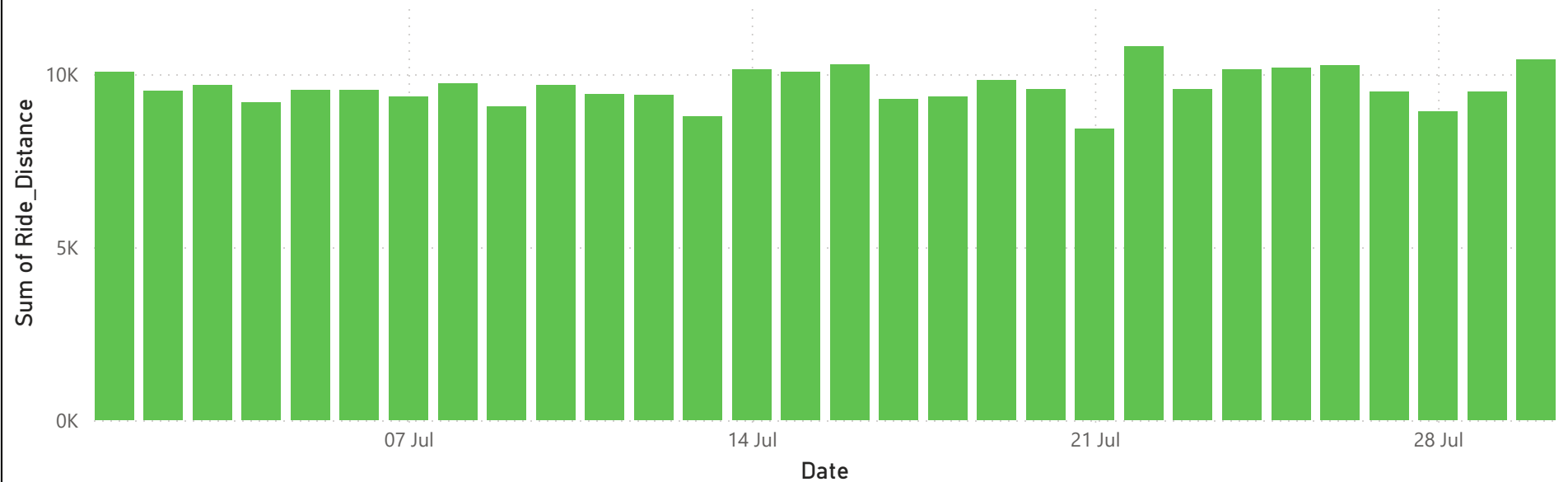
30-07-2024



Top 5 Customers

Booking_ID	Sum of Booking_Value
CNR2811284234	2994
CNR4371152749	2999
CNR6383754055	2997
CNR6913681615	2998
CNR8085516918	2993
Total	14981

Revenue by Payment Method





Overall



Vehicle Type



Revenue



Cancellation



Ratings

Date

01-07-2024



30-07-2024



Total Bookings

20.41K

Succeeded Bookings

12.65K

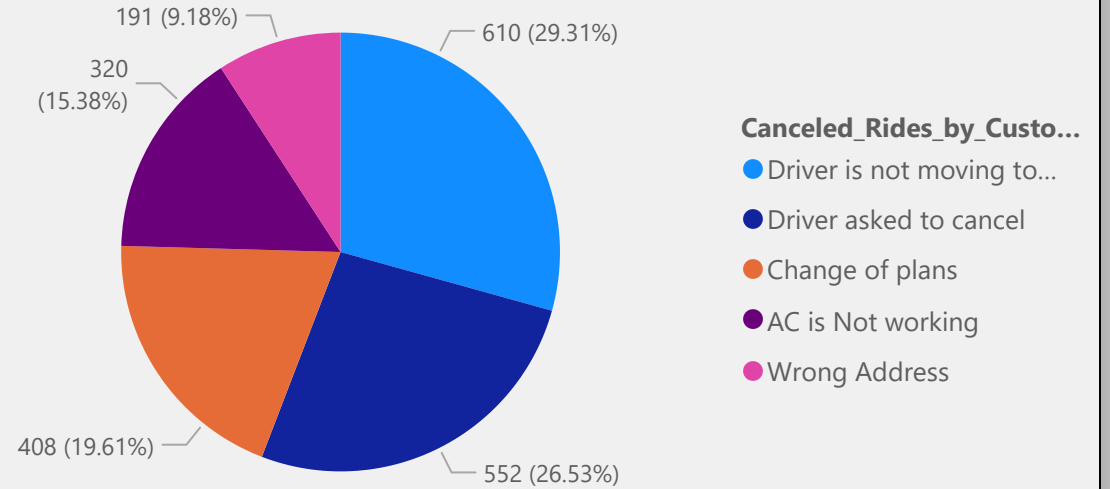
Canceled Bookings

5735

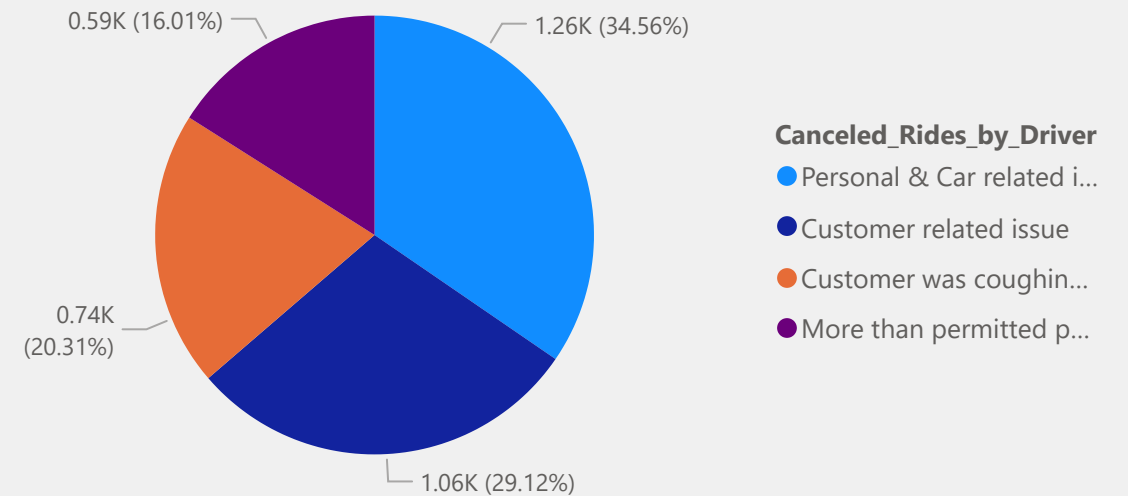
Cancellation Rate

17.91

Canceled Ride by Customer



Canceled Ride by Driver



Overall

Vehicle Type

Revenue

Cancellation

Ratings 3.99

Ratings

Prime Sedan	Prime SUV	Prime Plus	Mini	Auto	Bike	E-Bike

Customer Ratings

Prime Sedan	Prime SUV	Prime Plus	Mini	Auto	Bike	E-Bike

Date

01-07-2024

30-07-2024

4.004.013.993.994.00

3.984.004.024.003.983.98