


YOUR HUNT FOR SPACE ENDS HERE,  
YOUR SPACE REQUIREMENTS ARE OUR PRIORITY.

## CHOOSE A SPACE THAT SUITS YOU



## Navigate Through Spaced Out



## GROUP-G

**Reuben Kurian (44)**

**Shubham Gavhane (29)**

**Padmashree Kulkarni (42)**

**Pushp Mittal (47)**

**Aritro Talukdar (73)**

**Yash Thakkar (74)**

**Aditya Janve (38)**

**Ayushi Patange(58)**

## Table Of Contents:-

<b>Sr No:</b>	<b>Particulars:</b>	<b>Page No:</b>
<b>1</b>	<b>Introduction</b>	<b>3</b>
<b>2</b>	<b>Aim of Spaced Out</b>	<b>3</b>
<b>3</b>	<b>Scope of the website</b>	<b>3</b>
<b>4</b>	<b>Technologies used</b>	<b>4</b>
<b>5</b>	<b>Project Diagrams(Flowchart, ERD,DFD)</b>	<b>4</b>
<b>6</b>	<b>Tables and Structures</b>	<b>7</b>
<b>7</b>	<b>Types of users and their functions</b>	<b>7</b>
<b>8</b>	<b>Software testing results</b>	<b>8</b>
<b>9</b>	<b>User manual</b>	<b>10</b>

## **Introduction: -**

1. Our main idea behind this project is that we wish to provide readily available spaces for different purposes catered to the requirements of people.
2. This would help in providing with small and medium scale enterprises with affordable spaces which are available on hourly basis.
3. We also aim to provide spaces to models and influencers for shooting purposes as well.
4. It ensures convenience and efficiency in an increasingly fast-paced society.

## **Aim of Spaced Out :-**

Our mission is to reimagine the use of space by creating sustainable and inclusive ways of booking a space.

## **Scope of the Website :-**

### **• Functionalities of Spaced Out :-**

1. Easy listing and booking of space.
2. Proper verification of space by the administrator of the website before listing the space on the website.
3. Search for a convenient space from various categories.
4. Get notified if your listed space gets a booking request or if requested booking gets approved.

### **• Limitations :-**

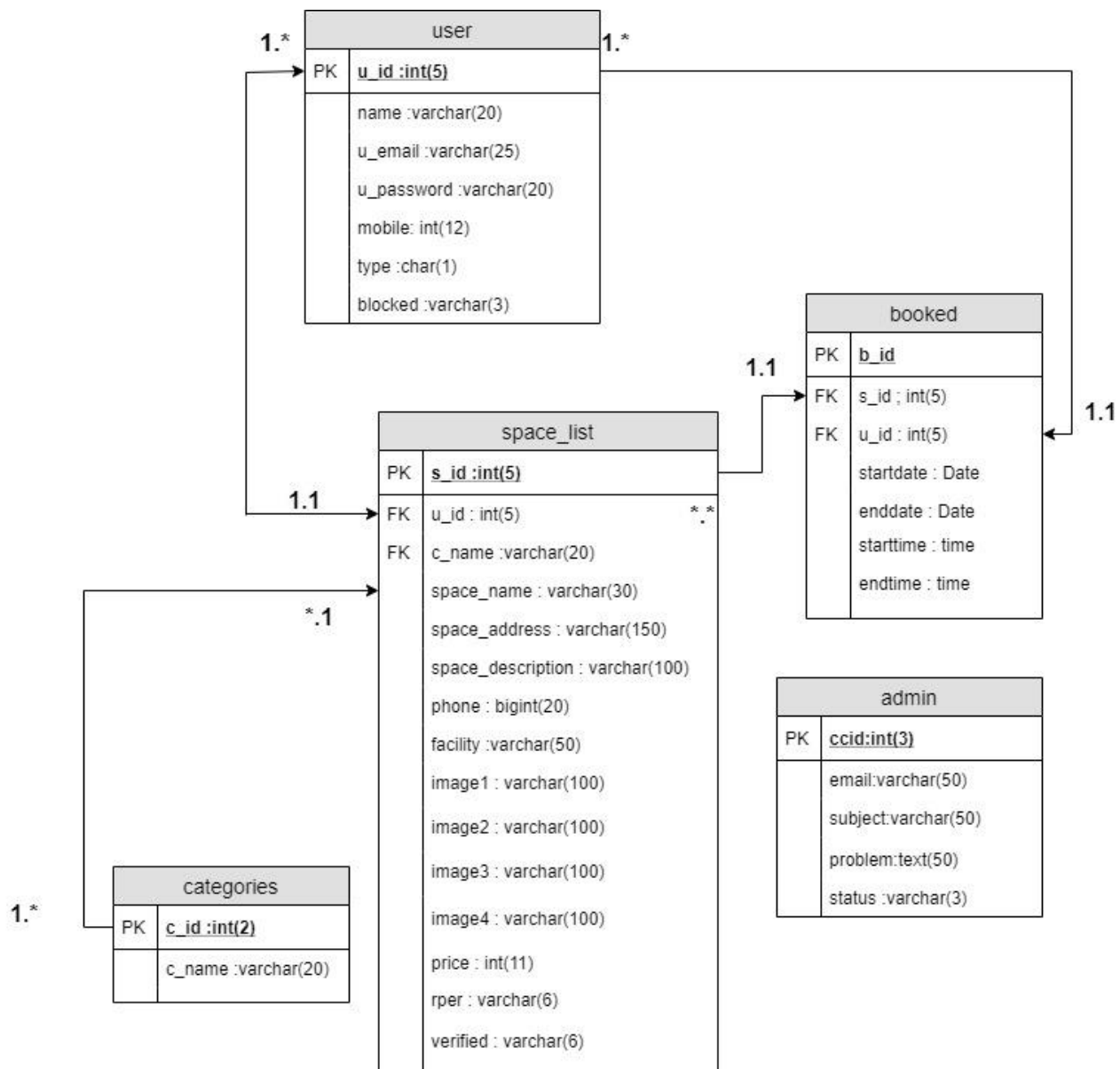
1. Payment gateway not active.
2. No filters option available on the website.
3. Review of spaces.

## Technologies Used:-

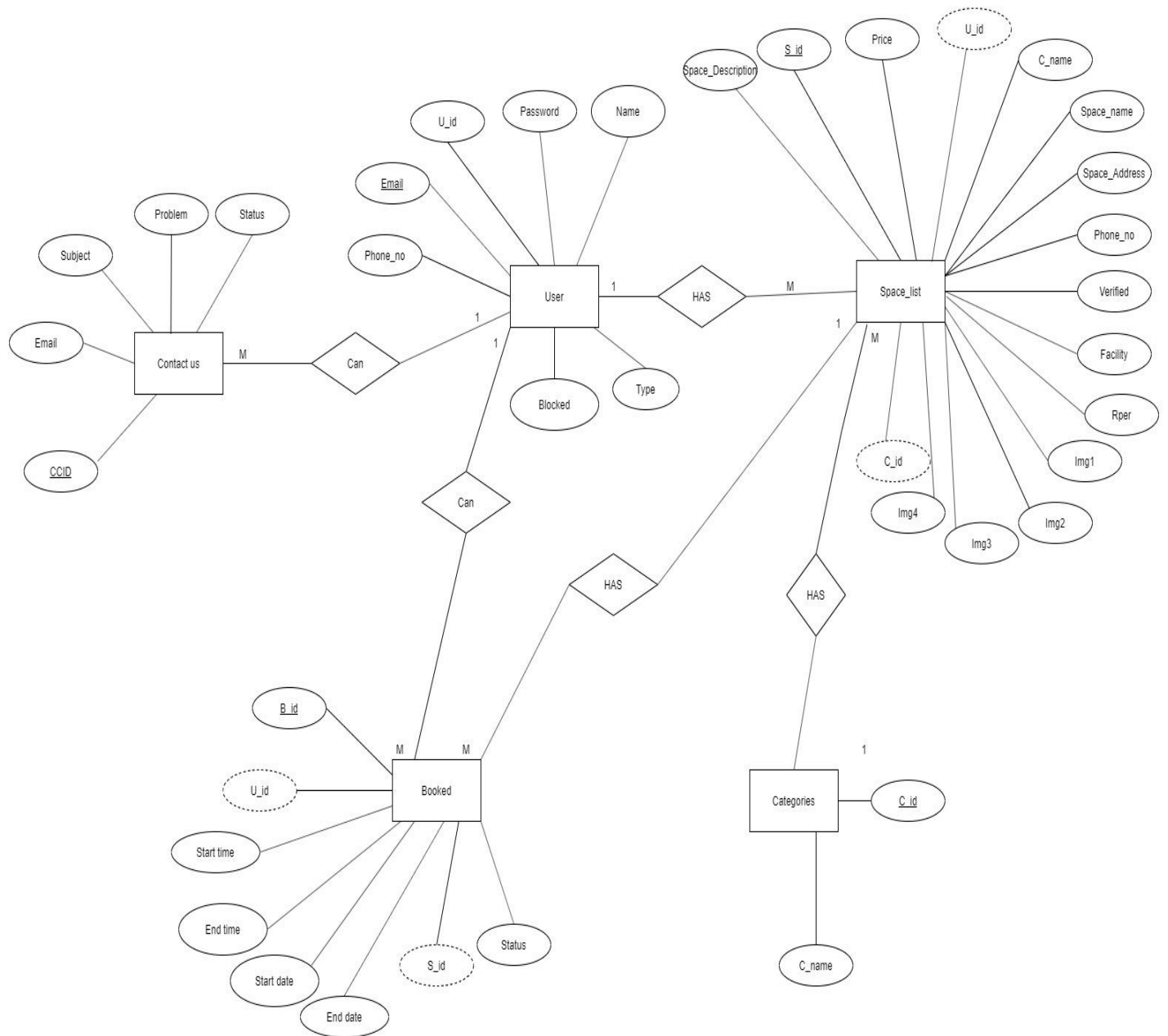
1. WampServer 3.1.7
2. PHP 7.2.14
3. SwiftMailer 6.1.3
4. HTML
5. Draw.IO

## Project Diagrams(Flowchart, ERD,DFD):-

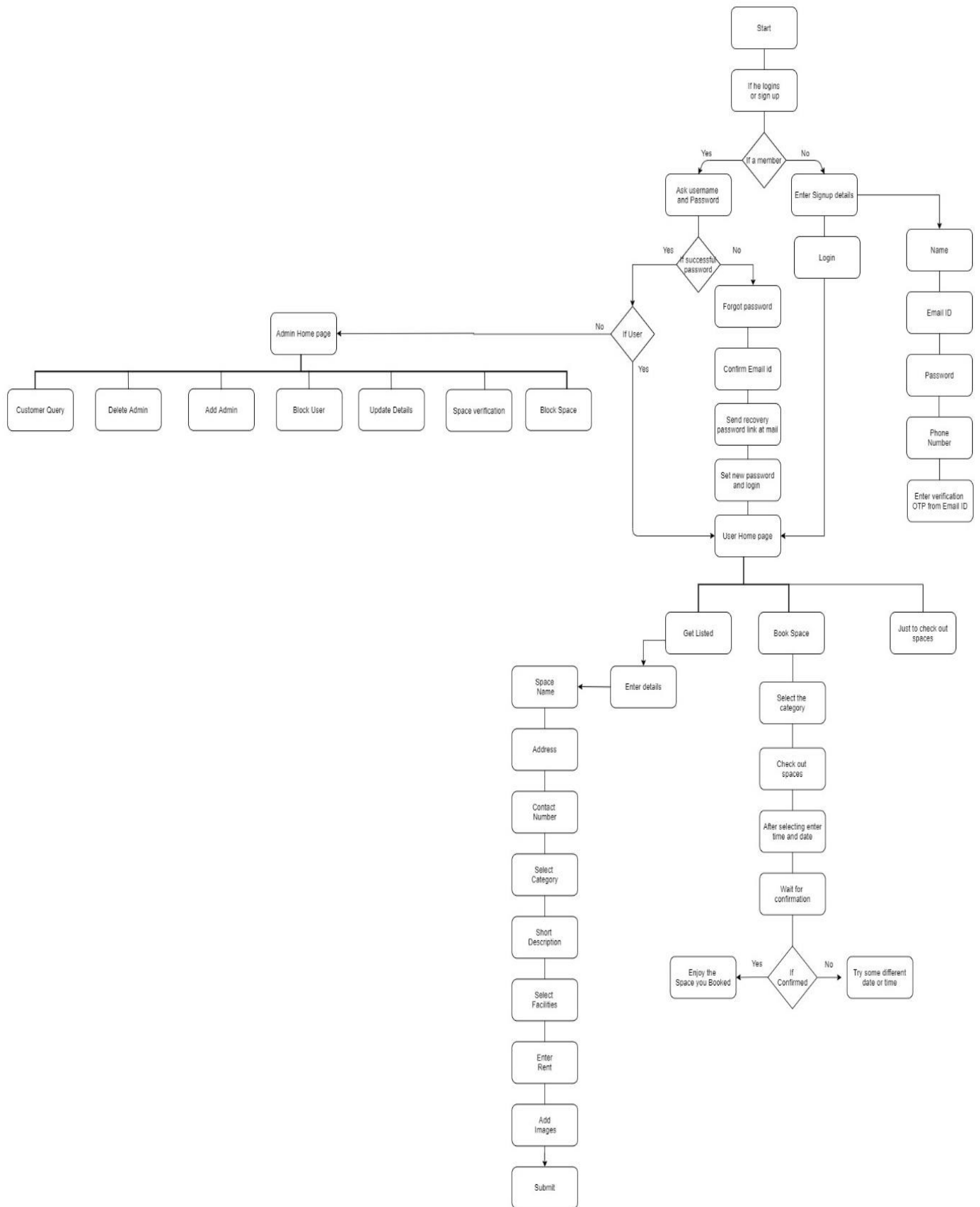
### Data Flow Diagram:-



## Entity Relationship Diagram:-



# Flowchart:-



## Tables and Structures:-

space_db users	space_db categories	space_db space_list	space_db booked	space_db contactus
<ul style="list-style-type: none"><li>u_id : int(11)</li><li>name : varchar(20)</li><li>u_email : varchar(50)</li><li>password : varchar(50)</li><li>mobile : bigint(20)</li><li>type : char(1)</li><li>blocked : varchar(3)</li></ul>	<ul style="list-style-type: none"><li>c_id : int(11)</li><li>c_name : varchar(50)</li></ul>	<ul style="list-style-type: none"><li>space_id : int(11)</li><li>c_name : varchar(50)</li><li>u_id : int(11)</li><li>space_name : varchar(30)</li><li>space_address : varchar(150)</li><li>space_description : varchar(150)</li><li>phone : bigint(20)</li><li>facility : varchar(50)</li><li>image1 : varchar(200)</li><li>image2 : varchar(200)</li><li>image3 : varchar(200)</li><li>image4 : varchar(200)</li><li>price : int(11)</li><li>rper : varchar(6)</li><li>verified : varchar(5)</li></ul>	<ul style="list-style-type: none"><li>b_id : int(11)</li><li>space_id : varchar(5)</li><li>u_id : varchar(5)</li><li>startDate : date</li><li>endDate : date</li><li>startTime : time</li><li>endTime : time</li><li>status : varchar(10)</li></ul>	<ul style="list-style-type: none"><li>ccid : int(11)</li><li>email : varchar(50)</li><li>subject : varchar(50)</li><li>problem : text</li><li>status : varchar(3)</li></ul>

## Types Of Users And Their Functions:-

### 1. Admin:-

- Space Verification.
- Block User.
- Block Space.
- Add Admin.
- Delete Admin.
- Solving Customer Queries.
- Edit Personal Details

### 2. User:-

- Add Space.
- Update Space.
- Delete Space.
- Accept/Decline Booking.
- Book Space.
- Edit Personal Details.
- Contact Us.

## Software Testing Results:-

NAME OF THE WEBSITE (URL)	Spaced Out	
TYPE OF THE WEBSITE	<input checked="" type="checkbox"/> Dynamic / Interactive	<input type="checkbox"/> Static
SITE LOADING TIME	<input type="checkbox"/> Slow	<input checked="" type="checkbox"/> Fast
ALL HYPERLINKS WORKING	<input checked="" type="checkbox"/> Successful	<input type="checkbox"/> Unsuccessful
LIST THE HYPERLINKS NOT WORKING		
LOGIN / SIGN-UP / REGISTRATION	<input checked="" type="checkbox"/> Successful	<input type="checkbox"/> Unsuccessful
PASSWORD SECURITY	<input checked="" type="checkbox"/> Successful	<input type="checkbox"/> Unsuccessful
GRAPHICS	<input checked="" type="checkbox"/> Appropriate	<input type="checkbox"/> Inappropriate
'LOOK & FEEL' OF THE WEBSITE	<input checked="" type="checkbox"/> Attractive / Eye-pleasing	<input type="checkbox"/> Unattractive
CROSS-BROWSER REPORT	<input type="checkbox"/> Runs properly in all browsers	<input checked="" type="checkbox"/> Does not run properly in all browsers
LIST THE BROWSERS WHERE THE WEBSITE DOES NOT RUN PROPERLY	Microsoft Edge.	
FUNCTIONALITY OF THE WEBSITE	<input checked="" type="checkbox"/> Adequate	<input type="checkbox"/> Inadequate
FEATURES LACKING IN THE WEBSITE	Real-time Booking, Online Payment	
CONTENT	<input checked="" type="checkbox"/> Accurate	<input type="checkbox"/> Needs correction(s)
FORM DATA VALIDATION, IF ANY	<input checked="" type="checkbox"/> Done	<input type="checkbox"/> Not done
FORM FIELDS, IF ANY	<input checked="" type="checkbox"/> Sufficient	<input type="checkbox"/> Insufficient
OTHER OBSERVATIONS	User-friendly UI , Hassle free.	



Sr No.	Test scenario	Test case	Test data	Expected result	Outcome	Pass/Fail
1	User signup	To validate if user can signup or not	Valid user information	Verify otp received on email and successful signup	User successfully signed up.	Pass
2	User Login	To validate the login details	Valid login details	Login successful of the user	User logged in successfully.	Pass
3	List Space	To verify if the user can list his/her space	Space Details	Admin gets notification for verification process of the space	Space sent for verification	Pass
4	Verification of space	The space is being verified by the admin.	Button click (verify/cancel)	The space is verified and is displayed in the list of spaces depending on its category.	Space verified and listed successfully.	Pass
5	Choose category	To check if the user can select from the given categories.	Button Click (image button)	The spaces listed in the particular category are displayed.	the spaces of the particular category is displayed	Pass
6	Choose a space	To check if the user can choose a space of his/her choice.	Button Click	To show all the details of the selected space.	The details of the selected space is displayed	Pass
7	To book a space	To check if a user can book a space	Start date, end date, start time ,end time	Confirmation send to the owner of the space.	Confirmation sent to the owner	Pass
8	Confirm Booking	To check if owner of the space confirms or declines the booking	Button click (accept/decline)	To update status of the booking	Status updated successfully	Pass
9	User Functions	To check if the user details can be updated, check rent history	Button click (Image button)	Can update the details and check the rent history	Details are updated & rent history is visible.	Pass
10	Contact Us	To check if the user can send queries to the admin	Input field(query) Button click	Query sent to the admin	Query sent to the admin successfully	Pass
11	Admin Function	To verify space, add or block user, add admin, solve customer queries, edit	Input Field and Button click	Successful changes in database.	Changes made in database	Pass

		personal details				
--	--	------------------	--	--	--	--

User Manual:-

- Home page /landing page



CHOOSE A SPACE THAT SUITS YOU



Navigate Through Spaced Out



This is the landing page of SpacedOut . Here on the homepage user can list his space, signup , login.

- Sign up

The screenshot shows the homepage of 'SPACED OUT' with a dark blue background and a grid of service categories: Productions, Workshops, Lounges, Sports, and Banquets. A white sign-up modal is centered on the screen, featuring a close button (X) in the top right corner. The modal contains the following fields and elements:

- Sign up** (Title)
- First Last
- Enter Phone Number
- Enter Email
- Enter Password
- 

In order to list/book a space the user needs to sign up with all his credentials.

- Log In

The screenshot shows the same 'SPACED OUT' homepage, but with a white login modal centered on the screen. The modal includes a close button (X) in the top right corner and the following fields and elements:

- Login** (Title)
- Enter Email
- Enter Password
- [Forgot password?](#)
- 

The user has to log in to get started.

- **Forgot password**



Enter Your Email-Id

Submit

If the user forgets his password then he shall enter his email in order to get the OTP. After receiving the OTP the user has to fill in the new password in the text box thus resetting his password and logging in.

- **Logged In**



## CHOOSE A SPACE THAT SUITS YOU



When the user logs in the user gets prompted to this page.

- **Get Listed**



## Why List Here?

- Free Listing
- Grow Your Business
- Every Process In One Place
- Hassel Free And Secure Payments
- Customer Support



## Space Details






### Facilities Available

☐ Restroom

☐ Parking

☐ Cafeteria

☐ Wi-Fi

☐ Hour ☐ Day ☐ Month

### Add Images:

 No file chosen

 No file chosen

In get listed, the user has to mention his space details such as name, address, etc.

After filling these details the user has to submit in order to get his space verified.

- **Booking a space**



## CHOOSE A SPACE THAT SUITS YOU



In order to book a space the user has to select the category under which the space falls.

For example if a user wants to book a sports arena he shall select the sports category.



## Sports



After selecting sports category the user shall choose the space he wants to book.





## Aaryan Sports Club

### Address :

Aaryan Sports Club, Kondhwa Budruk, Pune, Maharashtra 411048

Ground open for rent to play games

### Facilities Provided :

Restroom, parking, cafeteria,

**Charges : Rs 1000/Hour**

### Directions :



## Enter Booking Details

Start Date:

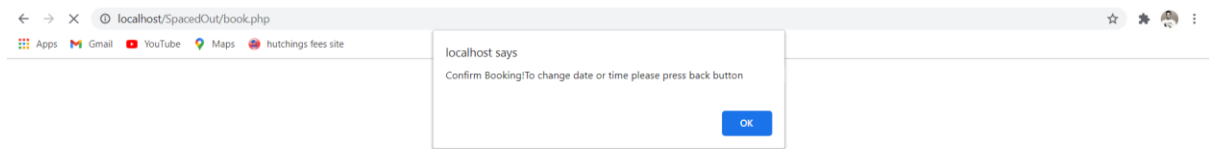
End Date:

Start Time:

End Time:

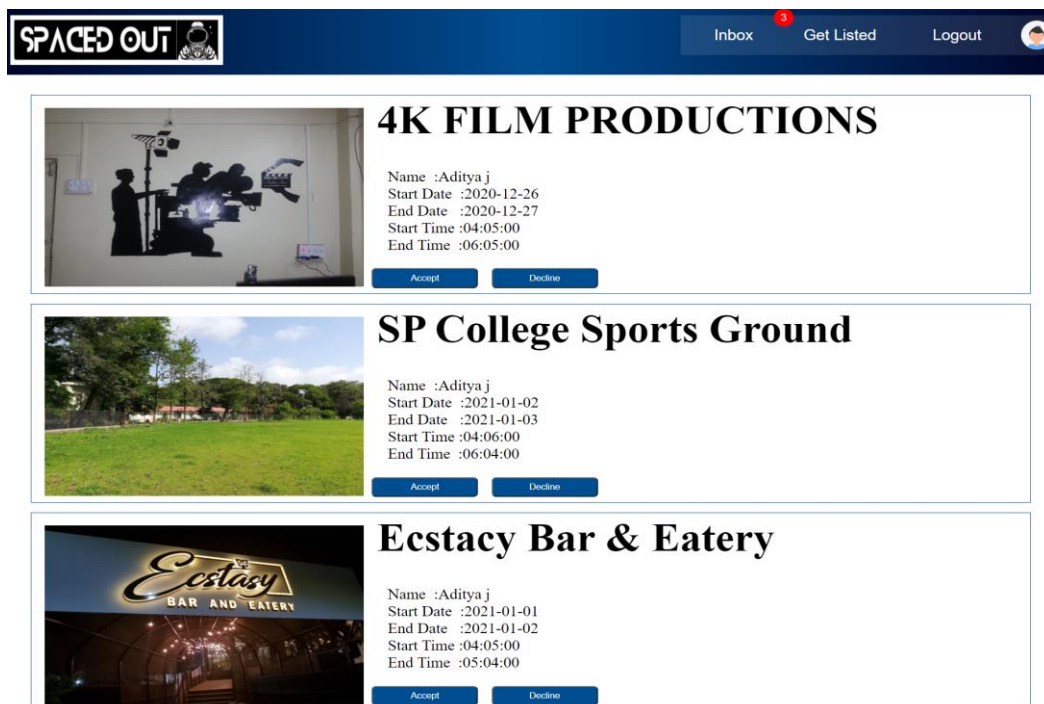
Book

**After selecting the space of his choice the user has to mention the date and the time of booking.**



After filling the desired date and time of booking the user is prompted to this confirmation dialog box. Upon clicking ok the booking details are sent to the space owner.

- **Inbox**



In the inbox the user can view the spaces that are requested by other users, he can decline or accept them accordingly.

- **User functions**

- 1. Personal details**





Personal Details

Aditya j

7030634000

adityajanve@123.com


\*\*\*\*\*

Update

Here the user can update his personal details.

## 2. Your spaces


SPACED OUT



Inbox

Get Listed


Logout



Personal

Your spaces

Rent History




SP College Sports Ground

SP College Sports Ground, Tilak Road, Sadashiv Peth, Pune, Maharashtra 411030

Ground open for rent to play games

Rs 1000/hr

Update Delete Space



Ecstasy Bar & Eatery

Ecstasy Bar & Eatery, Sharao Lawns, Jijau Masaheb Marg, near MIT College, Rambaug Colony, Kothrud, Pune, Maharashtra 411038

Lounges to have a great time with your loved ones

Rs 1000/hr

Update Delete Space

Here the user can view his spaces he has listed and update or delete them accordingly.

- Updating space details

SPACED OUT

Inbox

Get Listed

Logout

- Free Listing
- Grow Your Business
- Every Process In One Place
- Hassel Free And Secure Payments
- Customer Support

Ecstasy Bar & Eatery

Ecstasy Bar & Eatery,Sharao Lawns, Jijau Masaheb Marg, near MIT College

8956000011

Production

Lounges to have a great time with your loved ones

Facilities Available

Restroom

Parking

Cafeteria

Wifi

1000

Hour

Day

Month

Add Images:

Choose file

No file chosen

Choose file

No file chosen

Choose file

No file chosen

Choose file

No file chosen

Submit

Here the user can update the details of his listed space.

### 3. Rent history

SPACED OUT

Inbox


Get Listed

Logout

Personal

Your spaces

Rent History



LMB Productions


Start Date :2020-12-29

End Date :2020-12-31

Start Time :04:03:00

End Time :05:45:00

Status : waiting



Rude Lounge

Start Date :2020-12-28

End Date :2020-12-29

Start Time :04:05:00

End Time :05:06:00

Status : waiting

Here the user can view the rent history of the spaces listed by the user.

## • Admin functions

### 1.Personal details

Personal Space Verification Customer Queries Add Admin Delete Admin Block user Block Space



### Personal Details

Update

Here the admin can update his personal details.

## 2. Space Verification

Personal Space Verification Customer Queries Add Admin Delete Admin Block user Block Space

## Space Verification



### Hotfut

3rd Floor Kumar Pacific Mall, Shankar Sheth Road, Vrindavan Society, Guru Nanak Nagar, Pune, Maharashtra 411037

Spacious ground for football enthusiasts  
Rs 500/hr



Accept Decline

After a user lists his space it comes to admin for verification process.

You get a dialogue box after your space is verified.

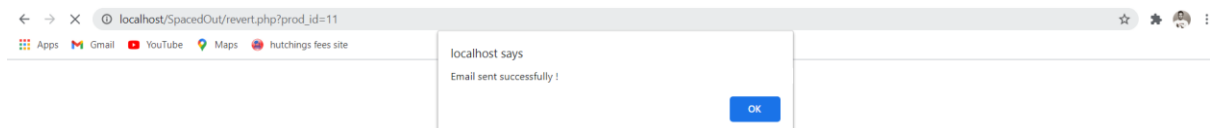


## 4. Customer queries

<div>SPACED OUT </div> <div>Logout </div>				
Personal Space Verification Customer Queries Add Admin Delete Admin Block user Block Space				
Email-ID	Subject	Problem	Message	Rever
adityajauve@123.com	Space booking issue	I am having trouble related to space booking .	Type the message here	Revert

Here all the queries sent to the admin can be viewed so that admin can revert back accordingly.

## Query related message reverted



## 5. Add administrator

[Personal](#) [Space Verification](#) [Customer Queries](#) [Add Admin](#) [Delete Admin](#) [Block user](#) [Block Space](#)

### Add Administrator

Add

Here the existing admin can add a new admin.

## 6. Delete admin

[Personal](#) [Space Verification](#) [Customer Queries](#) [Add Admin](#) [Delete Admin](#) [Block user](#) [Block Space](#)

### Delete Administrator

Yash

Delete

The existing admin can delete other admin here.

## 7. Block user



## Block User

aritra talukdar

Block

The admin can block any user here.

## 8. Block space

SPACED OUT



Logout



Personal
Space Verification
Customer Queries
Add Admin
Delete Admin
Block user
Block Space

Sports

Space Name	Address	phone	Block
Aaryan Sports Club	Aaryan Sports Club,Kondhwa Budruk, Pune, Maharashtra 411048	9860055509	Block Space
SP College Sports Ground	SP College Sports Ground,Tilak Road, Sadashiv Peth, Pune, Maharashtra 411030	24331978	Block Space
Hotfut	3rd Floor Kumar Pacific Mall, Shankar Sheth Road, Vrindavan Society, Guru Nanak Nagar, Pune, Maharashtra 411037	1234567891	Block Space

Here the admin can block any space .