



HR ANALYTICS DASHBOARD

Associates Degree

Bachelor's Degree

Doctoral Degree

High School

Master's Degree

Sum of Employees

282

Attrition

44

Attrition rate

15.60%

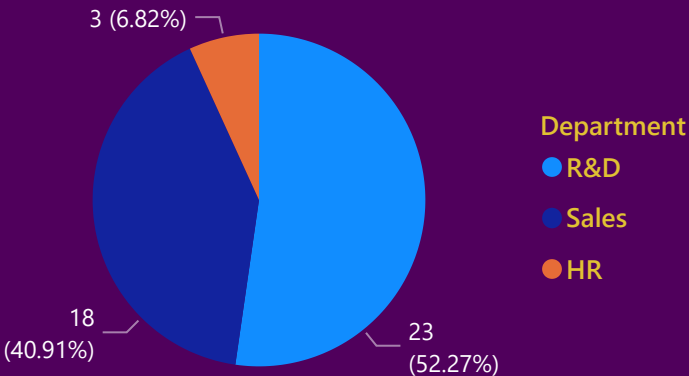
Active Employees

238

Average Age

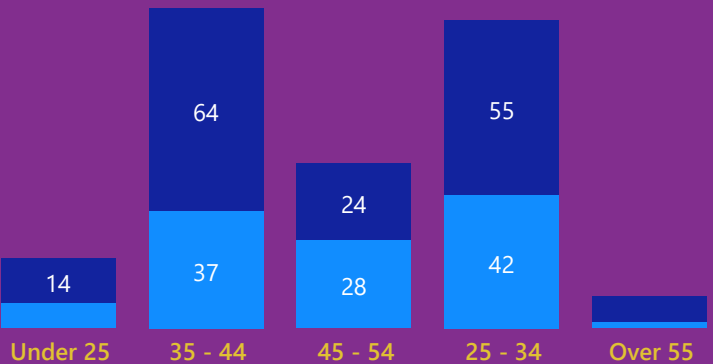
37

Departmentwise Attrition



No of Employees by age group

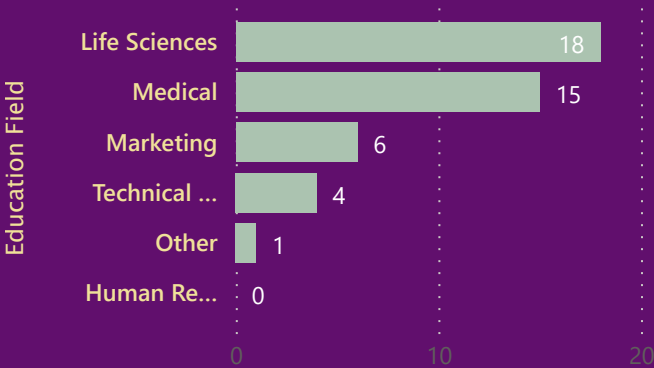
Gender Female Male



Job Satisfaction rating

Job Role	1	2	3	4	Total
Sales Representative	1	4	7	3	15
Sales Executive	10	14	18	24	66
Research Scientist	10	6	18	12	46
Research Director	3	3	3	4	13
Manufacturing Director	6	6	11	10	33
Manager	2	1	5	11	19
Laboratory Technician	11	12	15	19	57
Human Resources	2	5	1	4	12
Healthcare Representative	7	3	5	6	21
Total	52	54	83	93	282

Education field wise Attrition



Attrition Rate by Gender for Different Age

