

BANK LOAN REPORT | SUMMARY

Revansiddha Rajkumar



Summary

Overview

Details

Purpose

All

Grade

All

Verification Status

All

Total Loan Applications

38.6K

MTD

4.3K

MoM

6.9%

Total Funded Amount

\$435.8M

MTD

\$54.0M

MoM

13.0%

Total Amount Received

\$473.1M

MTD

\$ 58.1M

MoM

15.8%

Avg Interest Rate

12.0%

MTD

12.4%

MoM

3.5%

Avg DTI

13.3%

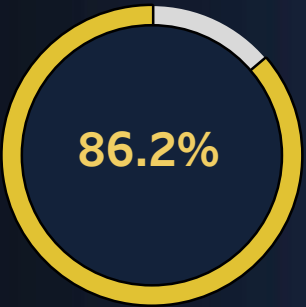
MTD

13.7%

MoM

2.7%

Good Loan Issued



Good Loan Applications

33.2K

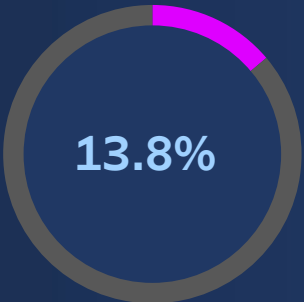
Good Loan Funded Amount

\$370.22M

Good Loan Amount Received

\$ 435.8M

Bad Loan Issued



Bad Loan Applications

5.3K

Bad Loan Funded Amount

\$ 65.5M

Bad Loan Amount Received

\$37.3M

Loan Status

Loan Status	Total Funded Amount	Total Amount Received	MTD Total Amount Received	MTD Total Funded Amount	Avg Int Rate	Avg DTI
Charged Off	\$65.5M	\$37.3M	\$5.3M	\$8.7M	13.9%	14.0%
Current	\$18.9M	\$24.2M	\$4.9M	\$3.9M	15.1%	14.7%
Fully Paid	\$351.4M	\$411.6M	\$47.8M	\$41.3M	11.6%	13.2%
Grand Total	\$435.8M	\$473.1M	\$58.1M	\$54.0M	12.0%	13.3%

BANK LOAN REPORT | OVERVIEW

Revansiddha Rajkumar



Summary

Overview

Details

Select Measure

Total Loan Applicati..

Purpose

All

Grade

All

Verification Status

All

Total Loan Applications

38.6K

MTD

4.3K

MoM

6.9%

Total Funded Amount

\$435.8M

MTD

\$54.0M

MoM

13.0%

Total Amount Received

\$473.1M

MTD

\$ 58.1M

MoM

15.8%

Avg Interest Rate

12.0%

MTD

12.4%

MoM

3.5%

Avg DTI

13.3%

MTD

13.7%

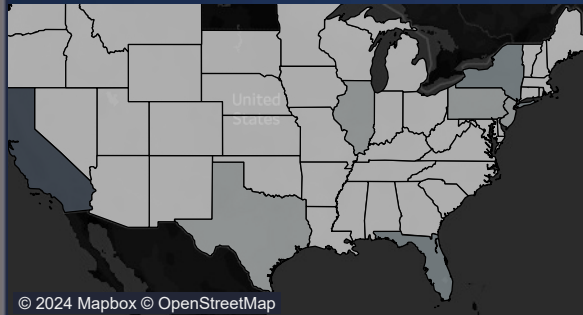
MoM

2.7%

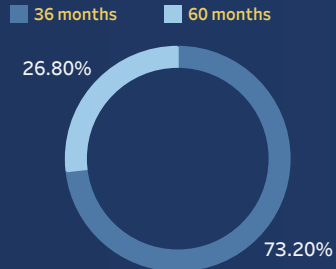
Total Loan Applicationsby Month




Total Loan Applicationsby State



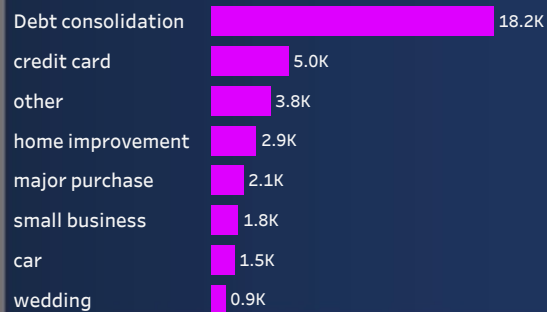
Total Loan Applicationsby Term



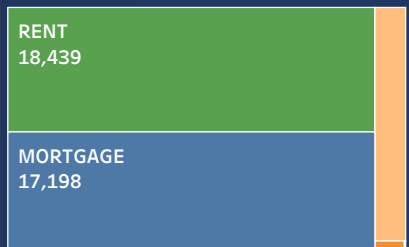
Total Loan Applicationsby Employee Length



Total Loan Applicationsby Prpose



Total Loan Applicationsby Home Ownership



BANK LOAN REPORT | DETAILS

Revansiddha Rajkumar



Total Loan Applications

38.6K

MTD

4.3K

MoM

6.9%

Total Funded Amount

\$435.8M

MTD

\$54.0M

MoM

13.0%

Total Amount Received

\$473.1M

MTD

\$ 58.1M

MoM

15.8%

Avg Interest Rate

12.0%

MTD

12.4%

MoM

3.5%

Avg DTI

13.3%

MTD

13.7%

MoM

2.7%

Summary

Overview

Details

Select Measure

Total Loan Applicati...

Purpose

All

Grade

All

Verification Status

All

Id	Purpose	Home Owne...	Grade	Sub Grade	Issue Date	Loan Amount	Int Rate	Installment	Total Payment
54734	Debt consolidation	RENT	B	B4	09-08-2021	25,000	0	829	29,330
55742	credit card	RENT	B	B5	08-05-2021	7,000	0	228	8,216
57245	Debt consolidation	OWN	C	C2	10-03-2021	1,200	0	41	1,458
57416	Debt consolidation	RENT	C	C3	09-11-2021	10,800	0	367	13,208
58915	Debt consolidation	RENT	B	B3	08-04-2021	7,500	0	162	5,844
59006	credit card	MORTGAGE	C	C5	09-09-2021	3,000	0	103	3,705
61390	credit card	MORTGAGE	A	A5	10-02-2021	4,000	0	125	4,452
61419	Debt consolidation	RENT	D	D2	10-02-2021	5,600	0	194	6,475
62102	Debt consolidation	RENT	B	B1	10-04-2021	3,200	0	103	3,414
65426	car	MORTGAGE	B	B1	09-08-2021	4,000	0	131	2,755
65640	home improvement	MORTGAGE	C	C2	08-05-2021	5,000	0	87	3,154
66431	Debt consolidation	RENT	B	B5	09-02-2021	2,525	0	84	3,028
66749	Debt consolidation	MORTGAGE	C	C4	08-12-2021	10,625	0	360	12,975
66943	Debt consolidation	RENT	B	B4	10-08-2021	2,800	0	62	3,144
66964	Debt consolidation	MORTGAGE	D	D3	08-06-2021	7,500	0	254	9,129
67503	Debt consolidation	MORTGAGE	A	A4	09-10-2021	10,000	0	316	11,280
68163	small business	MORTGAGE	A	A3	10-02-2021	3,000	0	93	3,342
68381	Debt consolidation	RENT	A	A5	08-03-2021	6,625	0	210	7,542
68817	major purchase	MORTGAGE	C	C1	08-03-2021	10,000	0	328	11,709
68926	moving	RENT	D	D2	08-08-2021	2,300	0	78	2,797
69001	credit card	MORTGAGE	A	A5	09-09-2021	15,000	0	477	17,136
69124	Debt consolidation	MORTGAGE	B	B4	08-03-2021	18,000	0	584	21,028
69168	major purchase	RENT	E	E4	08-04-2021	5,000	0	174	6,251
69251	other	MORTGAGE	A	A3	08-05-2021	6,000	0	188	6,784
69550	Debt consolidation	RENT	D	D3	10-05-2021	11,200	0	268	15,924
69828	other	OWN	A	A5	08-03-2021	15,000	0	474	17,208
69924	credit card	RENT	D	D4	08-03-2021	10,000	0	340	12,225
69990	credit card	RENT	A	A5	10-02-2021	15,500	0	485	17,438