

# NYC - TLC Taxi records 2021-2022

Jan 1, 2021 - Dec 31, 2022 ▾

service\_type ▾

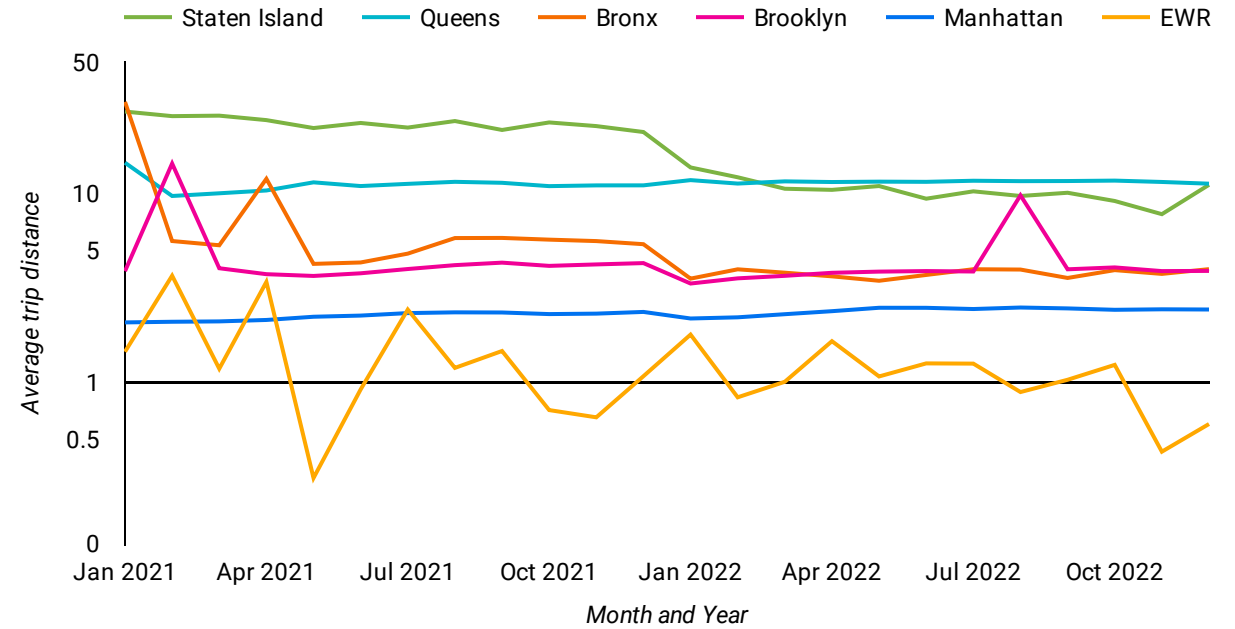
pickup\_zone ▾

pickup\_borough ▾

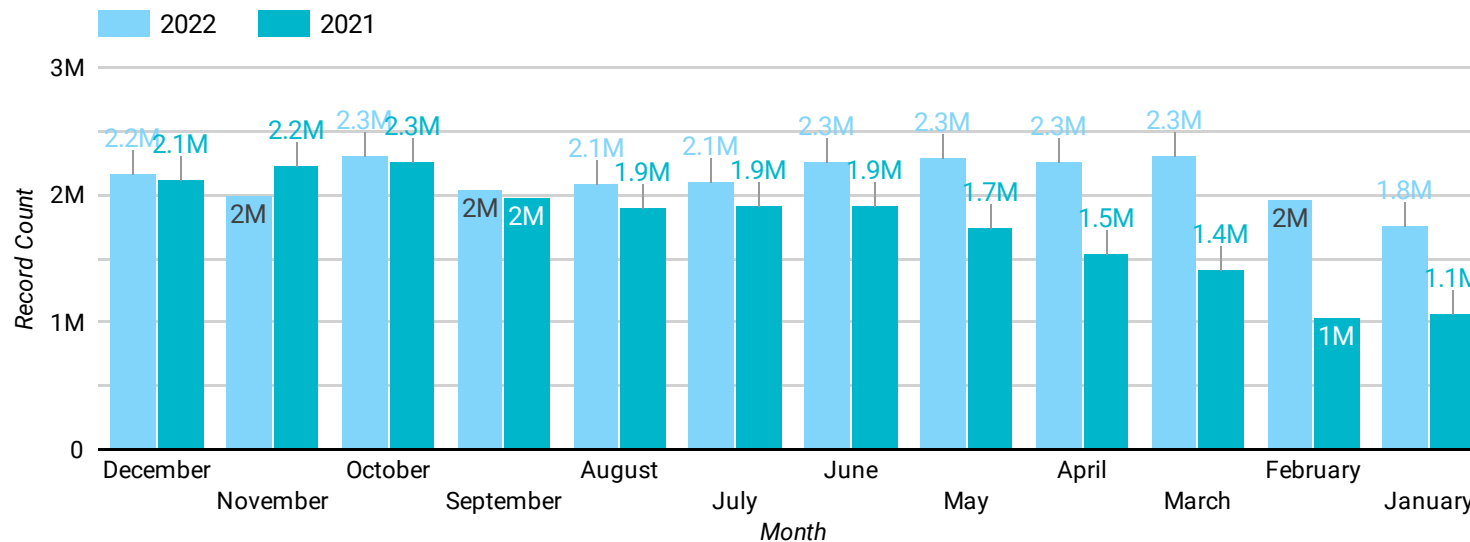
## Total trips by zone and borough

	pickup_borough	pickup_zone	Record Count ▾
1.	Manhattan	Upper East Side South	2,303,751
2.	Manhattan	Upper East Side North	2,072,810
3.	Manhattan	Midtown Center	1,739,678
4.	Queens	JFK Airport	1,729,041
5.	Manhattan	Penn Station/Madison Sq ...	1,586,345
6.	Manhattan	Lincoln Square East	1,525,115
7.	Manhattan	Midtown East	1,499,229
8.	Manhattan	Murray Hill	1,450,202
9.	Manhattan	Clinton East	1,417,576
10.	Manhattan	Upper West Side South	1,362,430
11.	Manhattan	Lenox Hill West	1,316,920

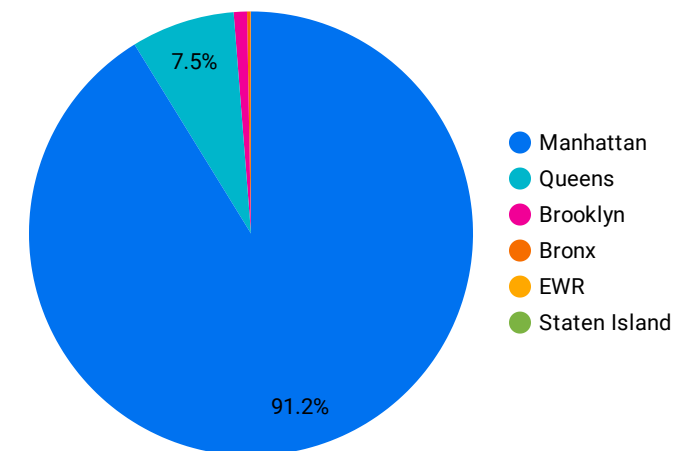
## Average distance travelled for each trip (in miles)



## Total Trips by month



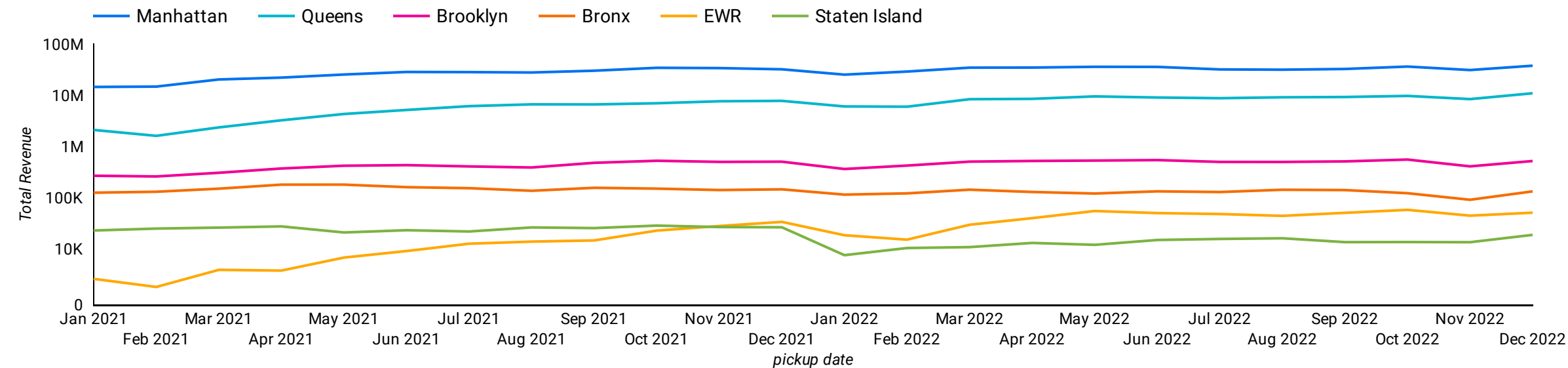
## Total trips by zone in percent



## Top 10 zones in average revenue generated per ride - Fare breakdown

	pickup_zone	fare_amoun...	mta_tax	extra	tip_amount	tolls_amount	ehail_fee	improvement_surcha...	congestion_surchar...	total_amount
1.	Charleston/Tottenville	85.09	0.5	0.16	0.21	8.45	0	0.31	0	94.71
2.	Great Kills Park	84.5	0.5	0	0	6.55	0	0.3	0	91.85
3.	Newark Airport	82.69	0.08	0.04	11.8	4.49	0	0.31	0.03	99.44
4.	Eltingville/Annadale/Prince's ...	75.29	0.44	0.13	1.11	8.72	0	0.3	0	86.08
5.	Rossville/Woodrow	73.47	0.4	0.17	3.12	7.59	0	0.3	0.06	85.11
6.	Arden Heights	68.92	0.49	0.18	0.1	17.78	0	0.32	0	87.81
7.	Mariners Harbor	65.48	0.48	0.08	0.58	6.5	0	0.3	0.05	73.51
8.	Freshkills Park	65.47	0.49	0.27	0.69	7.91	0	0.31	0	75.15
9.	Bloomfield/Emerson Hill	63.66	0.49	0.18	0.59	8.38	0	0.31	0.02	73.63
10.	Great Kills	63.15	0.44	0.14	1.95	7.62	0	0.3	0.07	73.67

## Total revenue over time period by boroughs



## Top 10 busiest days over 2 years(2021-2022)

	pickup_datetime (Date)	Record Count ▾	total_amount
1.	Dec 3, 2021	83,776	19.2
2.	Dec 10, 2021	83,463	19.92
3.	Nov 19, 2021	83,159	19.23
4.	Nov 13, 2021	82,754	18.25
5.	Dec 9, 2021	82,401	19.73
6.	Dec 4, 2021	82,280	18.61
7.	Nov 20, 2021	82,133	18.52
8.	Nov 6, 2021	82,046	17.91
9.	Apr 1, 2022	81,936	19.26
10.	Dec 9, 2022	81,797	20.73
1 - 10 / 760			< >