

APPLE EMPLOYEE PERFORMANCE DASHBOARD

EmployeeID

All

Score

4.4

Total Employees

50

Employee Tenure

6

Project completion
Rate

84.2

Highest tasks
done

56

Project completion rate and scores by
department

DEPARTMENT

Engineering

Marketing

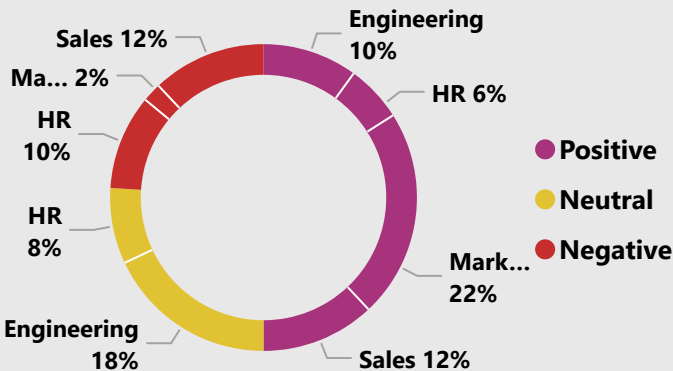
HR

Sales

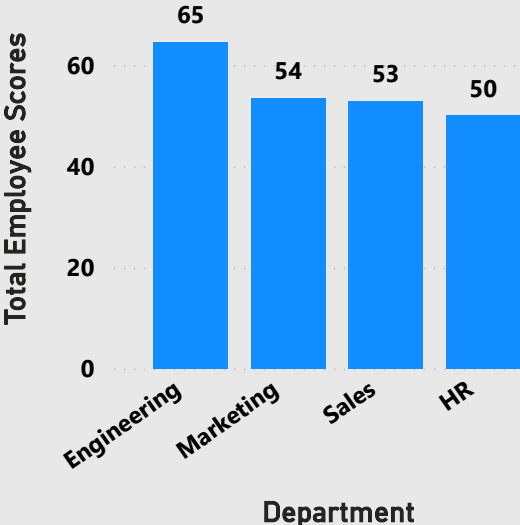
Pro... Engine... HR Marketing Sales

93	4.90			
92	4.90			4.90
91	4.90			4.80
90	4.70		4.70	
89	4.50			4.60
88	4.60	4.60		
87			4.80	4.60
86			4.50	
85	4.50	4.50	4.50	4.60
84	4.30	4.50	4.50	
83		4.50		
82			4.40	
81			4.20	
80		4.20		4.20

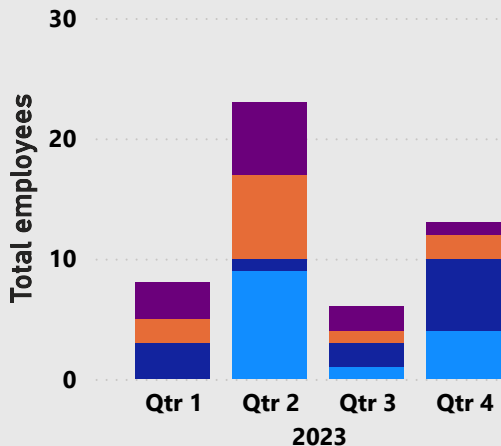
Feedback type by department



Total scores of employees by
department



Training completion by departments
in qtr



EmployeeID	Name	Department	Role	ProjectCompletionRate	AverageTraining Hours	EmployeeSatisfactionScore	Comments	FeedbackType	Peri
6	Frank Miller	Engineering	Data Scientist	92	30	4.90	Exceptional analytical skills.	Positive	01-
18	Tina Turner	Engineering	Software Engineer	91	14	4.90	Moderate performance; room for growth.	Neutral	01-
28	Dan Murphy	Sales	Account Manager	92	24	4.90	Needs to work on conflict resolution skills.	Negative	01-