



ORANGE WHEELS AND HUB DASHBOARD



2M

Total Sales Revenue

450

Total Transactions

3857

Total No of Kids

Cafe

Retail

Day

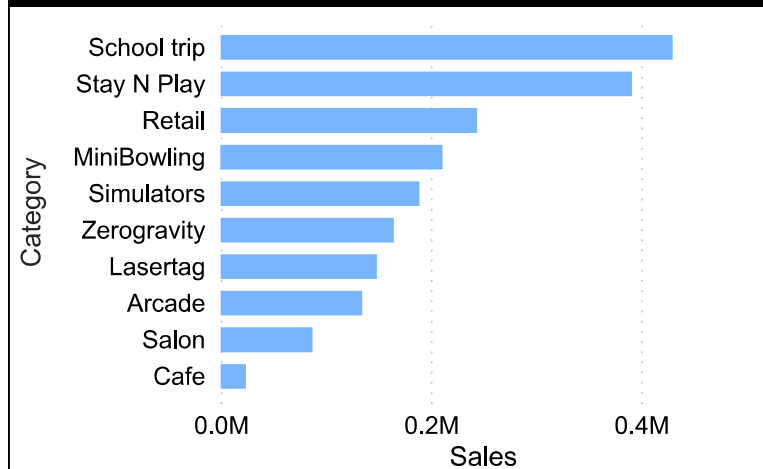
All



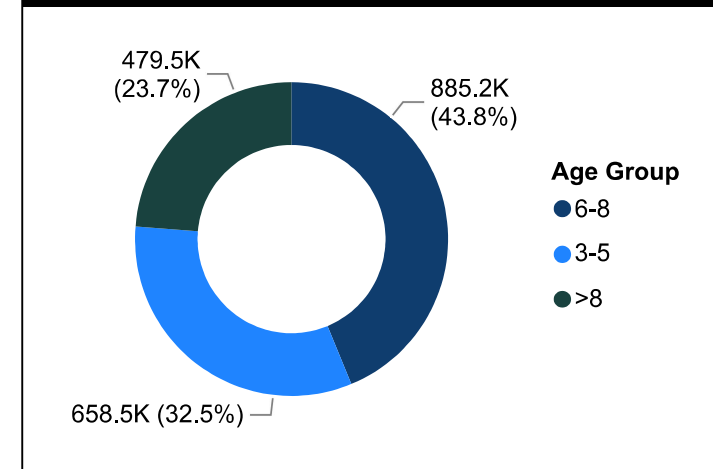
Sales by Items

item	Sales
School trip	430000
Stay N Play	391300
MiniBowling	211000
Simulators	189000
Zerogravity	164400
Activity Box 2	151600
Lasertag	148200
Arcade	134400
Activity Box 1	92100
Flat Iron & Curls	22540
Haircuts Boys & Girls	13260
Baby's First Cut	13200
Treatment	12960
Wash & cut	12900
Blow-dry	12330
Peanut Butter & Jelly Sandwich	3300
Macaroni and Cheese	3240
Total	2023230

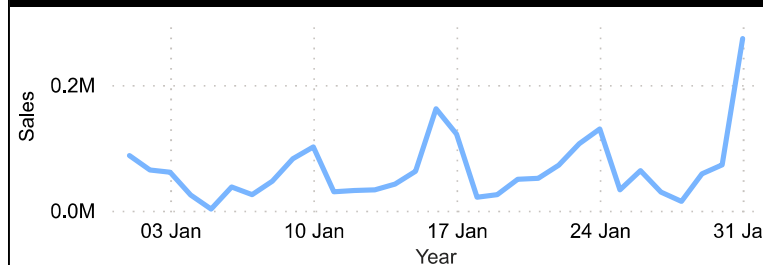
Sales by Category



Sale by Age Group



Sales per Day



Sales by Location





ORANGE WHEELS AND ORANGE HUB DASHBOARD

8

Average Kids/ Transaction

4K

Average Transaction value

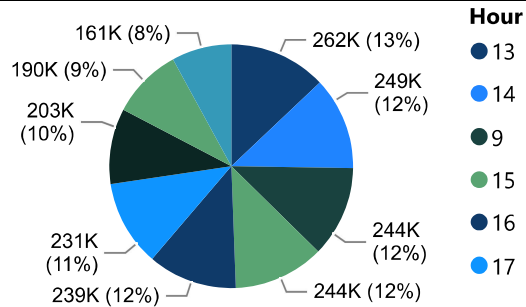
1

Services Ratio

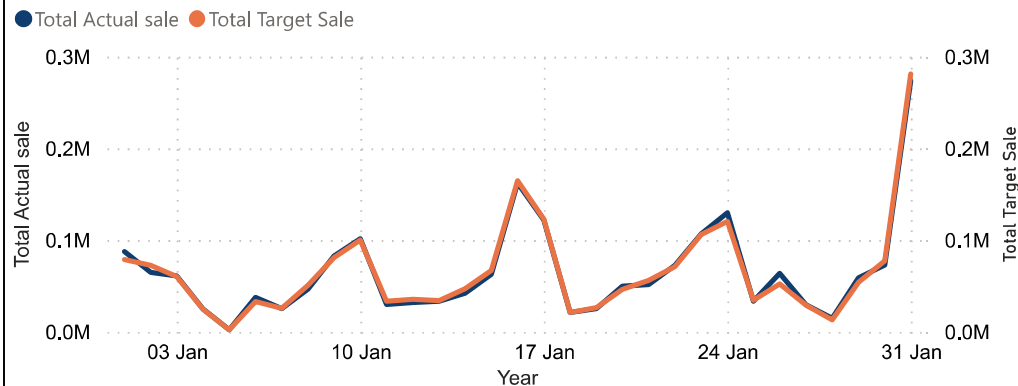
3857

Total No of Kids

Sales by Hour



Actual Vs Target



Sales by POS Counter & Cashier

Day	Outlet	cashier	POS counter	Trancation id	Total Actual sale
6	Orange Hub5	Cashier75	POS5H-3	TX6473	30000
26	Orange Hub3	Cashier62	POS3H-1	TX9677	30000
31	Orange Hub5	Cashier72	POS5H-2	TX6998	30000
1	Orange Hub4	Cashier68	POS4H-3	TX2209	28000
2	Orange Hub5	Cashier73	POS5H-3	TX7452	28000
20	Orange Hub3	Cashier63	POS3H-1	TX8270	26000
23	Orange Hub1	Cashier55	POS1H-3	TX4007	26000
21	Orange Hub5	Cashier73	POS5H-2	TX7058	24000
16	Orange Hub2	Cashier57	POS2H-3	TX1633	22000
31	Orange Hub2	Cashier60	POS2H-2	TX2963	22000
12	Orange Hub5	Cashier72	POS5H-2	TX8486	20000
1	Orange Hub3	Cashier63	POS3H-1	TX7971	18000
9	Orange Hub4	Cashier69	POS4H-3	TX5770	18000
15	Orange Hub2	Cashier57	POS2H-3	TX4611	18000
17	Orange Hub2	Cashier56	POS2H-3	TX6399	18000
19	Orange Hub3	Cashier63	POS3H-2	TX1804	18000
31	Orange Hub1	Cashier52	POS1H-3	TX1099	18000
17	Orange Hub5	Cashier75	POS5H-2	TX0254	16800
24	Orange Hub4	Cashier67	POS4H-3	TX2518	16800
16	Orange Hub5	Cashier73	POS5H-2	TX7489	15000
Total					457600