







	LDM (G1)	StyleGAN-XL (G2)	Efficient-VDVAE (G3)	InsGen (G4)	StyleNAT (G5)	25% G ₁ + 40% G ₂ + 1% G ₃ + 8% G ₄ + 26% G ₅
						
FID ↓	189.88 ± 1.98	186.16 ± 2.75	490.39 ± 4.38	278.24 ± 1.62	185.07 ± 2.12	170.11 ± 1.93
KID ↓ ($\times 10^2$)	1.48 ± 0.02	1.36 ± 0.03	5.34 ± 0.05	2.29 ± 0.03	1.44 ± 0.03	1.33 ± 0.07