

Sales Overview

Year

201920202021

Month

Search

JanFebMarAprMayJunJulAugSepOctNov

Customer City

All

Sub Category

All

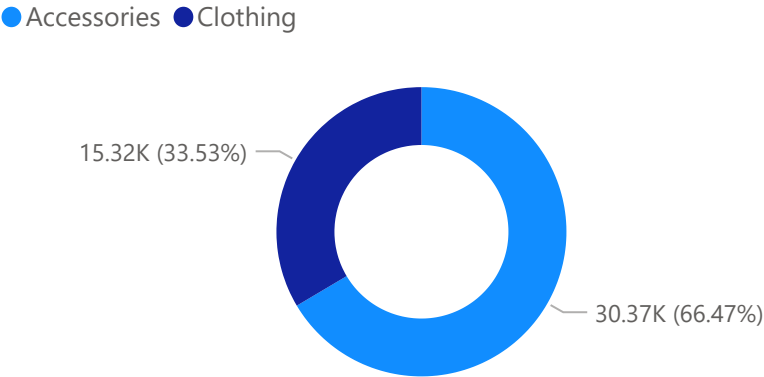
Category

All

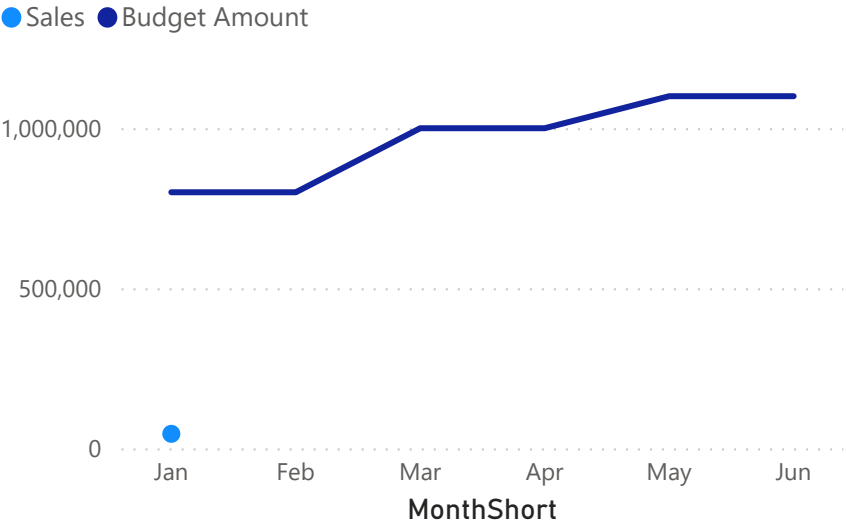
Product Name

All

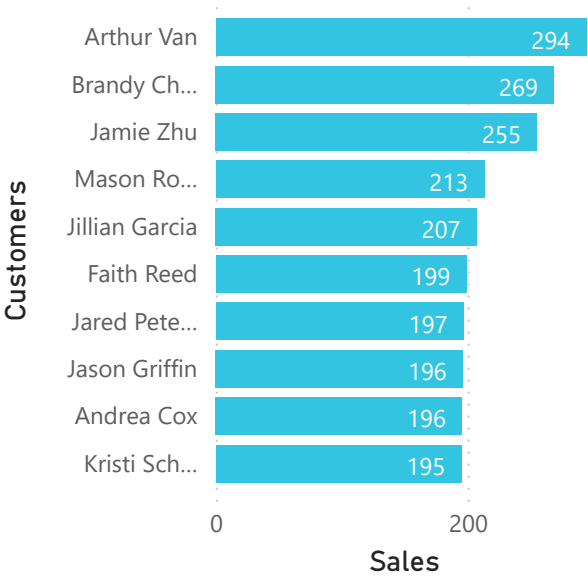
Sales by Product Category



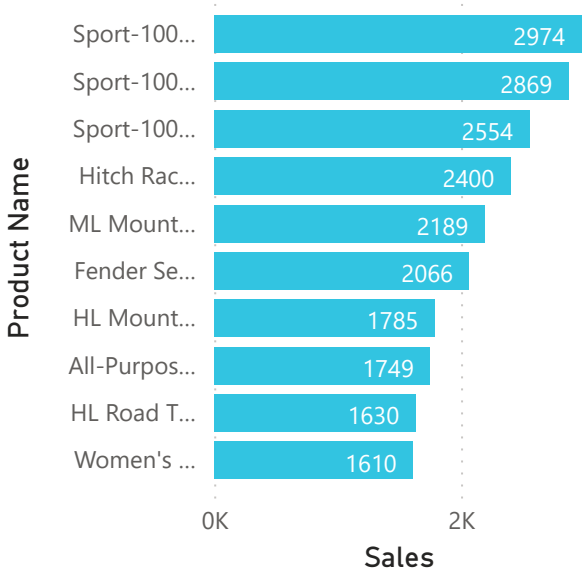
Sales and Budget Amount by MonthShort



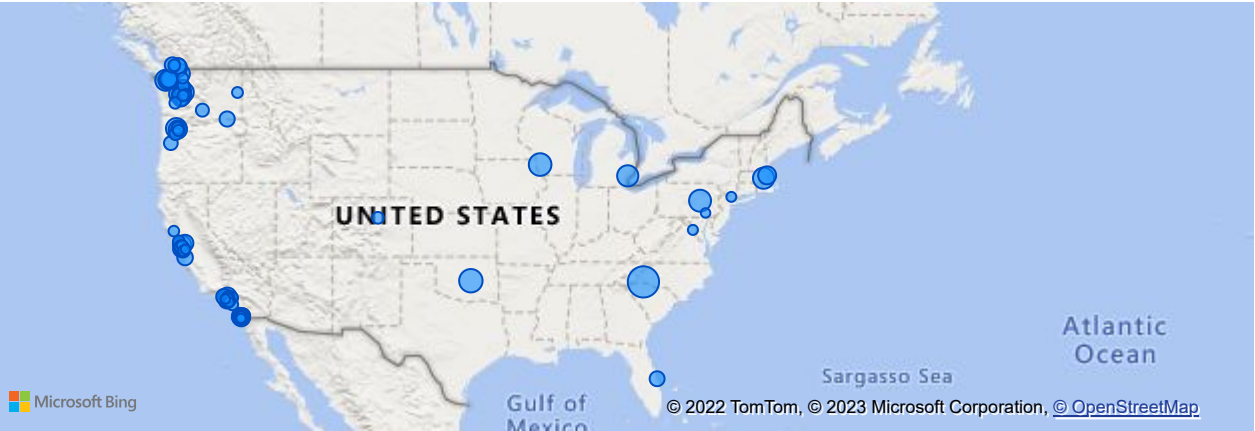
Sales by Top 10 Customers



Sales by Top 10 Product Name



Sales by Customer City



Customer Details

Year

2019

2020

2021

Month

Search

Jan

Feb

Mar

Apr

May

Jun

Jul

Aug

Sep

Oct

Nov

Customer City

All

Sub Category

All

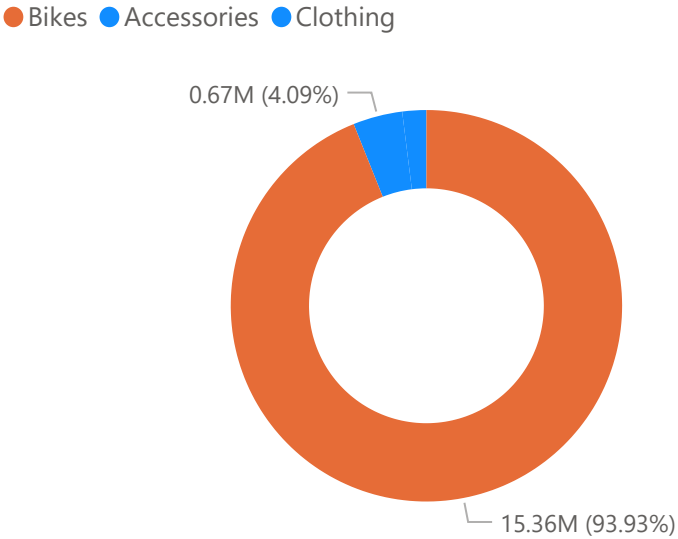
Category

All

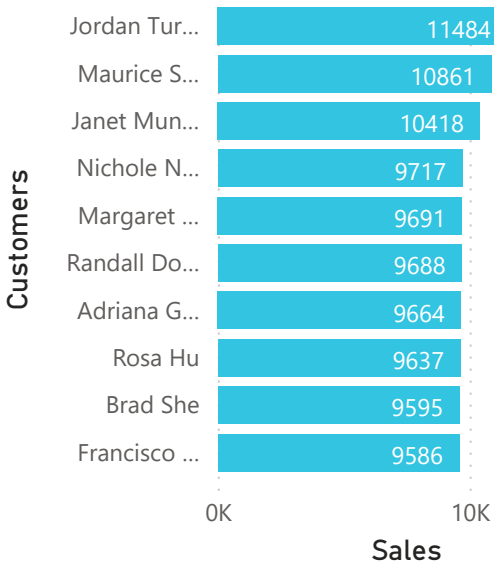
Product Name

All

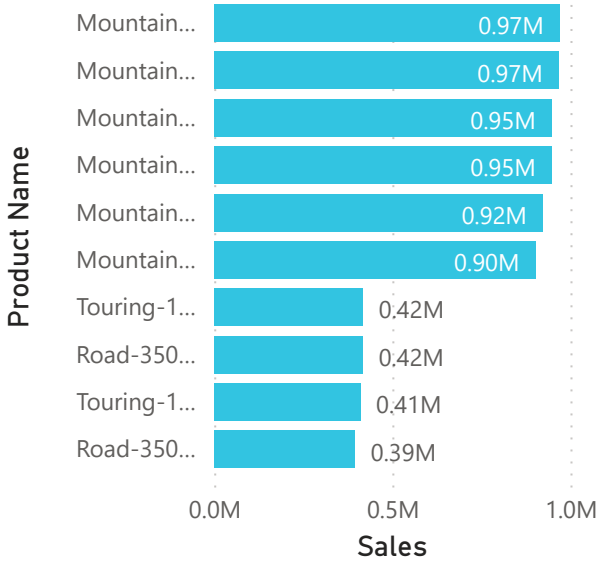
Sales by Product Category



Sales by Top 10 Customers



Sales by Top 10 Product Name



Customer	Jan	Feb	Mar	Apr	May	Jun	Jul	Aug	Sep	Oct	Nov	Dec	Total
Janet Munoz	2,376.96				2,354.98		539.99	2,433.04	539.99		3,239.37		11,480.32
Nichole Nara	4,885.38		2,322.28				1,268.84		2,384.07				10,860.57
Margaret He	4,876.39		3,122.30							2,419.06			10,417.75
Randall Dominguez	2,482.23			2,493.54	2,322.28						2,419.06		9,717.11
Adriana Gonzalez	2,500.44			2,422.54	2,339.97						2,428.05		9,690.96
Rosa Hu	4,863.69			2,354.98						2,469.05			9,687.72
Brad She	2,498.34		2,393.06		2,319.99					2,453.04			9,664.42
Francisco Sara			2,492.32		4,747.01						2,398.05		9,637.38
Lacey Zheng	2,443.35			2,422.54	2,344.96						2,384.07		9,594.92
Total	857,689.91	771,348.74	1,049,907.39	1,046,022.77	1,284,592.93	1,643,177.78	1,371,675.81	1,551,065.56	1,447,495.69	1,673,293.41	1,780,920.06	1,874,360.29	16,351,551.55