

Sales Analytics Dashboard

Target Sales

7.5K

Actual Sales

6.7K

Expense

1.7K

Expense

Select all

January

February

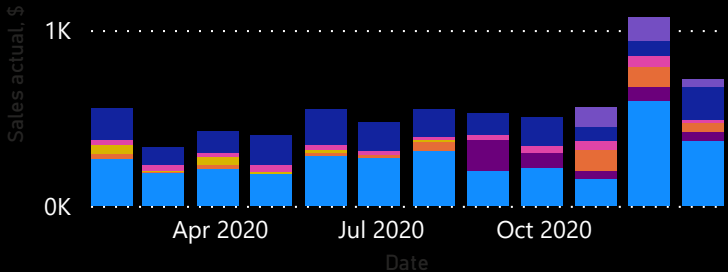
March

April



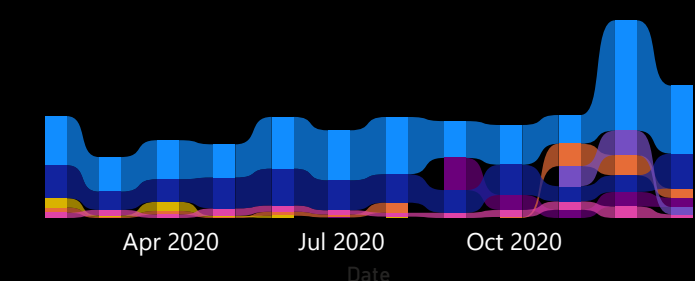
Sales actual, \$ by Date and Product

Product ● advanced BI ● dirty data ● HR-analytics ● PBI basic ▶

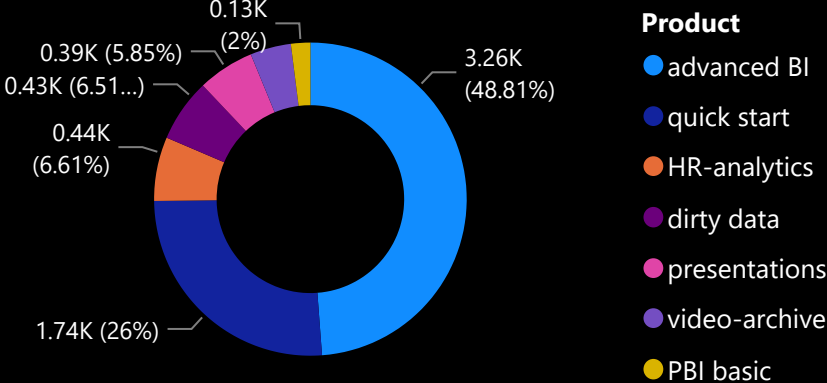


Sales actual, \$ by Date and Product

Product ● advanced... ● dirty data ● HR-analy... ● PBI basic ▶

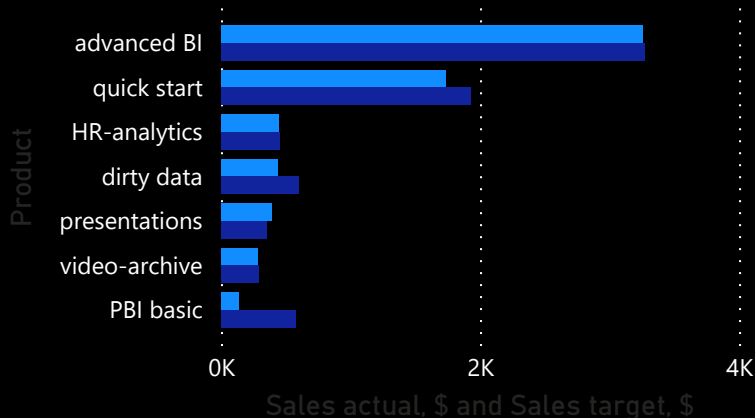


Sales actual, \$ by Product



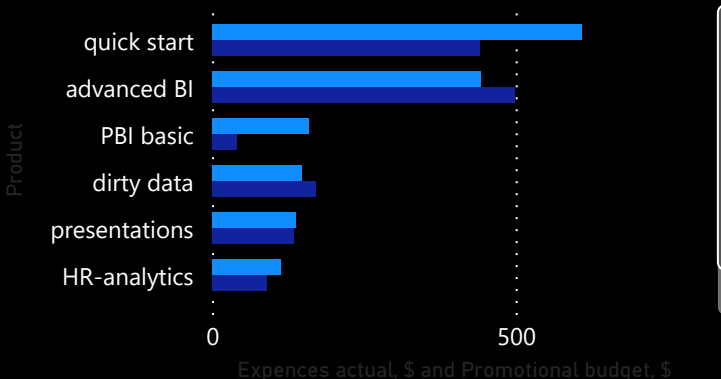
Sales actual, \$ and Sales target, \$ by Product

● Sales actual, \$ ● Sales target, \$



Expences actual, \$ and Promotional budget, \$ by Product

● Expences actual, \$ ● Promotional budget, \$



ROI, Lead and Payment by Date

● ROI ● Lead ● Payment

