

Country

Year

Month Name

All

2016

Jan

Feb

Mar

Apr

May

Jun

Jul

Aug

Sep

Oct

Nov

Dec

Total Revenue by ProductName

98435.90 Quad ▲ 7288624.05 Carlota ▲ 5041184.00 Magnum ▲ 4156919.10 Black Monk ▲ 3581485.50

28.64M

Total Revenue

19.75M

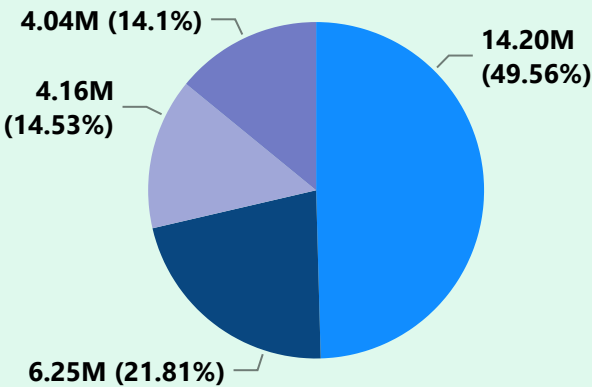
Gross Profit

916K

Units

Total Revenue by SubCategory Name

SubCateg... ● Extra ● Super ● Micro ● Regular



Top 5 Sales Rep

Ellen Woody

Ellie Gill

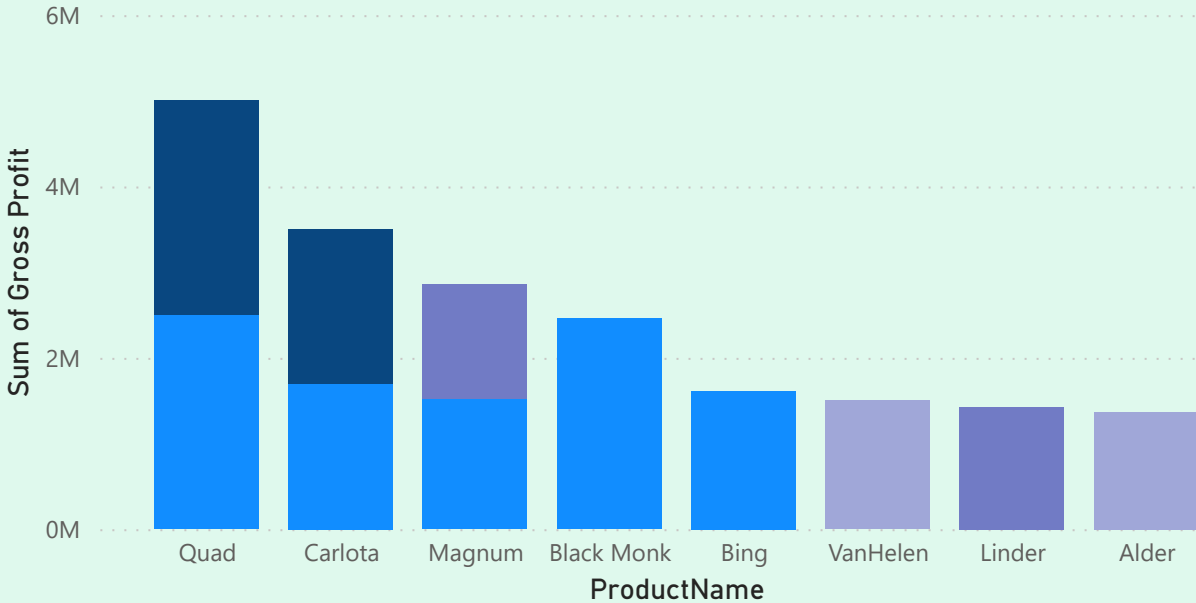
Jan Novotny

John White

Mark Spancer

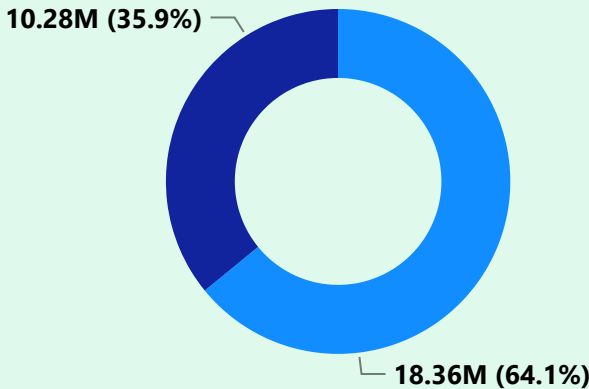
Gross Profit by ProductName and SubCategory Name

SubCategory Name ● Extra ● Micro ● Regular ● Super



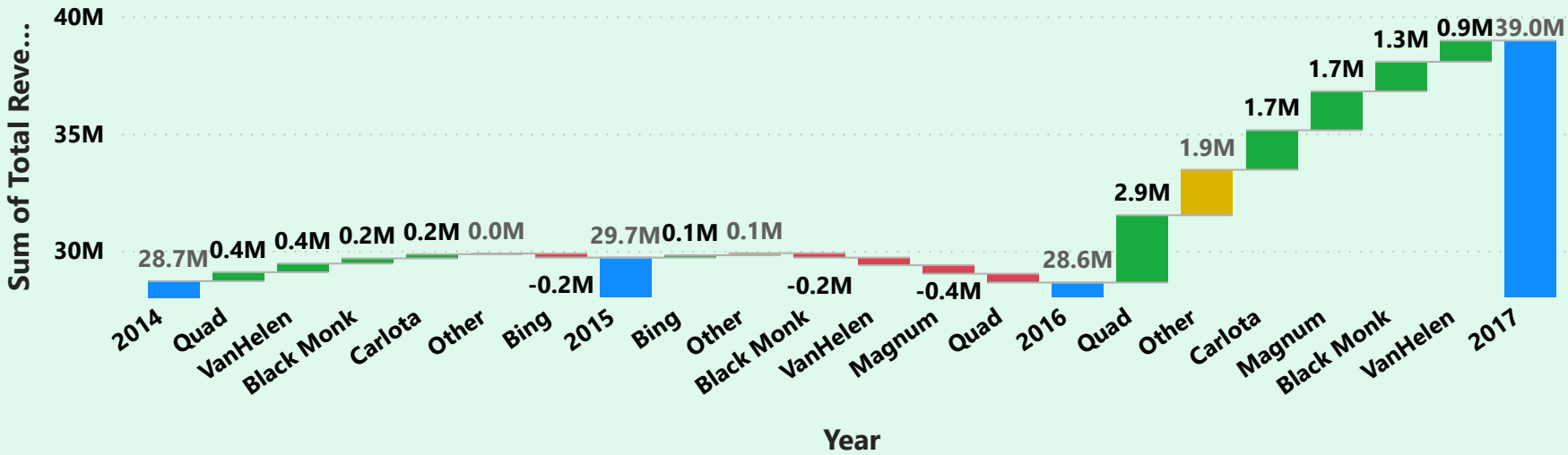
Total Revenue by Category

Category ● Special ● General

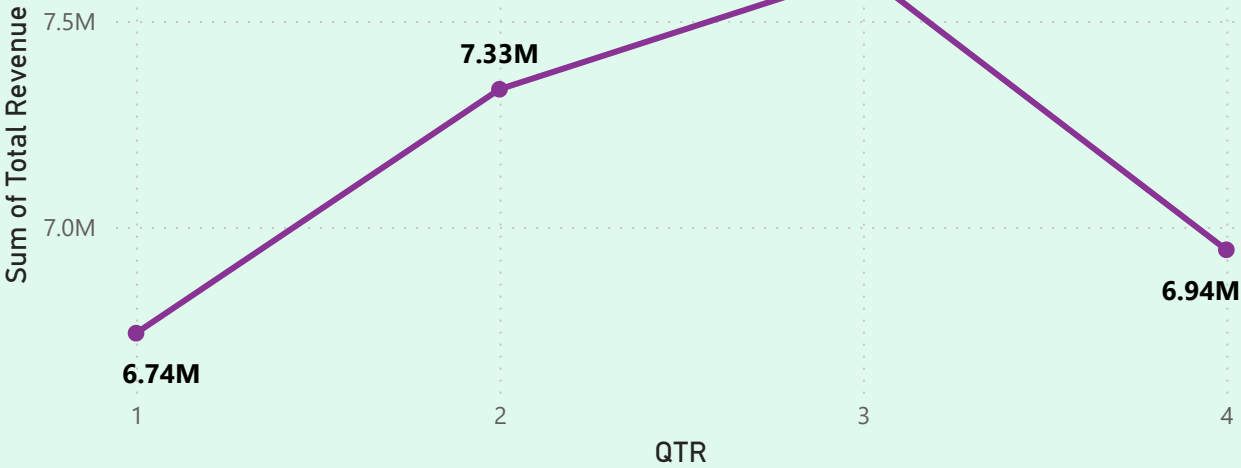


Total Revenue by Year and ProductName

● Increase ● Decrease ● Total ● Other



Total Revenue and QoQ Growth by QTR



Sum of Gross Profit and Mom Growth by Month Name



⚠ There are pending changes in your queries that haven't been applied.

Apply changes

Discard changes



2014	1	7111215.30	Infinity
2014	2	7547612.20	71,11,215.30 6.14%
2014	3	7012245.75	75,47,612.20 -7.09%
2014	4	7029059.30	70,12,245.75 0.24%
2015	1	7291740.65	70,29,059.30 3.74%
2015	2	7081957.65	72,91,740.65 -2.88%
2015	3	7915738.55	70,81,957.65 11.77%
2015	4	7415636.90	79,15,738.55 -6.32%
2016	1	6741970.15	74,15,636.90 -9.08%
2016	2	7334374.65	67,41,970.15 8.79%
2016	3	7619455.60	73,34,374.65 3.89%
2016	4	6944515.30	76,19,455.60 -8.86%
2017	1	9490990.40	69,44,515.30 36.67%
2017	2	9717648.65	94,90,990.40 2.39%
2017	3	9855950.75	97,17,648.65 1.42%
2017	4	9903900.35	98,55,950.75 0.49%
Total		126014012.15	Infinity

Year	Month Name	Sum of Gross Profit	Prev Month Profit	Mom Growth
2014	Jan	16,55,209.60		Infinity
2017	Jan	22,80,971.20	16,62,761.80	37.18%
2016	Mar	17,22,203.00	13,17,999.70	30.67%
2014	Mar	18,29,450.30	14,18,857.10	28.94%
2015	Dec	18,00,167.20	14,46,110.40	24.48%
2014	Oct	17,53,017.60	14,54,128.20	20.55%
2014	Dec	16,90,493.80	14,03,476.90	20.45%
2015	Jul	20,47,150.00	17,34,819.50	18.00%
2016	May	17,77,079.90	15,71,480.20	13.08%
2014	Jul	18,96,424.50	16,97,036.00	11.75%
2015	Sep	17,76,826.30	16,33,850.30	8.75%
2015	Jun	17,34,819.50	15,99,531.70	8.46%
2016	Dec	16,62,761.80	15,40,732.60	7.92%
2017	Aug	23,50,872.90	21,82,624.40	7.71%
2017	Jun	23,21,820.40	21,78,618.60	6.57%
2016	Jul	18,08,421.80	17,09,514.50	5.79%
2015	Oct	18,67,258.10	17,76,826.30	5.09%
2015	Jan	17,65,150.40	16,90,493.80	4.42%
2014	Jun	16,97,036.00	16,26,603.10	4.33%
Total		8,68,87,854.40		Infinity