

FILTER PANEL

Outlet Location Type

All

Outlet Size

All

Item Type

All

₹ 1.20M

TOTAL SALES



₹ 141

AVERAGE SALES



8523

NO OF ITEMS



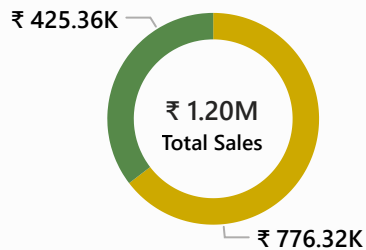
3.9

AVG RATING



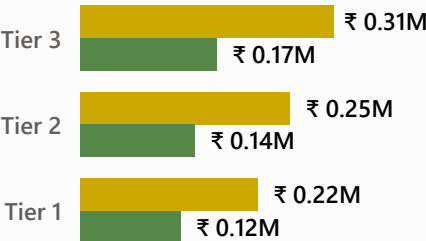
FAT CONTENT

Low Fat Regular

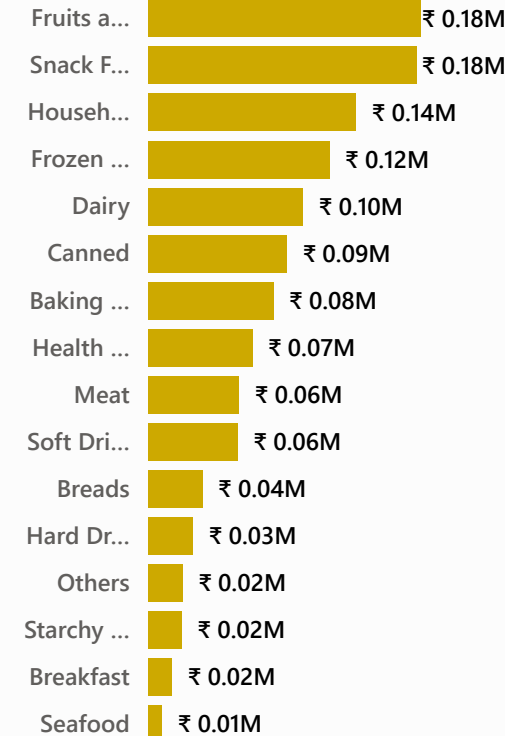


FAT BY OUTLET

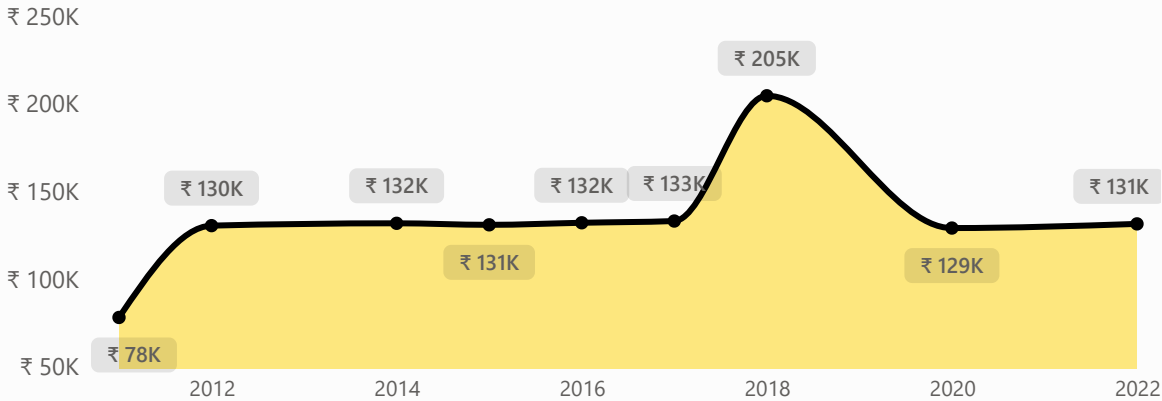
Low Fat Regular



ITEM TYPE

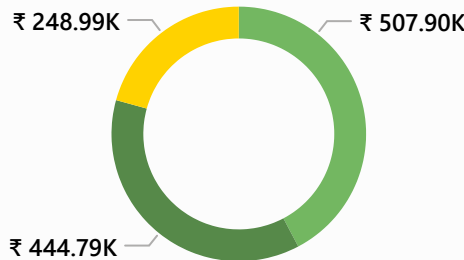


OUTLET ESTABLISHMENT

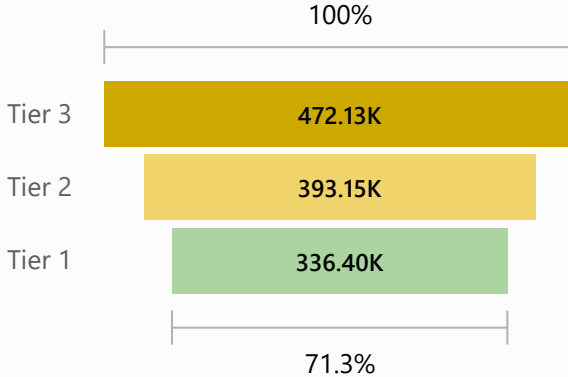


OUTLET SIZE

Medium Small High



OUTLET LOCATION



OUTLET TYPE

| Outlet Type | Total Sales | No of Items | Average Sales | Avg Rating | Item Visibility |
|-------------------|-------------|-------------|---------------|------------|-----------------|
| Supermarket Type2 | ₹ 131.48K | 928 | ₹ 142 | 4 | 0.06 |
| Grocery Store | ₹ 151.94K | 1083 | ₹ 140 | 4 | 0.10 |
| Supermarket Type1 | ₹ 787.55K | 5577 | ₹ 141 | 4 | 0.06 |
| Supermarket Type3 | ₹ 130.71K | 935 | ₹ 140 | 4 | 0.06 |