

SHAFTS AND GRIPS: WOODS/HYBRIDS

Creating your dream wood set doesn't stop with choosing the right club. Select premium shafts and grips and build a set that's perfectly customised to your game.

DRIVER/WOOD SHAFTS AVAILABLE

COMPANY	MODEL	FLEXES	UPCHARGE
Miyazaki	Codex Kori 7	S (70g), X (72,5g)	-
Miyazaki	Codex Mizu 5	R (51,5g), SR (52,5g), S (54,5g)	-
Miyazaki	Codex Kiri 4	A (48g), R (48,5g), S (50g)	-
Miyazaki	Codex Kiri CB 6	R (67g), S (69g)	-
Miyazaki	Codex Mizore 6	X (65g)	-
Miyazaki	C Kua	L (46g)	-
True Temper	Project X Hzdus Smoke Black 60	5.5 (59g), 6.0 (59g), 6.5 (61g)	-
True Temper	Project X Evenflow Riptide	5.5 (53g), 6.0 (53g)	-
Mitsubishi	Diamana ZX 50	R (47,5g), S (51,5g)	-
Mitsubishi	Tensei CK Pro Blue 60 (whilst stocks last)	R (60g), S (64g), X (68g)	Yes
Mitsubishi	Tensei CK Pro Blue 70 (whilst stocks last)	S (73g), X (77g)	Yes
Aldila	NV 2KV 65 Orange (whilst stocks last)	R (63g), S (65g), X (68g)	Yes
Aldila	Rogue Black 60 (whilst stocks last)	R (66g), S (68g)	Yes
Aldila	Rogue Black 70 (whilst stocks last)	R (71g), S (74g), X (75g)	Yes
Aldila	Rogue Black 80 (whilst stocks last)	S (85g), X (86g)	Yes
Graphite Design	Tour AD DI-60	S (66g)	Yes
Graphite Design	Tour AD DI-70	X (76g)	Yes
Fujikura	Motore Speeder Evoloution 661 (whilst stocks last)	X (68,5g)	Yes
Oban	Devotion 6 (whilst stocks last)	S (67g), X (68g)	Yes

HYBRID SHAFTS AVAILABLE

COMPANY	MODEL	FLEXES	UPCHARGE
Miyazaki	Codex HB 7	R (69g), S (71g)	-
Mitsubishi	Diamana ZX Hyb	R (55g), S (57g)	-
Miyazaki	C Kua	L (49,5g)	-
True Temper	Project X Hzdus Smoke Black 80	5.5 (80g), 6.0 (81g), 6.5 (83g)	-
True Temper	Project X Evenflow Riptide	5.5 (88g), 6.0 (88g)	-
Mitsubishi	Tensei CK Pro Blue 70	R (69g), S (72g)	Yes
Mitsubishi	Tensei CK Pro Blue 80	X (86g)	Yes
Aldila	Rogue Black 85	R (86g), S (88g)	Yes
Graphite Design	Tour AD DI-85	S (86g), X (88g)	Yes
UST Mamiya	UST Recoil 450 ESX	F1 (L) (54g)	Yes
UST Mamiya	UST Recoil 460 ESX	F2 (A) (66g)	Yes

Subject to availability. Other options may be available. Contact our custom fit department for the latest offering - 01420 541709

GRIPS AVAILABLE AT NO UPCHARGE

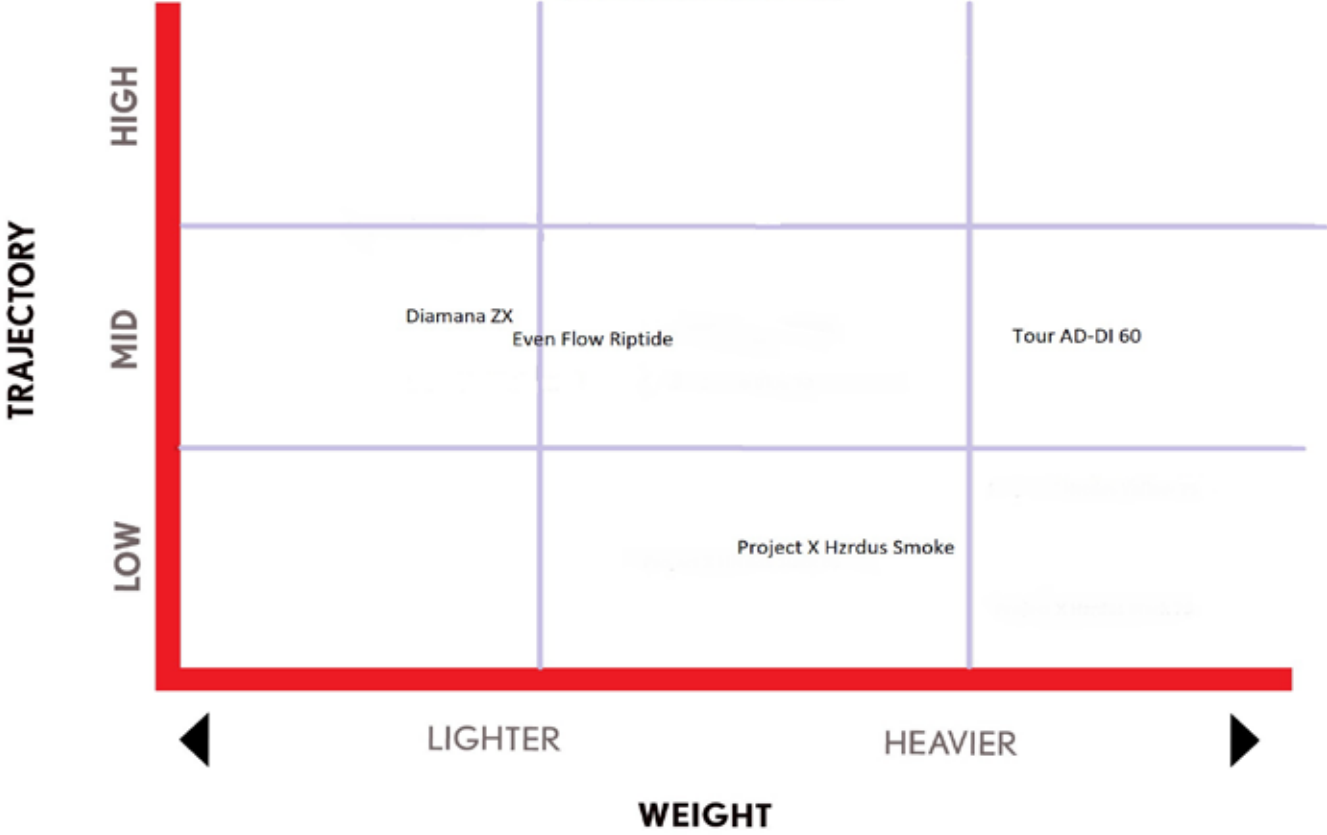
COMPANY	SIZE	WEIGHT (G)
Tour Velvet 360	Standard	50
Tour Velvet 58R	Standard	51
Tour Velvet 60R	Standard	51
Tour Velvet Midsize	Midsize	53.5
Tour Velvet Jumbo	Jumbo	61
Tour Velvet Ribbed 58R	Standard	61
Tour Velvet Full Cord 58R	Standard	52
Tour Velvet Full Cord 60R	Standard	52
New Decade Multi-Compound Black/Black	Standard	46
New Decade Multi-Compound Black/White	Standard	46
New Decade Multi-Compound Black/Blue	Standard	46
New Decade Multi-Compound Black/Red	Standard	46
New Decade Multi-Compound Black/Red Midsize	Midsize	59
New Decade Multi-Compound Black/Blue Midsize	Midsize	59
New Decade Multi-Compound Black/White Midsize	Midsize	59
Multi-Compound MCC Plus 4 Blue	Standard	52
Multi-Compound MCC Plus 4 Red	Standard	52
Multi-Compound MCC Plus 4 Grey	Standard	52
Multi-Compound MCC Black/White Align	Standard	51

Subject to availability. Other options may be available. Contact our custom fit department for the latest offering - 01420 541709

SHAFT PERFORMANCE

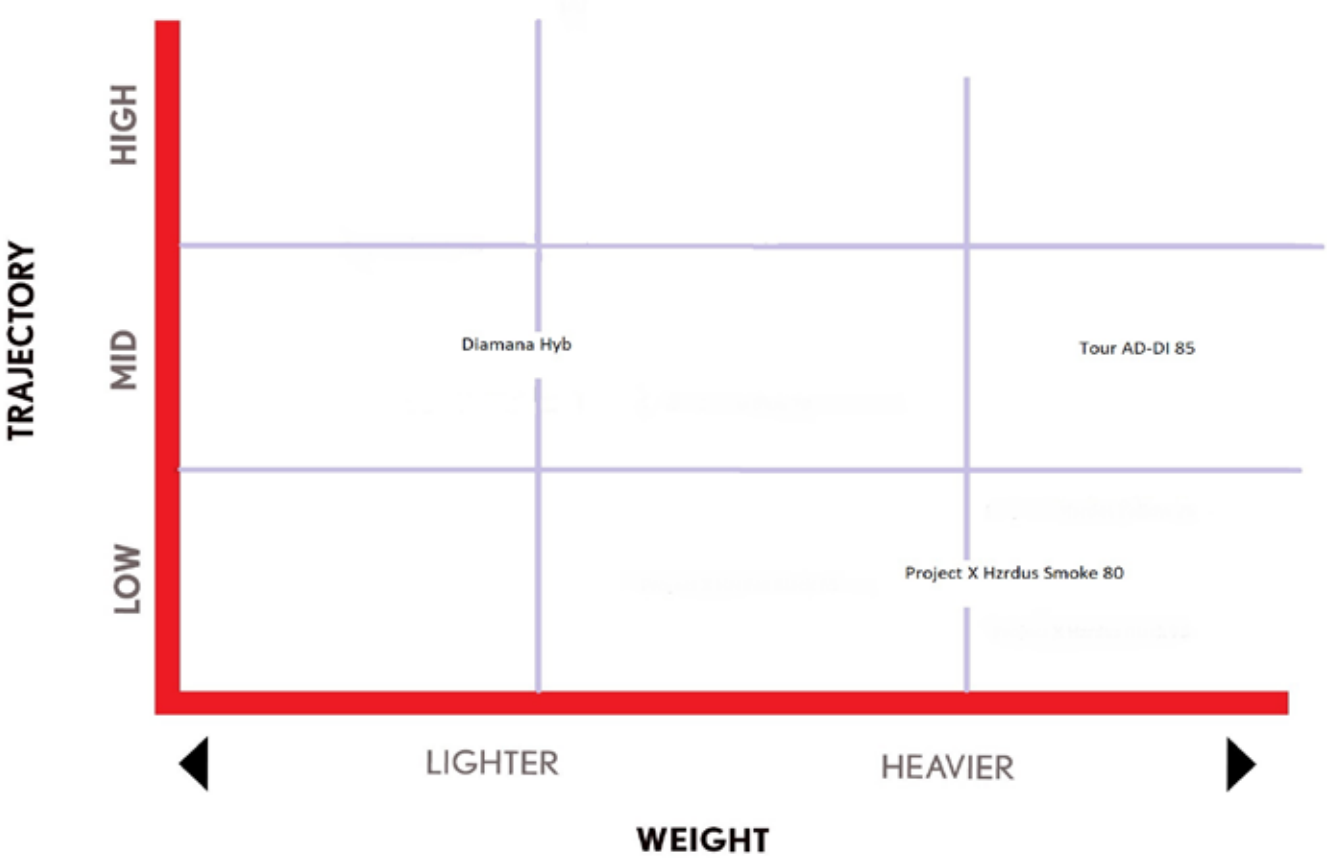
Wood Shaft Performance

(All shafts shown are stiff flex)



Hybrid Shaft Performance

(All Shafts Shown Are Stiff Flex)



ADJUSTABILITY GUIDE

ZX5 ADJUSTABLE WEIGHTS

ZX5 comes equipped with one 8g sole weight. To adjust swing weight, swap the sole weight with any of the additional available weights.

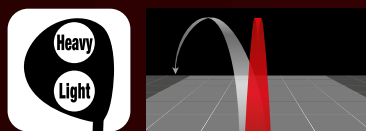
SWING WEIGHT ADJUSTMENT



ZX7 ADJUSTABLE WEIGHTS

The ZX7 driver comes equipped with one 4g and one 8g sole weight. To produce a draw shape, place the 8g weight in the heel position and the 4g weight in the toe. To produce a fade shape, place the 8g weight in the toe position and the 4g weight in the heel.

DRAW SHAPE ADJUSTMENT



FADE SHAPE ADJUSTMENT



ADJUSTABLE HOSELS

Both ZX5 and ZX7 put you in control with adjustable hosels that let you tune face angle, lie angle, and loft until you've found the perfect combination of each.

	①	②	③	④	⑤	⑥	⑦	⑧	⑨	⑩	⑪	⑫
Position	Initial											
Loft	STD LOFT Standard loft ±0°	+0.5°	+1.0°	+1.0°	+1.0°	+0.5°	STD FL Standard Flat ±0°	-0.5°	-1.0°	-1.0°	-1.0°	-0.5°
Face positioning	Straight face ±0°			Closed face +2.0°			Straight face ±0°			Open face -2.0°		
Lie angle	Standard ±0°			Moderate Flat -1.0°			Flat -2.0°			Moderate Flat -1.0°		

ADJUSTABLE TOE
WEIGHT (8g)

UNIVERSAL
SCREW

ADJUSTABLE HEEL
WEIGHT (4g)

ADJUSTABLE
HOSEL SLEEVE

UNIVERSAL
SCREW

ADJUSTABLE
REAR WEIGHT (8g)

ADJUSTABLE
HOSEL SLEEVE

Additional weights available for purchase.



Universal torque
wrench included.

Star-shaped
TORX(T25) tip.



SHAFTS AND GRIPS:

IRONS

Creating your dream iron set doesn't stop with choosing the right club. Select premium shafts and grips and build a set that's perfectly customized to your game.

SHAFTS AVAILABLE

COMPANY	MODEL	FLEXES	UPCHARGE
Mitsubishi	Diamana ZX	R (61g), S (64.5g)	-
Mitsubishi	Diamana ZX UTI	R (58.5g), S (61g)	-
Miyazaki	Codex	R (83g), S (85g)	-
Miyazaki	Codex UTI 7	R (73g), S (75g)	-
Miyazaki	C Kua	R (47g)	-
Nippon	NS Pro Modus3 105	R (103g), S (106.5g), X (112g)	-
Nippon	NS Pro Modus3 120	R (111g), S (114g), X (120g)	-
Nippon	NS Pro Modus3 130	R (121g), S (124g), X (129g)	-
Nippon	NS Pro Modus3 105 DST	R (105g), S (109g)	-
Nippon	Zelos 8	R (84g), S (87g)	-
Nippon	NS Pro 950 GH NEO	R (94.5g), S (98g)	-
Nippon	NS Pro 980 DST	R (98g), S (102g)	-
True Temper	Dynamic Gold Tour Issue S400	S (132g)	Yes
True Temper	Dynamic Gold Tour Issue X100	X (130g)	Yes
True Temper	Dynamic Gold XP 95	R (93g), S (95g)	-
KBS	Tour	R (110g), S (120g), X (130g)	-
KBS	Tour 90	R (95g), S (102g)	-
KBS	S-Taper	R (110g), S (120g), X (130g)	Yes
True Temper	Project X	5.5 (115g), 6.0 (120g), 6.5 (125g)	Yes
True Temper	Project X LZ	5.0 (110g), 5.5 (115g), 6.0 (120g), 6.5 (125g)	Yes
Aerotech	Steel Fibre i95	R (95g), S (95g)	Yes
UST	Recoil 95 F3/F4/F5	R, S, X (91-96g)	Yes
UST	Recoil 450 ESX F1	L (52g)	Yes
UST	Recoil 760 ES SW F2/F3	A (68g), R (70g)	-
UST	Recoil 760 ES SW F4	S (87g)	-

Subject to availability. Other options may be available. Contact our custom fit department for the latest offering - 01420 541709

GRIPS AVAILABLE AT NO UPCHARGE

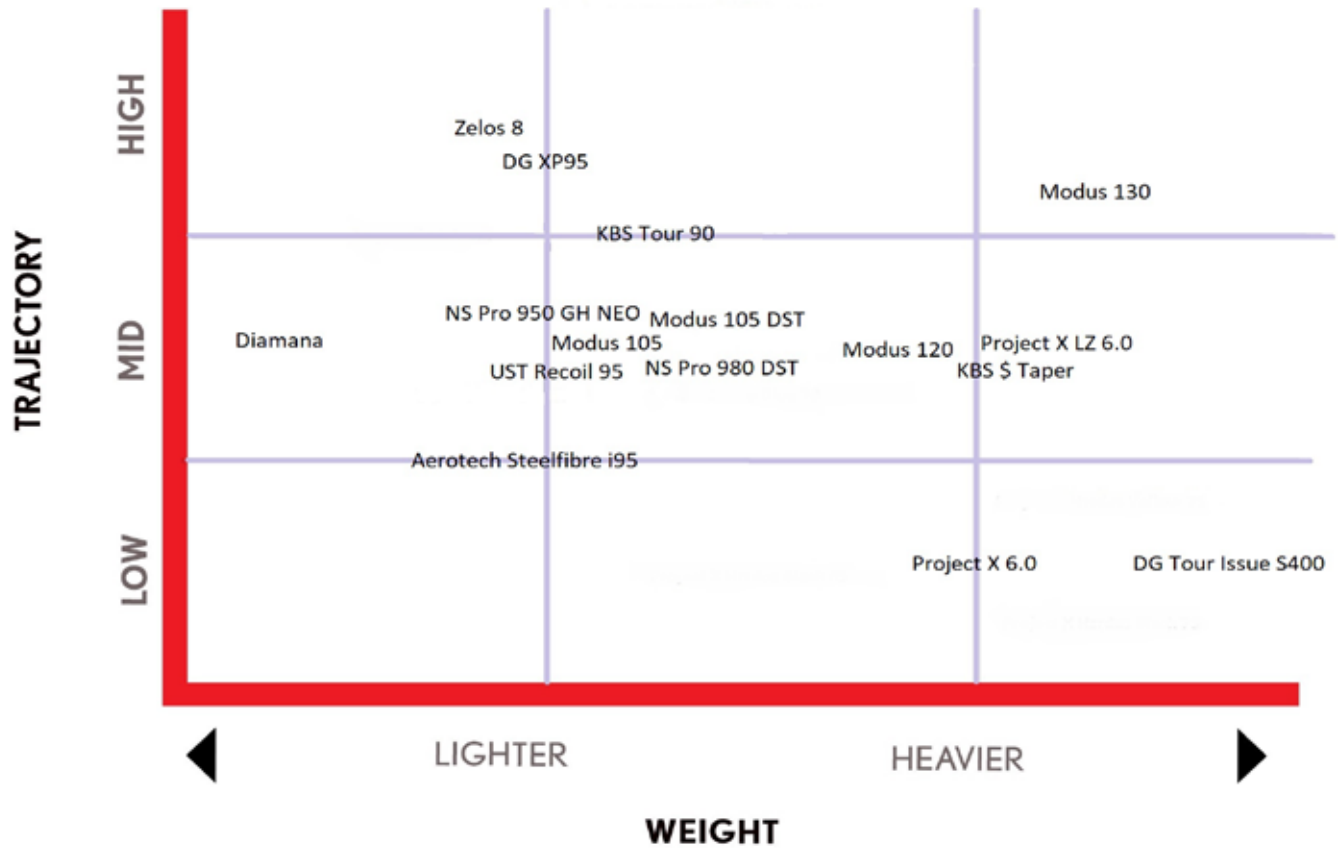
COMPANY	SIZE	WEIGHT (G)
Tour Velvet 360	Standard	50
Tour Velvet 58R	Standard	51
Tour Velvet 60R	Standard	51
Tour Velvet Midsize	Midsize	53.5
Tour Velvet Jumbo	Jumbo	61
Tour Velvet Ribbed 58R	Standard	61
Tour Velvet Full Cord 58R	Standard	52
Tour Velvet Full Cord 60R	Standard	52
New Decade Multi-Compound Black/Black	Standard	46
New Decade Multi-Compound Black/White	Standard	46
New Decade Multi-Compound Black/Blue	Standard	46
New Decade Multi-Compound Black/Red	Standard	46
New Decade Multi-Compound Black/Red Midsize	Midsize	59
New Decade Multi-Compound Black/Blue Midsize	Midsize	59
New Decade Multi-Compound Black/White Midsize	Midsize	59
Multi-Compound MCC Plus 4 Blue	Standard	52
Multi-Compound MCC Plus 4 Red	Standard	52
Multi-Compound MCC Plus 4 Grey	Standard	52
Multi-Compound MCC Black/White Align	Standard	51

Subject to availability. Other options may be available. Contact our custom fit department for the latest offering - 01420 541709

SHAFT PERFORMANCE

Utility Shaft Performance

(All Shafts Shown Are Stiff Flex)



Iron Shaft Performance

(All Shafts Shown Are Stiff Flex)

