



# SALES REPORT

21K

Total order

817.86K

Total revenue

38.31

Avg. order val

50K

Total pizza sold

2.32

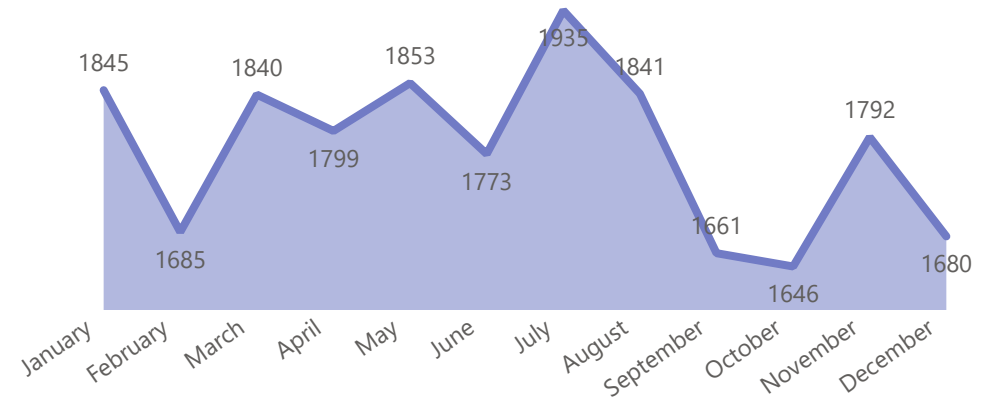
Avg. pizzas per order

Daily trend of Orders

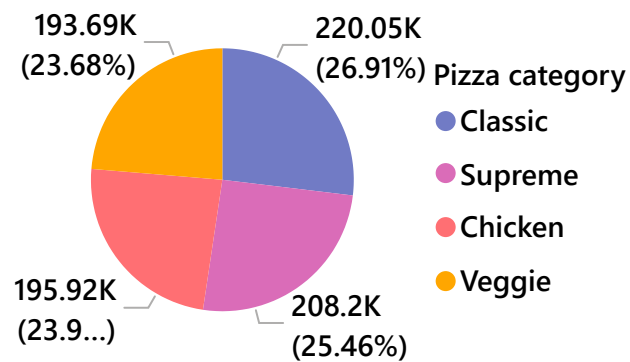
Total order 2K 4K



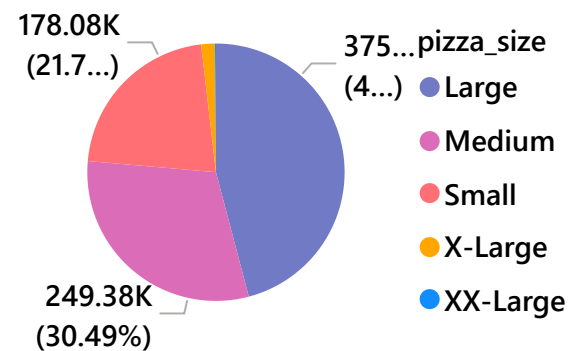
Monthly trend of orders



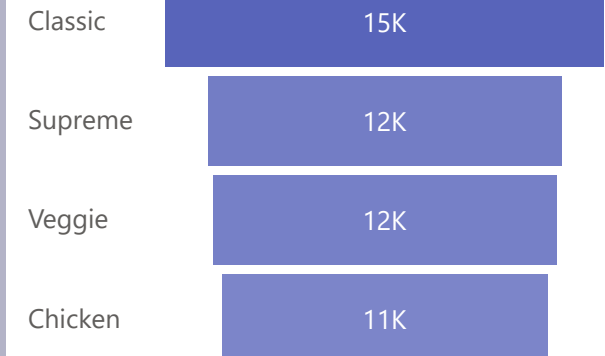
% of sales by category



% of sales by size



Pizza sales by category



Home

Summary



# SALES REPORT

21K

Total order

817.86K

Total revenue

38.31

Avg. order val

50K

Total pizza sold

2.32

Avg. pizzas per order

Home

Summary


## Top 5 Pizza acc. to revenue

Total revenue 34.00K 44.00K




## Top 5 Pizza by Quantity

Count of quantity 2.30K 2.50K



## Top 5 Pizza by order

Total revenue 2.10K 2.50K



## Top 5 Pizza acc. to revenue

Total revenue 34.00K 44.00K



## Bottom 5 Pizza by Quantity

Count of quantity 460 997



## Bottom 5 Pizza by orders

Total revenue 2.10K 2.50K

