

BANK LOAN REPORT | SUMMARY



Total Transactions

38.6K

MTD

4.3K

MOM

6.9%

Total Funded amount

\$435.8M

MTD

54M

MOM

13%

Total amount received

\$473.1M

MTD

58.1M

MOM

15.8%

Avg interest rate

12.05%

MTD

12.4%

MOM

3.47%

Avg DTI

13.3%

MTD

13.7%

MOM

2.7%

Summary

Overview

Details

State

All

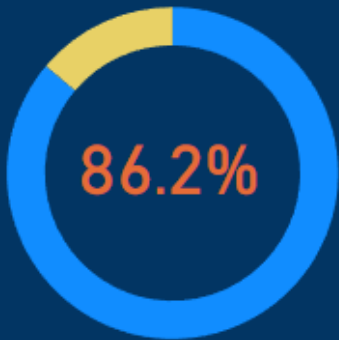
Grade

All

Purpose

All

Good loan issued



Good loan applications

33K

Good loan funded amount

\$370.2M

Good loan received

\$435.8M

Bad loan issued



Bad loan applications

5K

bad loan funded amount

\$65.5M

Bad loan received amount

\$37.3M

Loan status

loan status	Total_applications	Total funded amount	Total amount received	MTD funded amount	MTD received amount	Avg interest rate	Avg DTI
Fully Paid	32145	\$35,13,58,350.0	\$41,15,86,256.0	41302025	47815851.0	11.64%	13.2%
Charged Off	5333	\$6,55,32,225.0	\$3,72,84,763.0	8732775	5324211.0	13.88%	14.0%
Current	1098	\$1,88,66,500.0	\$2,41,99,914.0	3946625	4934318.0	15.10%	14.7%
Total	38576	\$43,57,57,075.0	\$47,30,70,933.0	53981425	58074380.0	12.05%	13.3%

BANK LOAN REPORT | OVERVIEW



Summary

Overview

Details

Select measure

Total_applic... ▾

State

All ▾

Grade

All ▾

Purpose

All ▾

Total Transactions

38.6K

MTD

4.3K

MOM

6.9%

Total Funded amount

\$435.8M

MTD

54M

MOM

13%

Total amount received

\$473.1M

MTD

58.1M

MOM

15.8%

Avg interest rate

12.05%

MTD

12.4%

MOM

3.47%

Avg DTI

13.3%

MTD

13.7%

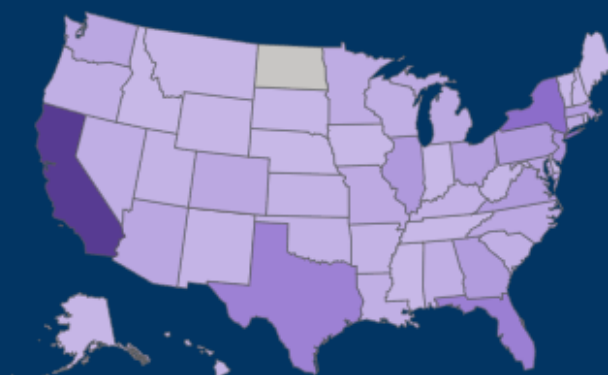
MOM

2.7%

Total_applications by Month

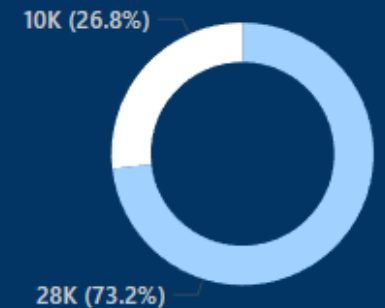


Count of address_state by Total_applications by State

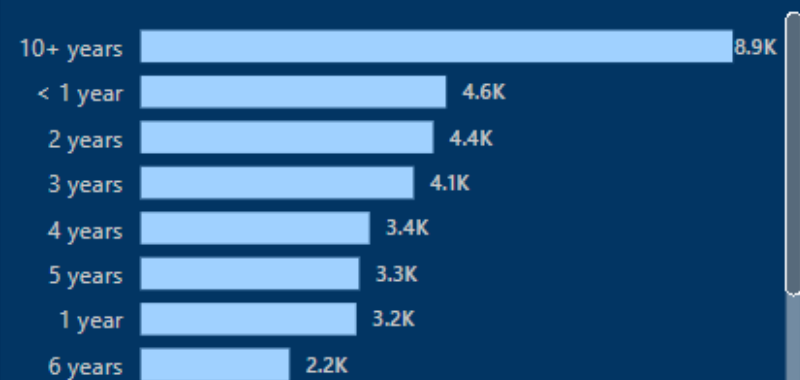


Total_applications by term

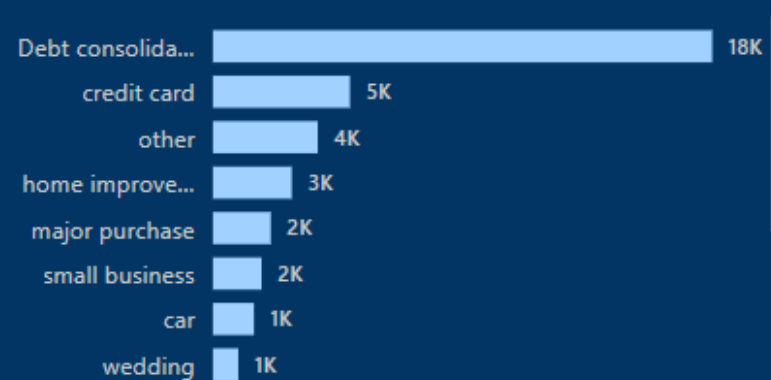
term ● 36 months ● 60 months



Total_applications by emp_length



Total_applications by purpose



Total_applications by Home ownership





BANK LOAN REPORT | DETAILS

Summary

Total Transactions

38.6K

MTD

4.3K

MOM

6.9%

Total Funded amount

\$435.8M

MTD

54M

MOM

13%

Total amount received

\$473.1M

MTD

58.1M

MOM

15.8%

Avg interest rate

12.05%

MTD

12.4%

MOM

3.47%

Avg DTI

13.3%

MTD

13.7%

MOM

2.7%

Overview

Details

Select measure

Total_applic... ▾

State

All ▾

Grade

All ▾

Purpose

All ▾

id	Purpose	Home Ownership	Grade	Sub grade	Issue date	Funded amount	Int_rate	Installment	Amount received
54734	Debt consolidation	RENT	B	B4	09 August 2021	\$25,000.0	0.12	829.10	\$29,330.0
55742	credit card	RENT	B	B5	08 May 2021	\$7,000.0	0.11	228.22	\$8,216.0
57245	Debt consolidation	OWN	C	C2	10 March 2021	\$1,200.0	0.13	40.50	\$1,458.0
57416	Debt consolidation	RENT	C	C3	09 November 2021	\$10,800.0	0.14	366.86	\$13,208.0
58915	Debt consolidation	RENT	B	B3	08 April 2021	\$7,500.0	0.10	162.34	\$5,844.0
59006	credit card	MORTGAGE	C	C5	09 September 2021	\$3,000.0	0.14	102.92	\$3,705.0
61390	credit card	MORTGAGE	A	A5	10 February 2021	\$4,000.0	0.08	125.13	\$4,452.0
61419	Debt consolidation	RENT	D	D2	10 February 2021	\$5,600.0	0.15	194.02	\$6,475.0
62102	Debt consolidation	RENT	B	B1	10 April 2021	\$3,200.0	0.10	103.08	\$3,414.0
65426	car	MORTGAGE	B	B1	09 August 2021	\$4,000.0	0.11	131.22	\$2,755.0
65640	home improvement	MORTGAGE	C	C2	08 May 2021	\$5,000.0	0.11	87.19	\$3,154.0
66431	Debt consolidation	RENT	B	B5	09 February 2021	\$2,525.0	0.12	84.12	\$3,028.0
66749	Debt consolidation	MORTGAGE	C	C4	08 December 2021	\$10,625.0	0.13	360.43	\$12,975.0
66943	Debt consolidation	RENT	B	B4	10 August 2021	\$2,800.0	0.11	61.57	\$3,144.0
66964	Debt consolidation	MORTGAGE	D	D3	08 June 2021	\$7,500.0	0.13	253.58	\$9,129.0
67503	Debt consolidation	MORTGAGE	A	A4	09 October 2021	\$10,000.0	0.09	316.11	\$11,280.0