


My Assignment

ASSIGNMENT

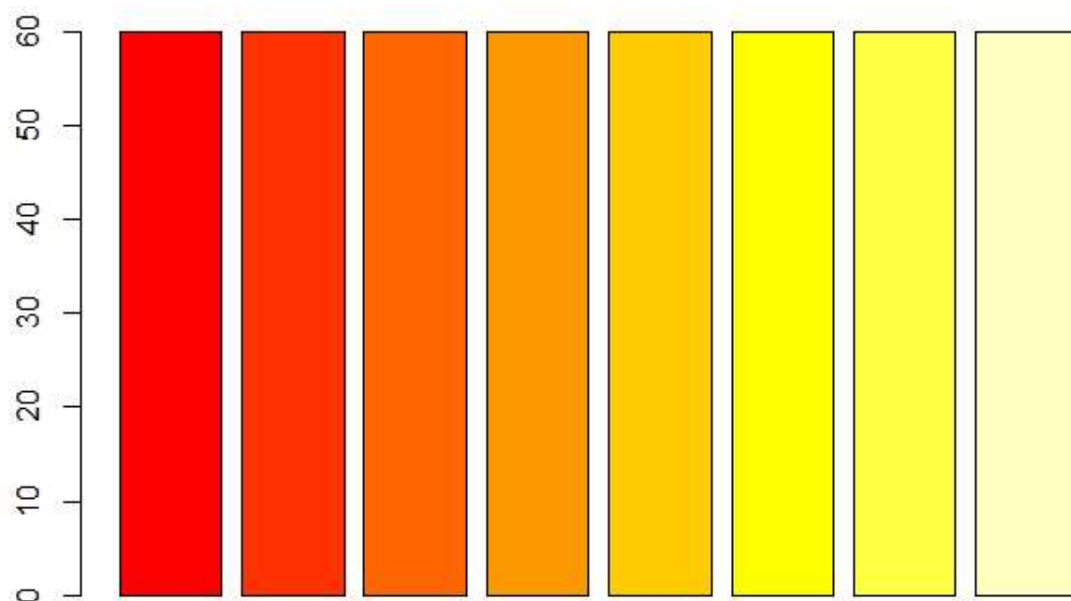
TASK ONE

```
x = rep(50, 5)
barplot(x, col = topo.colors(5, alpha = 1))
```



TASK TWO


```
x2 <- rep(60, 8)
barplot(x2, col = heat.colors(8))
```



TASK THREE

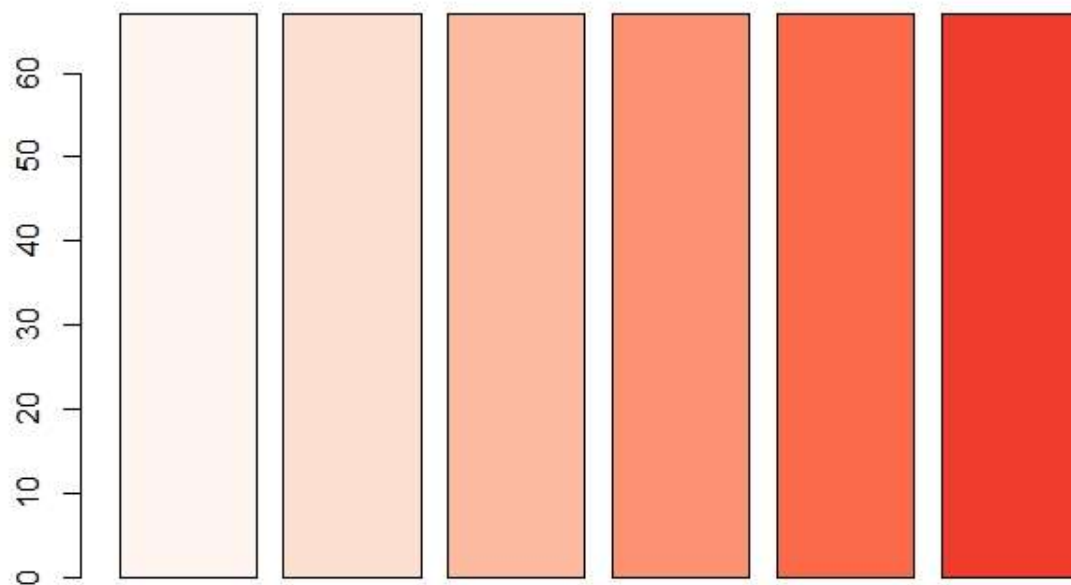
TASK FOUR

```
require(RColorBrewer)
A <- rep(65, 7)
barplot(x, col = palette("R3"))
```



TASK FIVE

```
B <- rep(67, 6)
barplot(B, col = brewer.pal(8, "Reds"))
```



TASK SIX

```
#### TASK THREE
#display.brewer.pal(9, "PuOr")
B <- rep(50,9)
barplot(B, col = brewer.pal(9, "PuOr"))
```

