


















RICHMOND ENGLISH

LANGUAGE INSTITUTE

A Say. Then circle the beginning sound.

1. 	g h i	2. 	j k l	3. 	h i j
4. 	g h i	5. 	j k l	6. 	h i j
7. 	g h i	8. 	j k l	9. 	h i j

B Say and match.


1. G •	•  •	• h
2. H •	•  •	• j
3. I •	•  •	• g
4. J •	•  •	• k
5. K •	•  •	• i
6. L •	•  •	• l



RICHMOND ENGLISH

LANGUAGE INSTITUTE

C Write, say, and connect in G-H-I order.



D Say and write.

1.



Writing box for word 1.

2.



Writing box for word 2.

3.



Writing box for word 3.

4.



Writing box for word 4.

5.



Writing box for word 5.

6.



Writing box for word 6.