





















RICHMOND ENGLISH

LANGUAGE INSTITUTE

A Say. Then circle the beginning sound.

1.  a b c	2.  a b c	3.  a b c
4.  a b c	5.  a b c	6.  a b c
7.  a b c	8.  a b c	9.  a b c

B Trace and match.

1. 	  	
2. 		
3. 		

Tracing lines connect the letters to the objects: A to ant, B to bed, C to cup.



RICHMOND ENGLISH
LANGUAGE INSTITUTE

