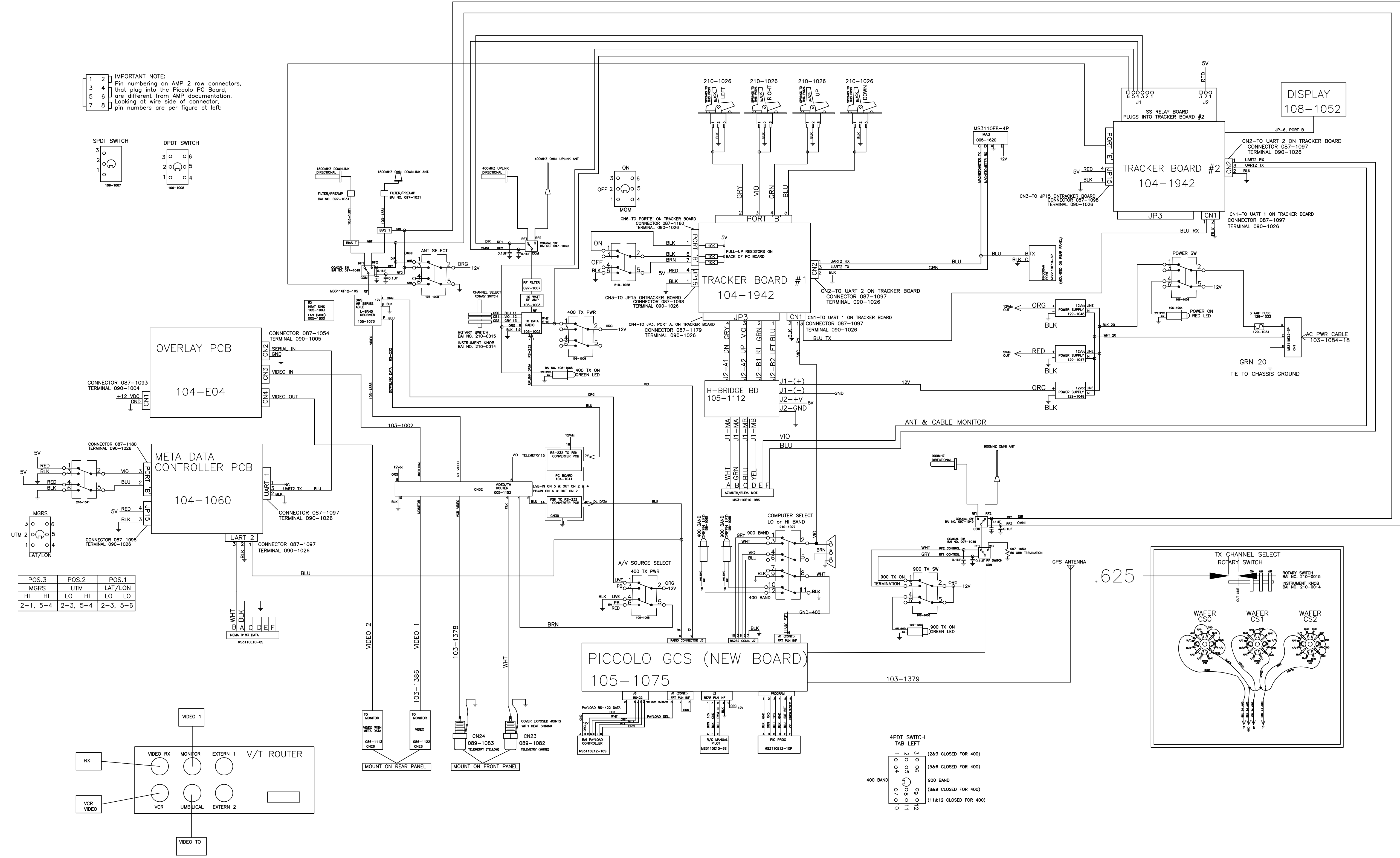
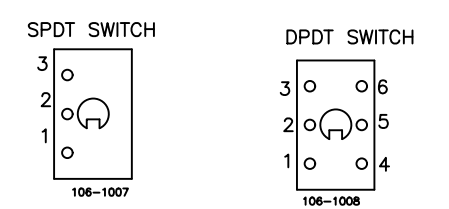
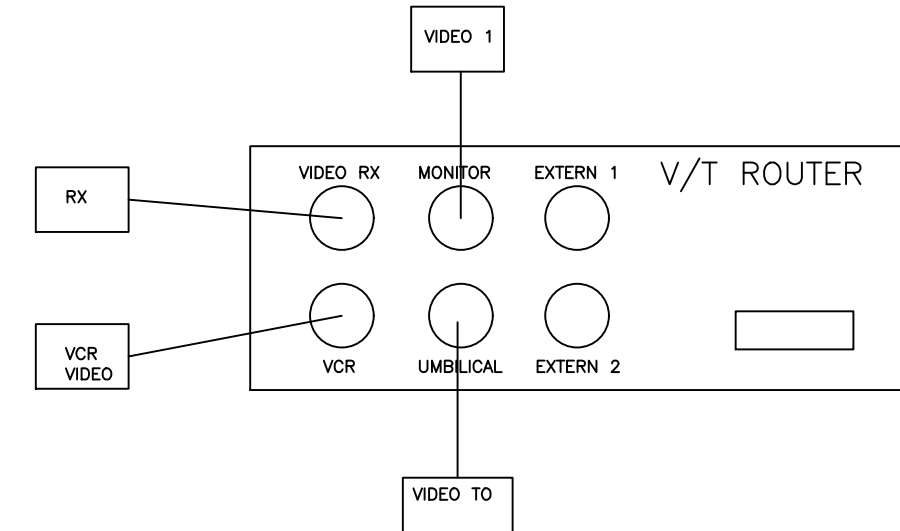


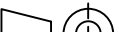
No.	003-1046	REV	2
REVISIONS			
ZONE	REV	DESCRIPTION	DATE
	2	POWER TO PICCOLE WAS ON PIN 6 ON J2	8/11/05

IMPORTANT NOTE:
Pin numbering on AMP 2 row connectors, that plug into the Piccolo PC Board, are different from AMP documentation. Looking at wire side of connector, pin numbers are per figure at left:



POS.3	POS.2	POS.1
MGRS	UTM	LAT/LON
2-1, 5-4	2-3, 5-4	2-3, 5-6



INTERPRET DIMENSIONS AND TOLERANCES IN INCHES UNLESS OTHERWISE SPECIFIED. DIMENSIONS ARE IN INCHES, DO NOT SCALE.			CONTR NO.		BAI AEROSYSTEMS, INC. 9040 GLEBE PARK RD., P.O. BOX 1600 EASTON, MARYLAND 21601 PH: 410/820-7500 FAX 410/820-8500		
			DATE 2/20/05				
TOLERANCES:			DRAWN BY: R. BINAS		DRAWING NAME BLOCK DIAGRAM PICCOLO GCS GEN 3		
2 PLACE3 PLACEANGLES			CHECKED BY:				
±.01±.005±0.5			APPROVED BY				
THIRD ANGLE PROJECTION 							
					SIZECAGE CODENo.		
					D0A9N8003-1046		
					SCALENTS		
					SHEET 1 OF 1REV 2		