



COVID DASHBOARD

Covid Start at January 1, 2020
and End at April 30, 2021

Months
To April 2021

Summary for All Country

Total Cases Infected
150.57M

Total Deaths
3,180.21K

Deaths per Infection
2.97 %

Covid happening
485 days

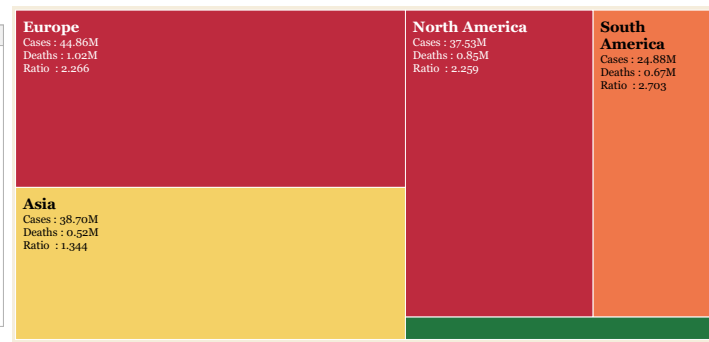
All Country Search

All

Top Country by Infected and Deaths

Location	Total cases Infected	Total Deaths	Deaths per Infection	Case per Population
United S..	32.35M	576.23K	2.46 %	9.77 %
India	19.16M	211.85K	1.66 %	1.39 %
Brazil	14.66M	403.78K	3.11 %	6.90 %
France	5.68M	104.68K	6.13 %	8.33 %
Russia	4.75M	108.29K	2.19 %	3.26 %
United Ki..	4.43M	127.78K	6.28 %	6.53 %
Italy	4.02M	120.81K	6.29 %	6.65 %
Turkey	4.00M	40.13K	2.02 %	4.74 %
Spain	3.52M	78.22K	7.03 %	7.54 %
Germany	3.41M	83.10K	3.43 %	4.06 %
Argentina	2.98M	63.87K	2.56 %	6.59 %
Colombia	2.86M	73.72K	2.91 %	5.62 %
Poland	2.79M	67.50K	2.87 %	7.38 %
Iran	2.50M	71.76K	4.53 %	2.98 %

Deaths per cases by continent



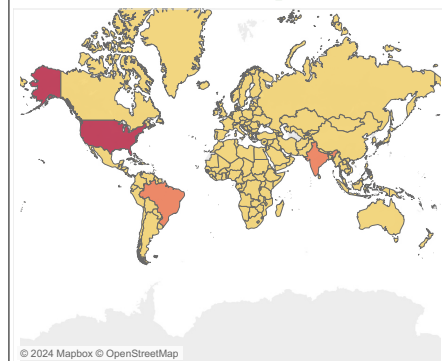
Continent

All

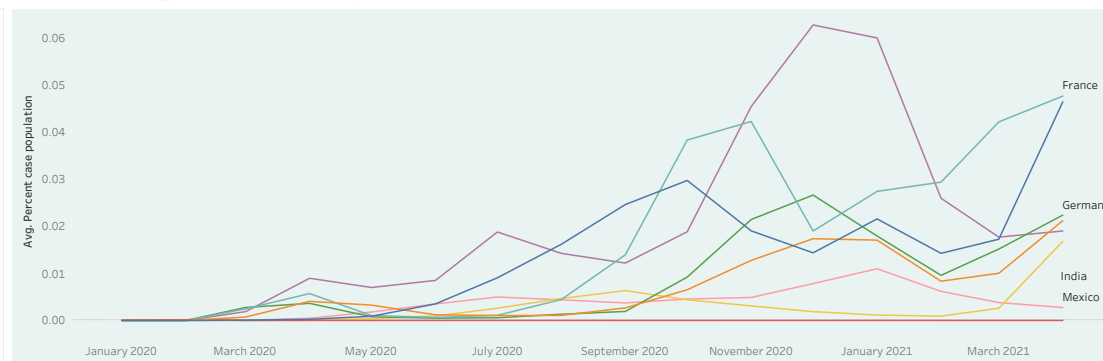
Country Hot pick

- ☒ Argentina
- ☒ Brazil
- ☒ Canada
- ☒ China
- ☒ France
- ☒ Germany
- ☒ India
- ☒ Japan
- ☒ Peru
- ☒ United States
- ☒ Vietnam

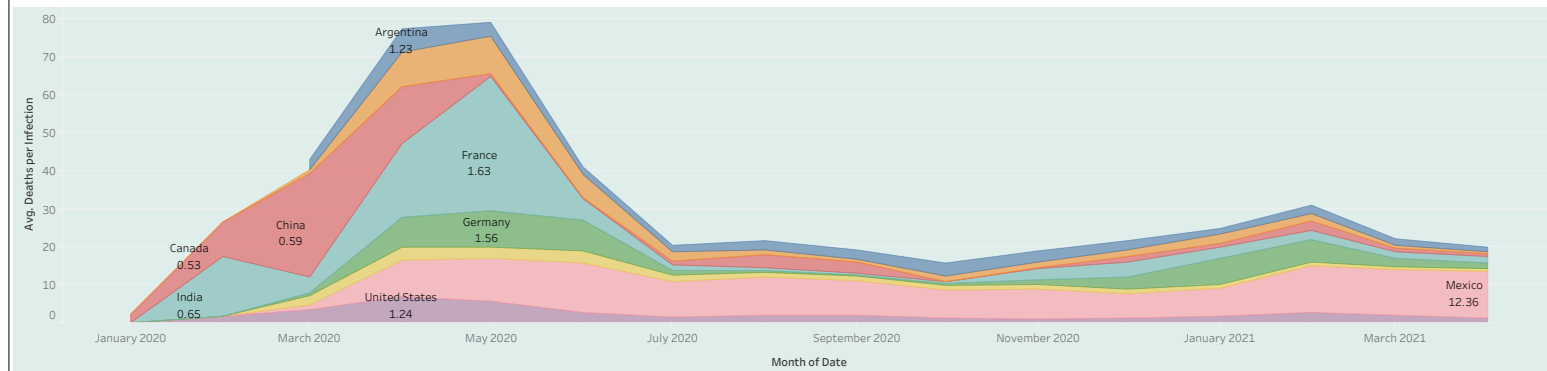
Total Cases infected Per Population



The Ratio of Population Infection by Months



Ratio of Deaths per Infection by months



Ratio of Vaccination population

