

# Customer Churn Dashboard

Gender  
All

Dependents  
All

Partner  
All

1869

Customer at risk

7043

Total customers

3632

# of AdminTickets

2955

# of Tech Tickets

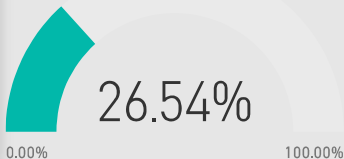
\$16.1M

Total Charges

\$64.76

Avg. Monthly Charges

Churn rate(%)



## Services Offered

90.9%

PhoneService(%)

43.8%

StreamingMovies(%)

43.6%

StreamingTV(%)

29.2%

DeviceProtection(%)

28.0%

OnlineBackup (%)

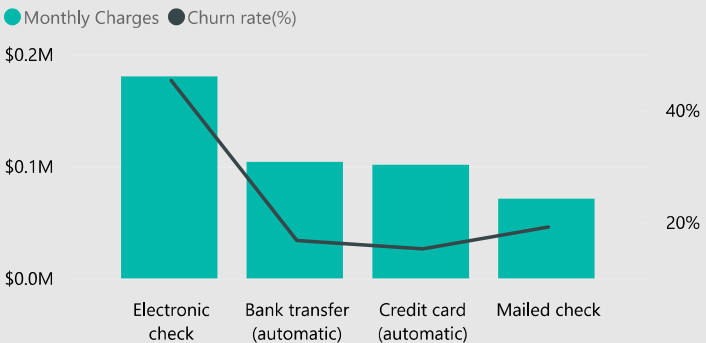
16.6%

TechSupport(%)

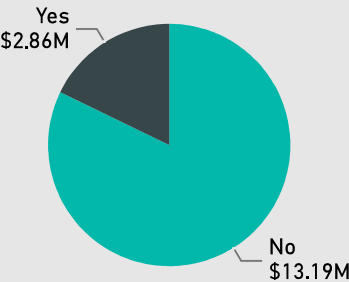
15.8%

OnlineSecurity(%)

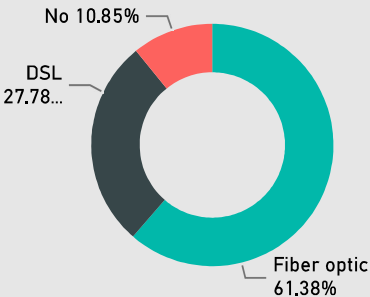
Churns by Payment Method



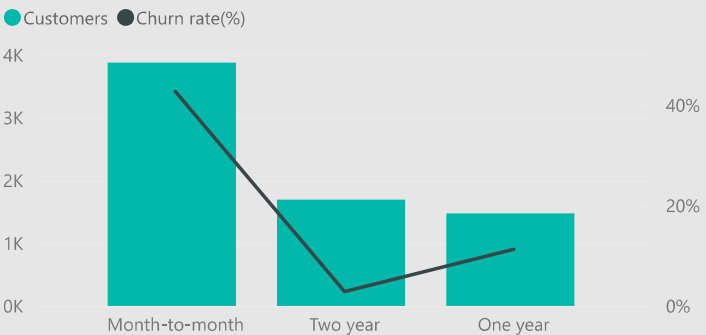
Sum of Total Charges by Churn



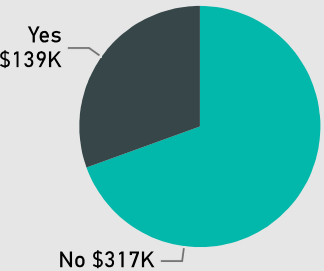
Churn rate by Internet Service



Churns by Contract



Sum of Monthly Charges by Churn



Monthly Charges by Internet Service

