

# Retail Transaction Dashboard

payment\_method    category    Select date range

Revenue  
**\$8.69B**

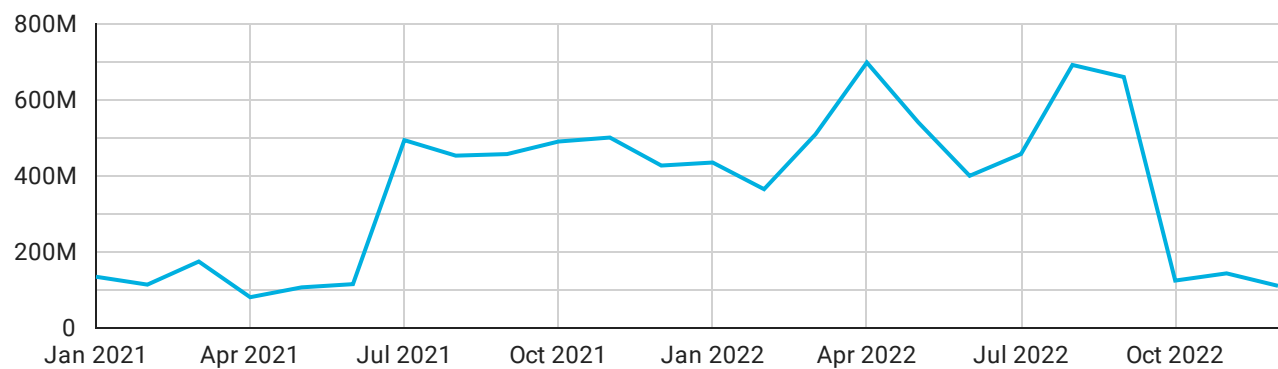
Customer  
4.0K

Profit  
**\$2.03B**

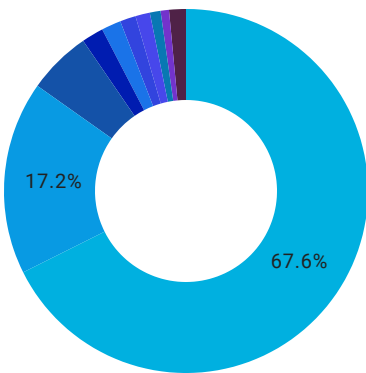
Discount  
**\$33.83M**

Quantity  
13.6K

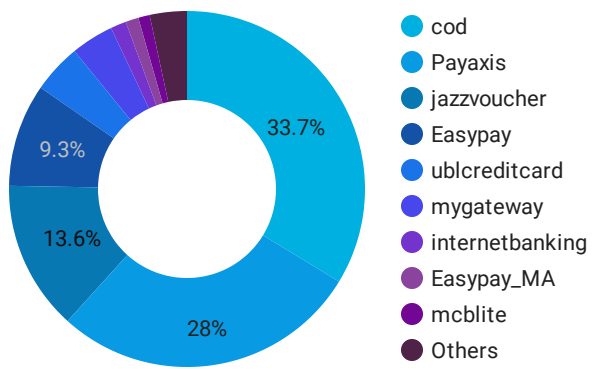
## Sales Trend



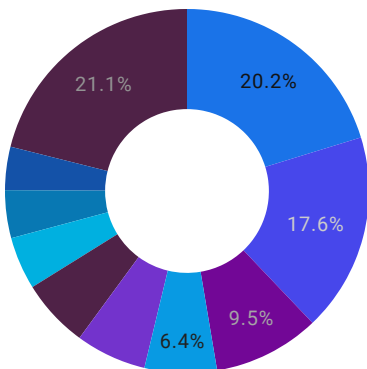
## Transaction per Payment



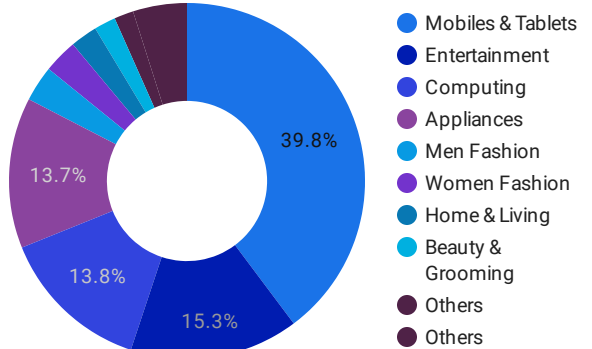
## Total Sales per Payment



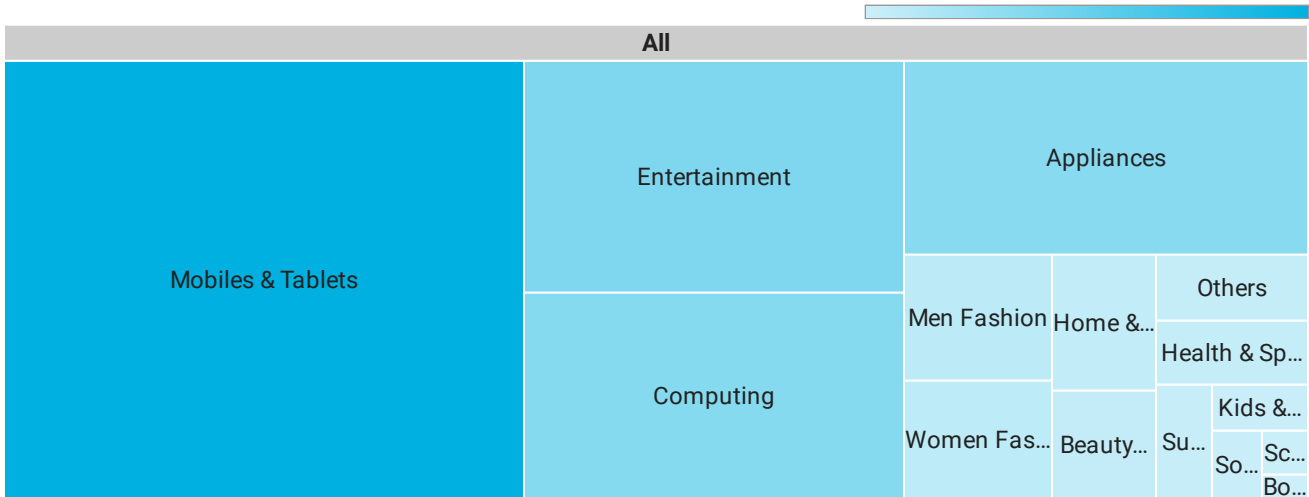
## Transaction per Category



## Total Sales per Category



### Discount Amount per Category



## Product Summary

	Product Name	Revenue ▾	Qty	Discount	Profit
1.	IDROID_BALRX7-Gold	1,037,504,000	2,000	0	132,240,000
2.	samsungGALAXY S-7 EDGE 32GB LTE	188,106,238	41	440,800	21,687,360
3.	MACBOOK PRO 15-INCH 2.2GHZ QuadCore i7	177,190,000	13	0	63,788,400
4.	iphone_7-128GB-wof-Matt Black	130,456,732	23	58,000	16,720,356
5.	Apple iPhone 6S Plus 16GB Silver	129,997,720	26	0	24,619,608
6.	iphone_7-128GB-wof-Jet Black	118,927,086	21	0	20,374,704
7.	samsung_K6000 49	103,887,280	20	0	27,815,640

1 - 100 / 3202



## Customer Summary

	customer_id	Revenue ▾	Qty	Discount	Profit
1.	C206125L	520,122,250	1,010	0	66,519,620
2.	C460487L	518,752,000	1,000	0	66,120,000
3.	C378684L	122,152,408	33	0	31,572,474
4.	C492850L	114,752,710	47	440,800	29,353,162
5.	C374672L	109,412,998	71	0	26,888,858
6.	C200115L	102,398,478	33	0	24,867,442
7.	C781213L	86,534,202	36	0	20,157,146

1 - 100 / 3998

