

## Current Technology Usage

## Future Technology Trend

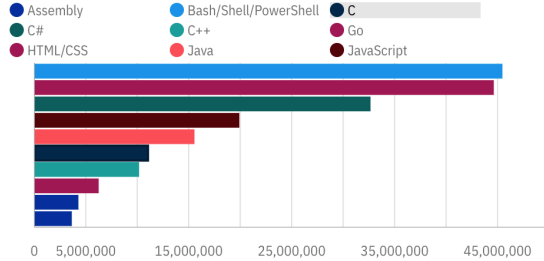
## Demographics

+

## Top 10 LanguageWorkedWith



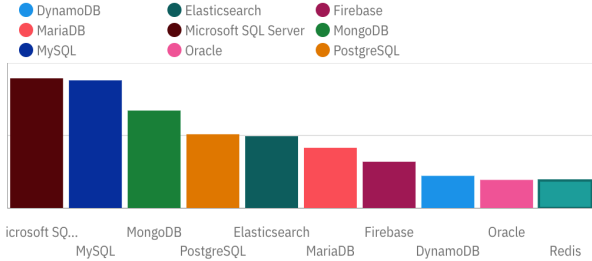
LanguageWorkedWith



## Top 10 DatabaseWorkedWith




DatabaseWorkedWith



## PlatformWorkedWith



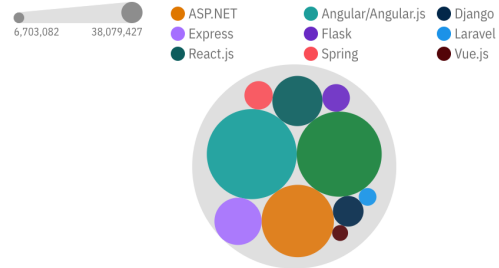
PlatformWorkedW...



## Top 10 WebFrameWorkedWith



Respondent (Sum)



## Current Technology Usage

## Future Technology Trend

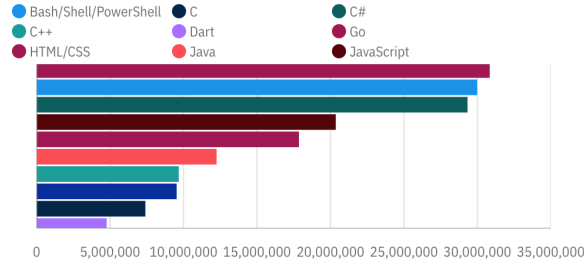
## Demographics

+

## Top 10 LanguageDesireNextYear



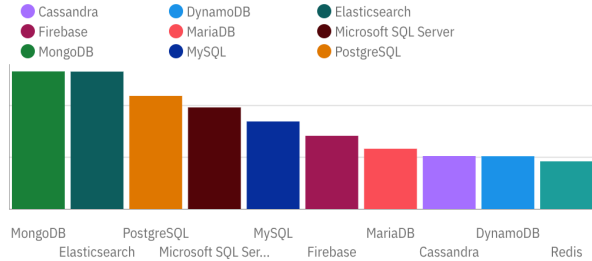
LanguageDesireNextYear



## Top 10 DatabaseDesireNextYear



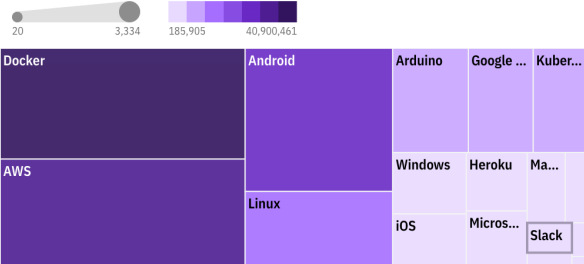
DatabaseDesireNextYear



## PlatformDesireNextYear



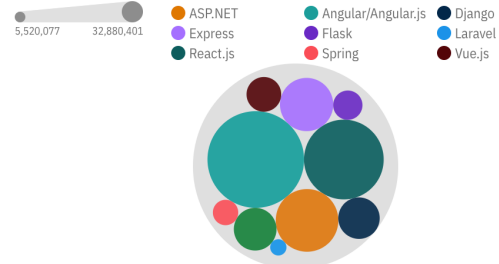
PlatformDesireNe...



## Top 10 WebFrameDesireNextYea

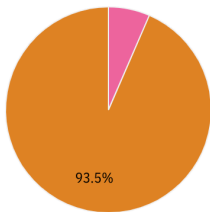


Respondent (Sum)



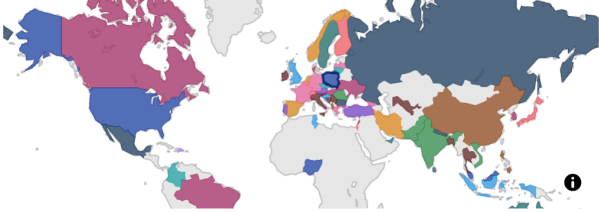
Respondent classified by Gender

Gender  
Woman Man

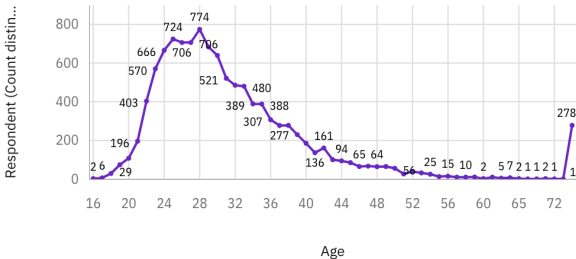


Respondent Count for Countries

Respondent  
16 17 19 24 49 50 53 57 62 67 68 86 87 92 109 111 114 117 118 119 140 144 163 174 176 188 201 211 213 217 219 224 241



Respondent Count by Age



Respondent Count by Gender, classified by Formal Education Level

