

Financial Health & Risk Dashboard

Total Applicants

15K

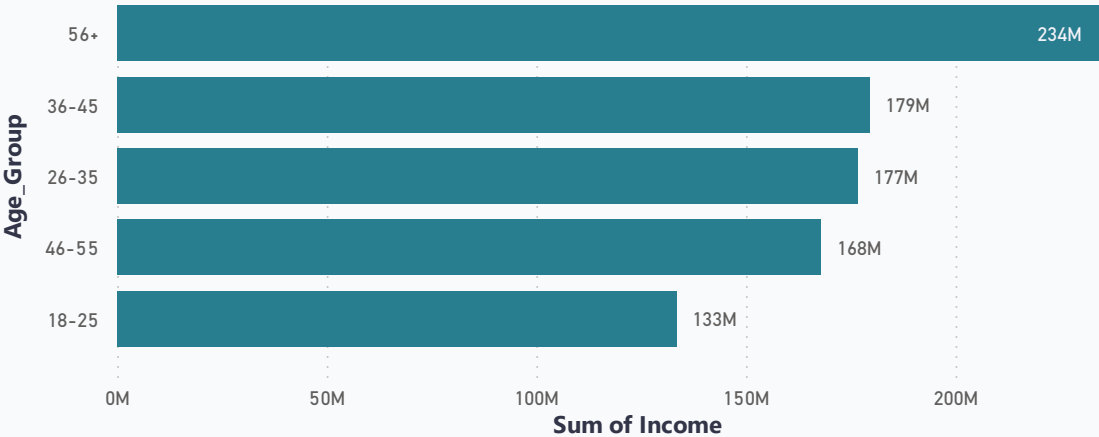
Education Level

- ☐ Bachelor's
- ☐ High School
- ☐ Master's
- ☐ PhD

Risk Rating

- ☐ High
- ☐ Low
- ☐ Medium

Average Income by Age Group



Avg Income

69.93K

Gender

- ☐ Female
- ☐ Male
- ☐ Non-binary


Age_Group

- ☐ 18-25
- ☐ 26-35
- ☐ 36-45
- ☐ 46-55

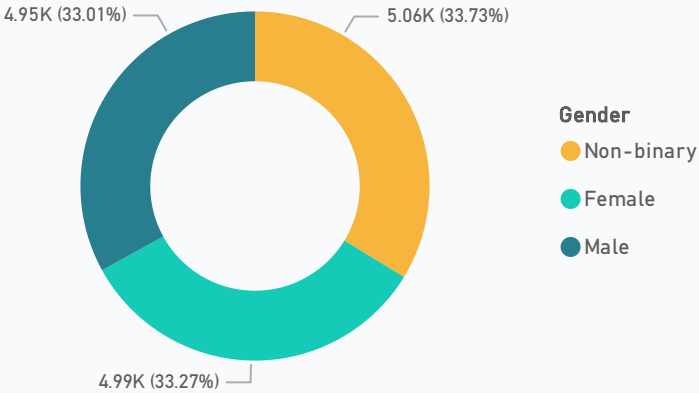
Avg Credit Score

699.11

Income Distribution by Country



Gender Distribution



Avg Debt Ratio

0.35

Financial Health & Risk Dashboard

Total Applicants

15K

Avg Income

69.93K

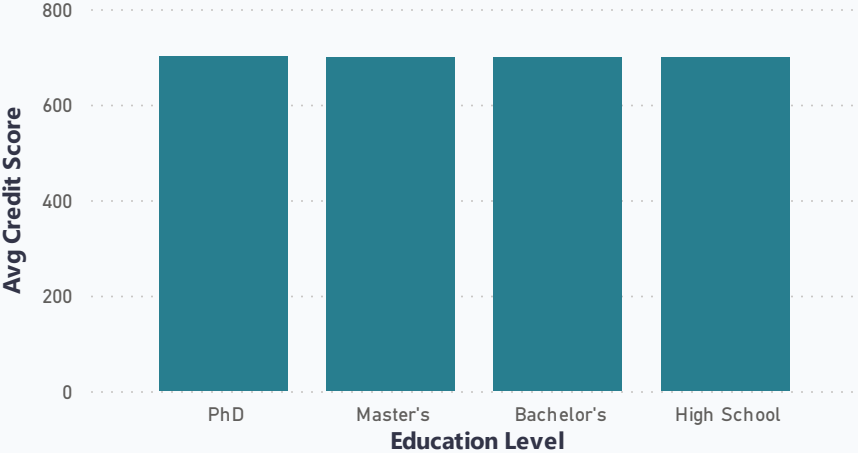
Avg Credit Score

699.11

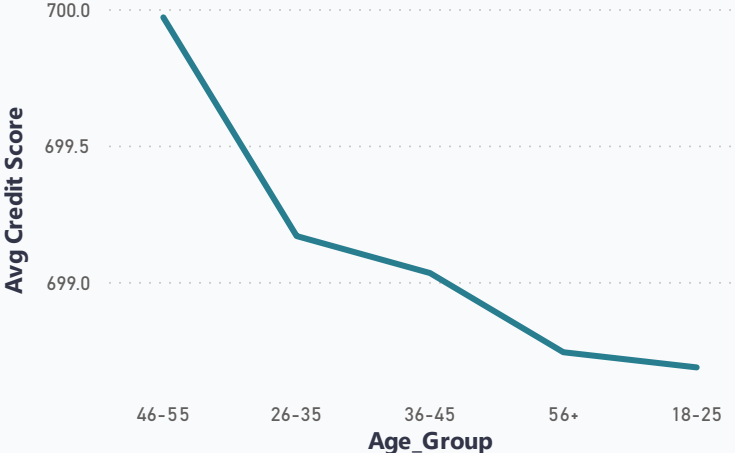
Avg Debt Ratio

0.35

Average Credit Score by Education Level



Average Credit Score Across Age Groups



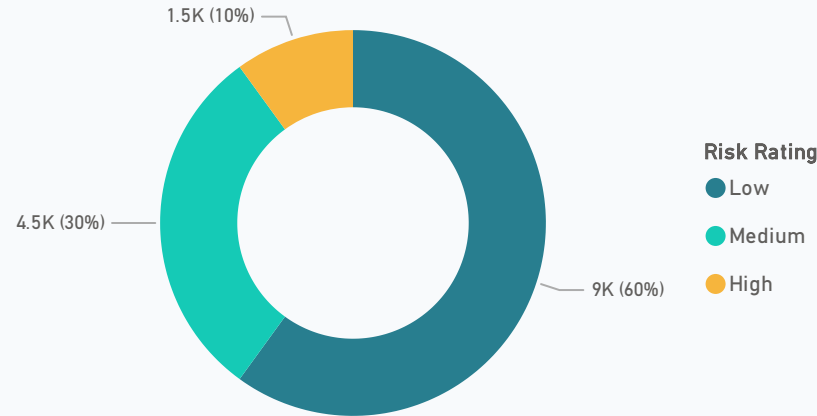
Education Level

- ☐ Bachelor's
- ☐ High School
- ☐ Master's
- ☐ PhD

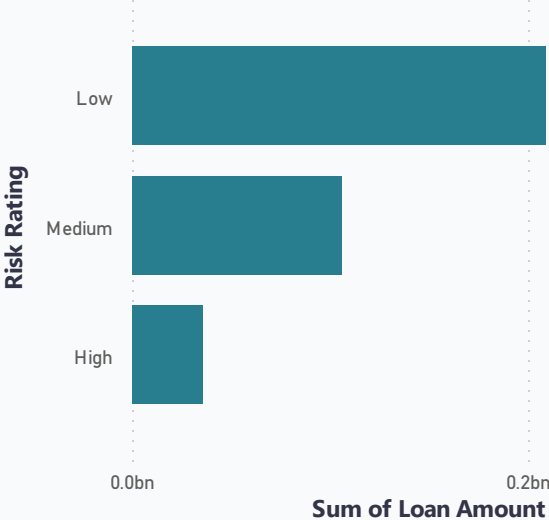
Gender

- ☐ Female
- ☐ Male
- ☐ Non-binary

Count of Risk Rating by Risk Rating



Loan Amount by Risk Rating



Risk Rating

- ☐ High
- ☐ Low
- ☐ Medium

Age_Group

- ☐ 18-25
- ☐ 26-35
- ☐ 36-45
- ☐ 46-55
- ☐ 56+