



# INTERNSHIP REPORT

**Company Name:** Code Alpha

**Intern Name:** Rimsha Naeem

**Student ID:** CA/DF1/5072

**Internship Duration:** 1st January 2025 – 30th January 2025

**Domain:** UI/UX Design

**Tool Used:** Figma

---

## 1. Introduction

My name is **Rimsha Naeem**, and I am a WordPress Developer, UI/UX Designer, and Microsoft Specialist. I have a strong interest in designing user-friendly and visually appealing digital interfaces. During this internship, I worked on creating wireframes, UI designs, and interactive prototypes using Figma, focusing on usability, layout structure, and user experience best practices.

## 2. Company Overview

**Code Alpha** is a technology-based organization that provides opportunities for students and beginners to enhance their practical skills through real-world projects. The company focuses on learning, innovation, and professional growth in various technical domains including UI/UX design.

## 3. Tools & Technologies

1. Figma
2. Wireframing techniques
3. UI design principles
4. Interactive Prototyping

## Task 2: High-Fidelity Ui Design

In this task, I converted the wireframes into a **high-fidelity UI design** for the same food delivery application using **Figma**. The design includes visually attractive screens with proper **color palettes, typography, buttons, icons, and images**. UI/UX principles such as consistency, visual hierarchy, alignment, and user-centered design were followed. Additionally, I created an **interactive clickable prototype** to demonstrate the complete user flow and enhance the overall user experience.

**User Flow of the Application:** The user flow of the food delivery mobile application starts with a splash screen displaying the app logo. Users can then log in or sign up, with an option to recover their password if needed. After authentication, users are shown a promotional coupon screen followed by the home screen displaying various food categories. Selecting a category opens the food item details screen, including ingredients and pricing. Users can add items to the cart, place the order, and finally view the order confirmation screen.

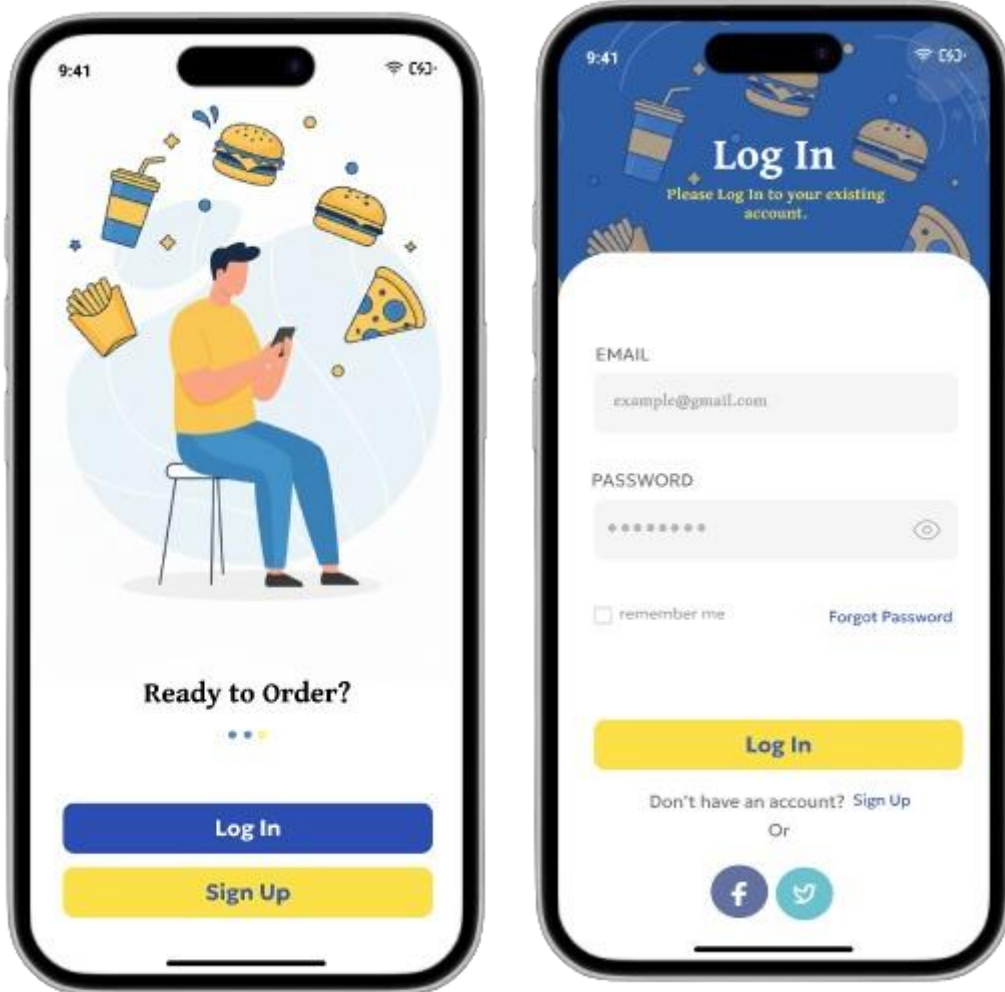
### Splash Screen (App Logo & Branding)



### Access Location Screen (Allow / Deny Location)



## Login & Sign Up Screen



9:41

Log In

Please Log In to your existing account.

EMAIL

rimshanaem098@gmail.com

PASSWORD

12345678

☐ remember me

Forgot Password

Log In

Don't have an account? Sign Up

Or

f

9:41

Sign Up

Please Sign Up to get started

Name

Full Name

Email

Example@gmail.com

Password

\*\*\*\*\*

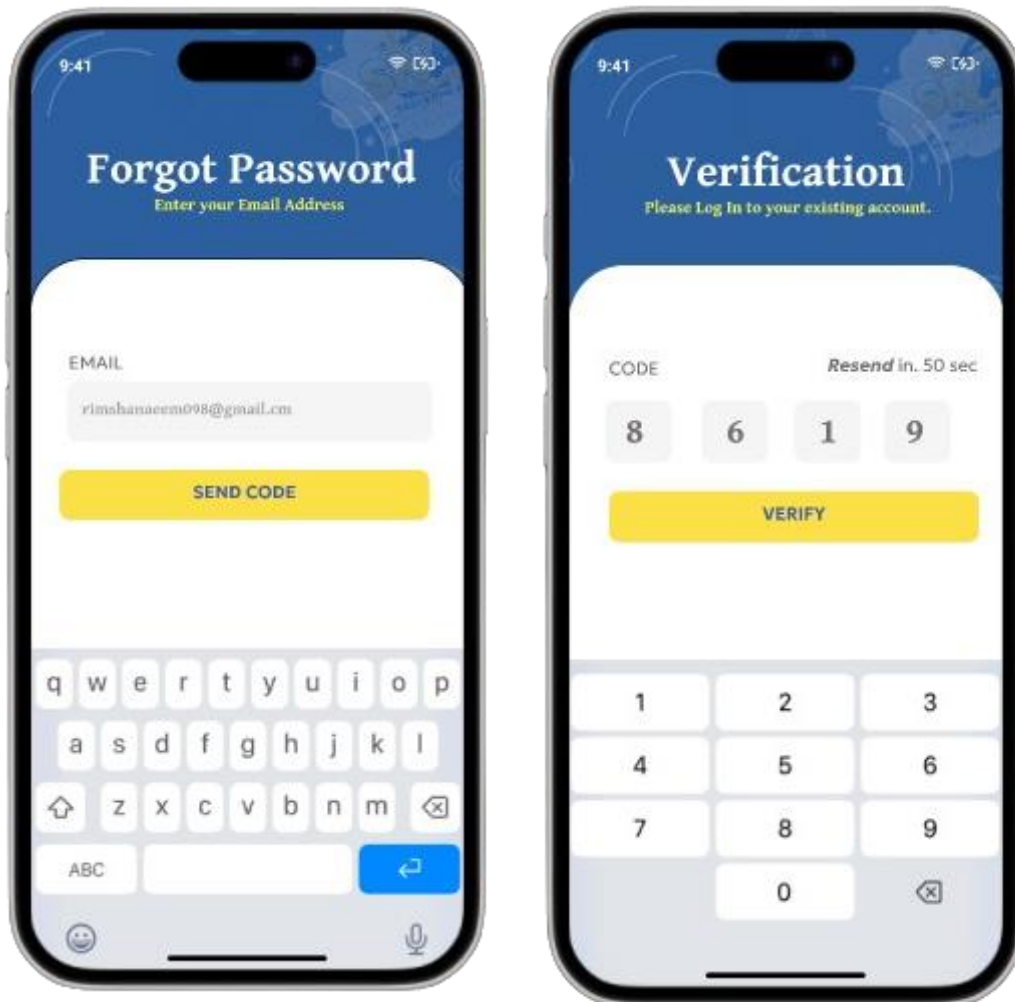
Re- Type Password

\*\*\*\*\*

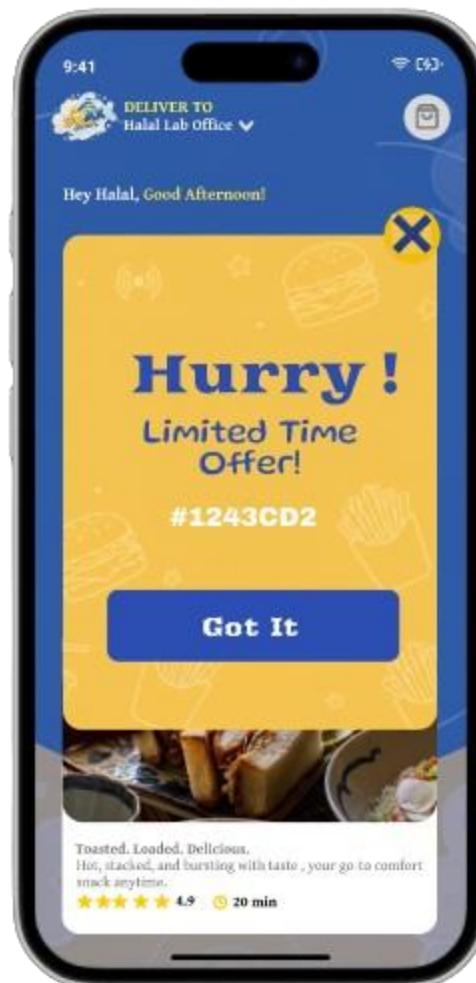
Sign Up

f

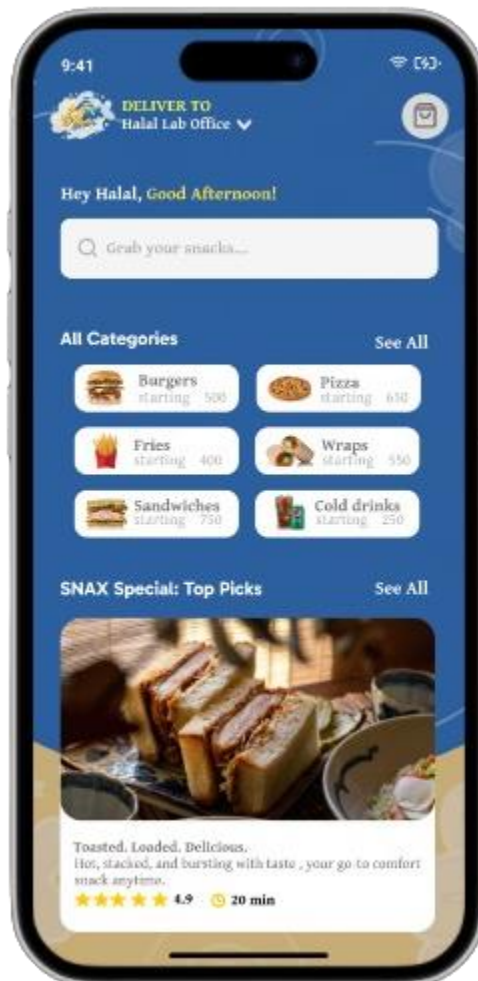
## Forgot Password Screen (Optional Flow)



## Coupon / Hurry Offer Screen

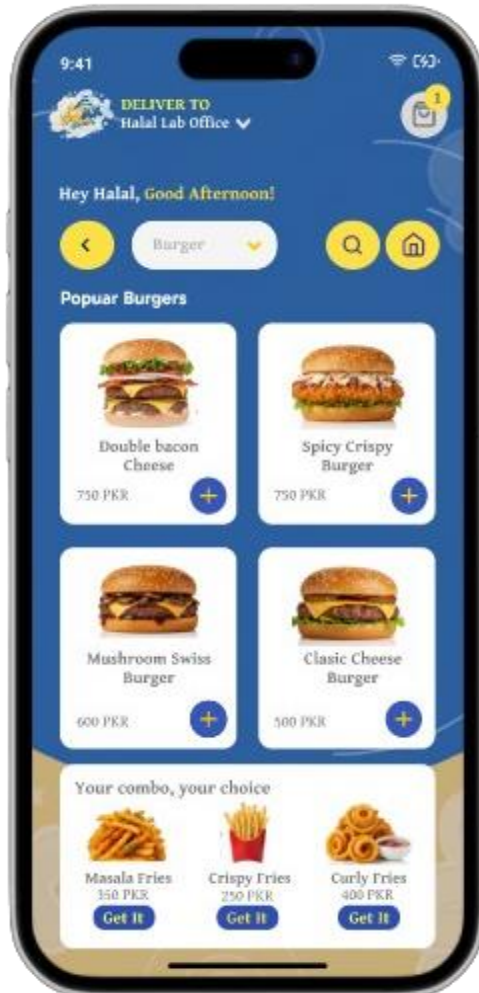


## Home Screen (Categories Display)





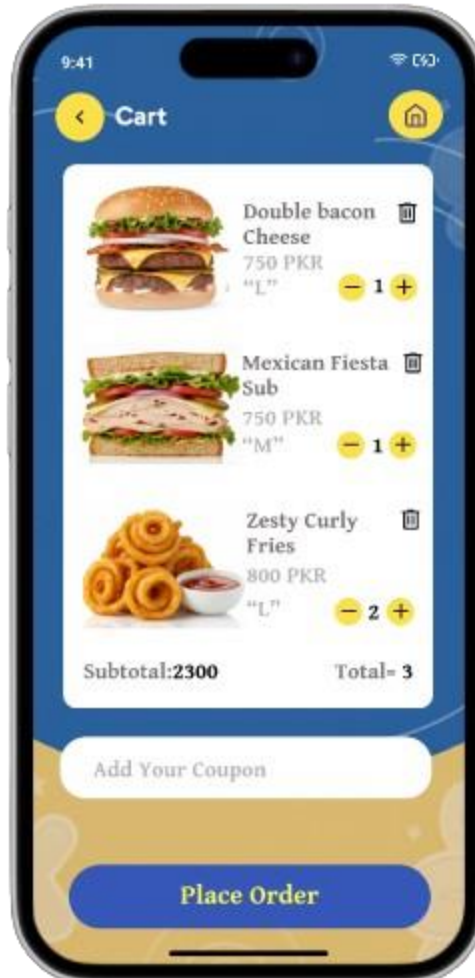
## Category Screen (User selects a category)



## Food Item Screen



## Cart Screen



## Order Confirmation Screen



### Interactive Prototype Access:

<https://www.figma.com/proto/sIpFyVKBDfclT5wC2ilry/Food-Delivery-App?node-id=11-63&t=RpBbK9RKfxGeHimk-1&scaling=scale-down&content-scaling=fixed&page-id=0%3A1&starting-point-node-id=11%3A63>

### Visual Phone Mockup Link:

<https://www.figma.com/design/sIpFyVKBDfclT5wC2ilry/Food-Delivery-App?node-id=0-1&t=TZxEajNbiv4E4qiB-1>