



Human Resources Dashboard | Overview

Filter



Overview

| Click to filter

● Hired

Active Employees

7,984

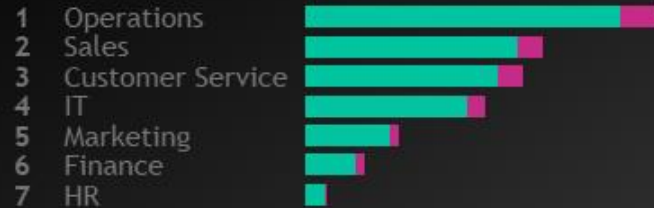
Hired

8,950

Terminated

966

Departments



Location



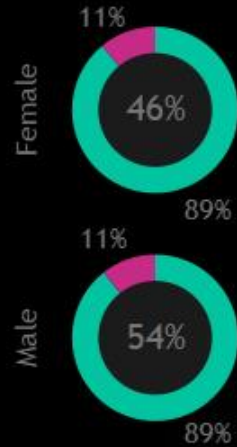
HQ Bra..




Demographics

| Click to filter

Gender



Education & Age



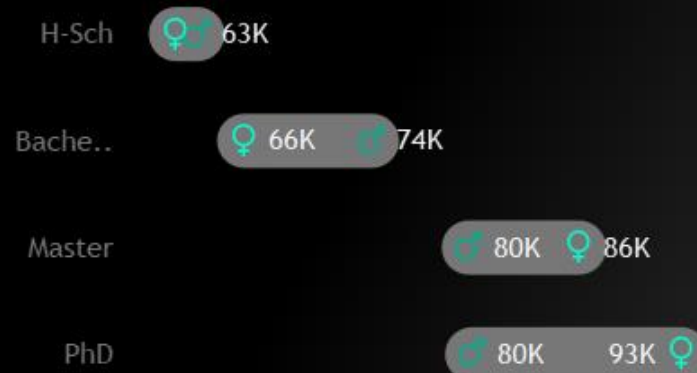
Education & Performance



Income

| Click to filter

Education & Gender



Age & Salary





Human Resources Dashboard | Details



Export



Employee List | Click arrows for filter options

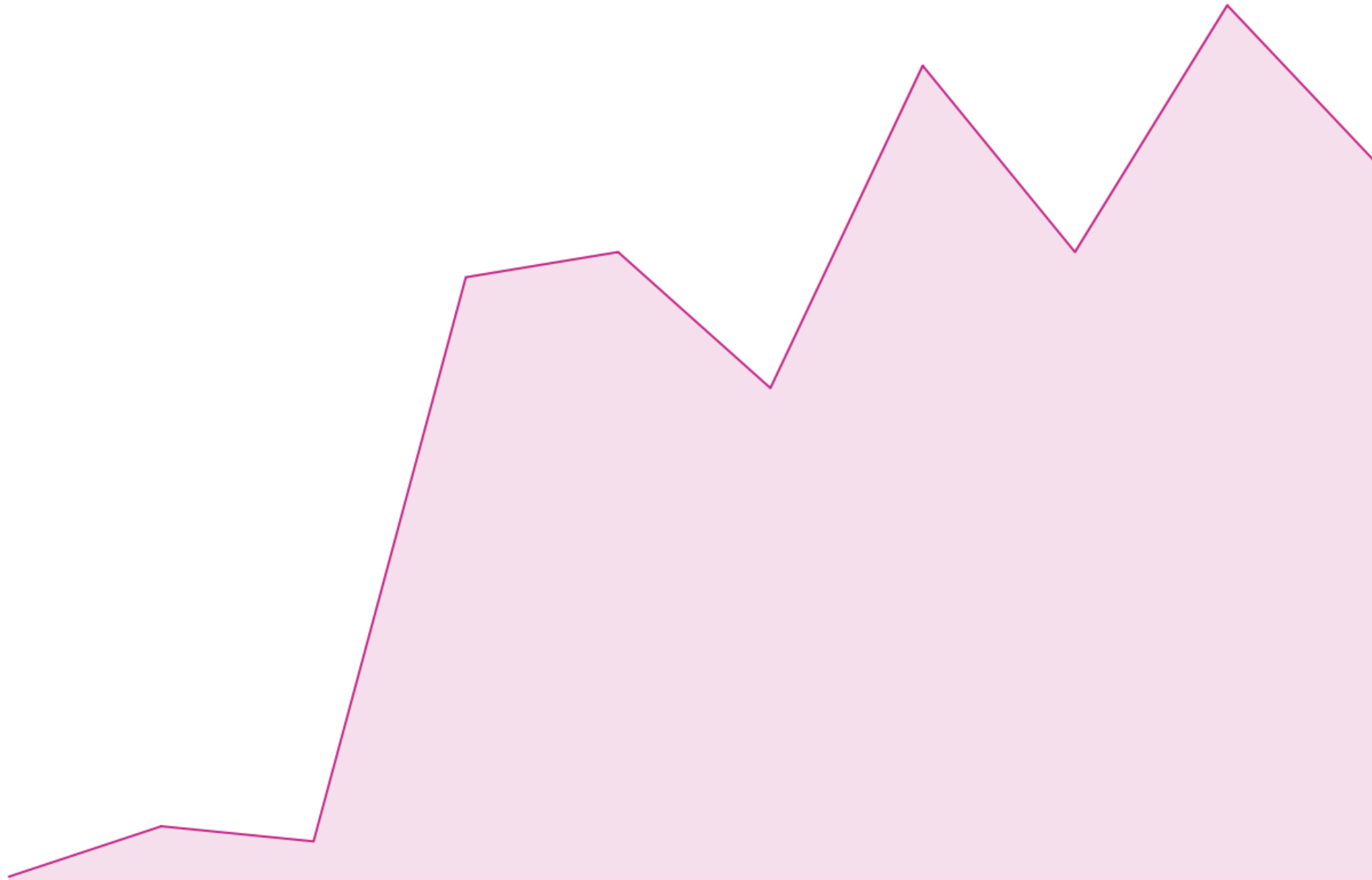
ID	Demograp..	Role	Geographics	Salary	Status	Length of Employm..
00-10001272	♀ Samuel Burgess 50 Bachelor	Help Desk Technician Customer Service	● Huntington West Virginia	\$66,787	● Hired 2018-10-30 -	7 years
00-10008169	♂ Barbara Blair 66 Bachelor	Operations Analyst Operations	● Warren Michigan	\$88,579	● Hired 2022-11-23 -	3 years
00-10012470	♀ Amy Davidson 36 Bachelor	Accountant Finance	● Grand Rapids Michigan	\$62,543	● Hired 2019-10-15 -	6 years
00-10017850	♂ Ricky Serrano 25 Bachelor	Sales Specialist Sales	● New York City New York	\$92,123	● Hired 2016-10-07 -	9 years
00-10033114	♂ Kathryn Scott 24 Bachelor	Logistics Coordinator Operations	● New York City New York	\$64,807	● Hired 2017-09-12 -	8 years
00-10047461	♀ Steven Armstrong 33 Bachelor	Accountant Finance	● Naperville Illinois	\$70,778	● Hired 2016-08-08 -	9 years
00-10076576	♂ Erica Kelly 26 Bachelor	Inventory Specialist Operations	● Buffalo New York	\$63,824	● Hired 2020-01-03 -	5 years
00-10076959	♂ Mark Stewart 62 Bachelor	Marketing Coordinator Marketing	● Buffalo New York	\$76,850	● Hired 2017-03-31 -	8 years
00-10080009	♀ Gabrielle Crane 48 Bachelor	Sales Representative Sales	● Buffalo New York	\$59,328	● Hired 2023-01-09 -	2 years
00-10137666	♀ Ralph Sanford 48 Bachelor	Marketing Coordinator Marketing	● Buffalo New York	\$75,028	● Hired 2021-04-18 -	4 years
00-10146265	♀ Melanie Rodriguez 43 Bachelor	Accountant Finance	● New York City New York	\$68,161	● Hired 2017-06-29 -	8 years
00-10147197	♀ Henry Mccarthy 41 Bachelor	Operations Analyst Operations	● Buffalo New York	\$56,478	● Hired 2023-03-10 -	2 years
00-10171954	♀ Kathryn Williams 46 Bachelor	Accounts Payable Specia Finance	● New York City New York	\$55,510	● Hired 2015-09-01 -	10 years

Hired By Year



The trends of Total Hired and Total Hired for Hiredate Year. The data is filtered on Status, Location, Gender and Action (Status,Department). The Status filter keeps Hired and Terminated. The Location filter keeps Branch and HQ. The Gender filter keeps Female and Male. The Action (Status,Department) filter keeps 14 members. The view is filtered on Hiredate Year, which keeps 10 of 10 members.

Terminated By Year



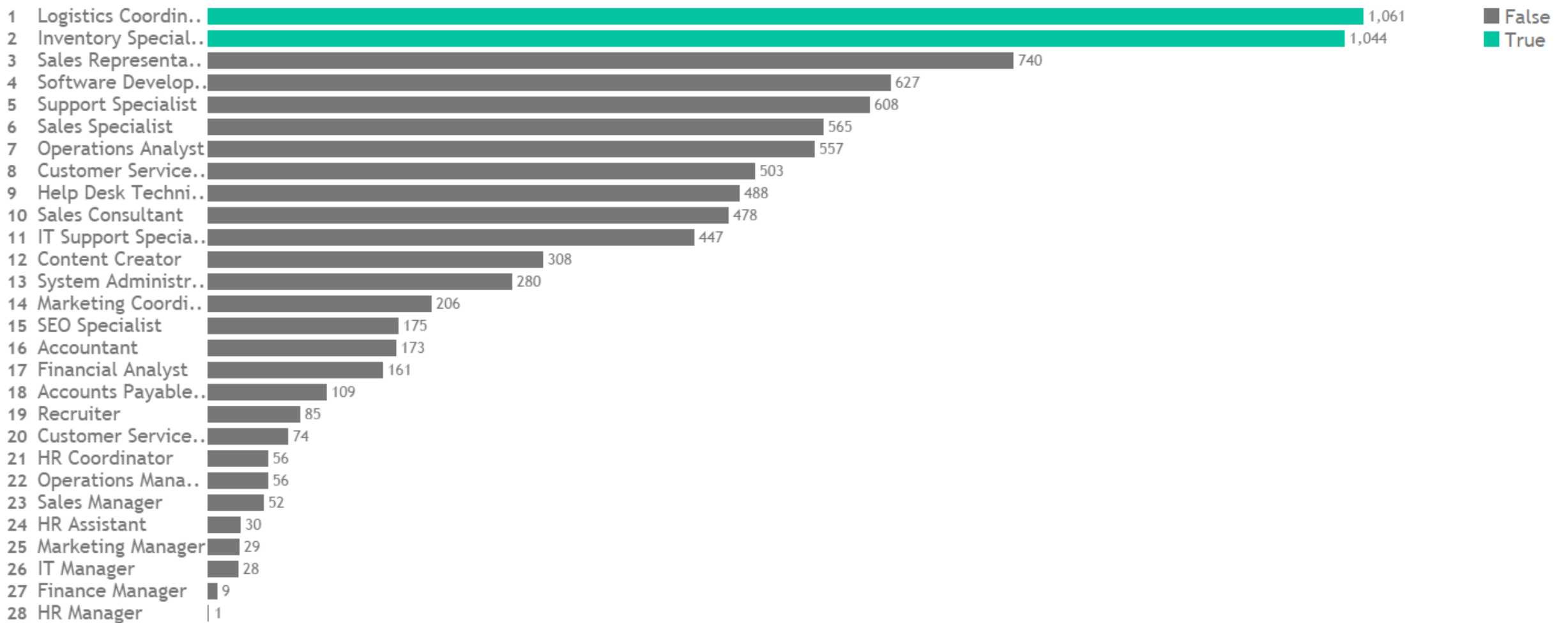
The trends of Total Terminated and Total Terminated for Termdate Year. The data is filtered on Status, Location, Gender, Hiredate Year and Action (Status,Department). The Status filter keeps Hired and Terminated. The Location filter keeps Branch and HQ. The Gender filter keeps Female and Male. The Hiredate Year filter keeps 10 of 10 members. The Action (Status,Department) filter keeps 14 members.

Departments



Total Hired for each INDEX() broken down by Department. Color shows details about Status. The marks are labeled by Total Hired. The data is filtered on Location, Gender and Hiredate Year. The Location filter keeps Branch and HQ. The Gender filter keeps Female and Male. The Hiredate Year filter keeps 10 of 10 members. The view is filtered on Status, which keeps Hired and Terminated.

Job Titles



Total Hired for each INDEX() broken down by Job Title. Color shows details about Rank Top 2. The marks are labeled by Total Hired. The data is filtered on Tooltip (Status,Department), Status, Location, Gender and Hiredate Year. The Tooltip (Status,Department) filter keeps 14 members. The Status filter keeps Hired and Terminated. The Location filter keeps Branch and HQ. The Gender filter keeps Female and Male. The Hiredate Year filter keeps 10 of 10 members.

States



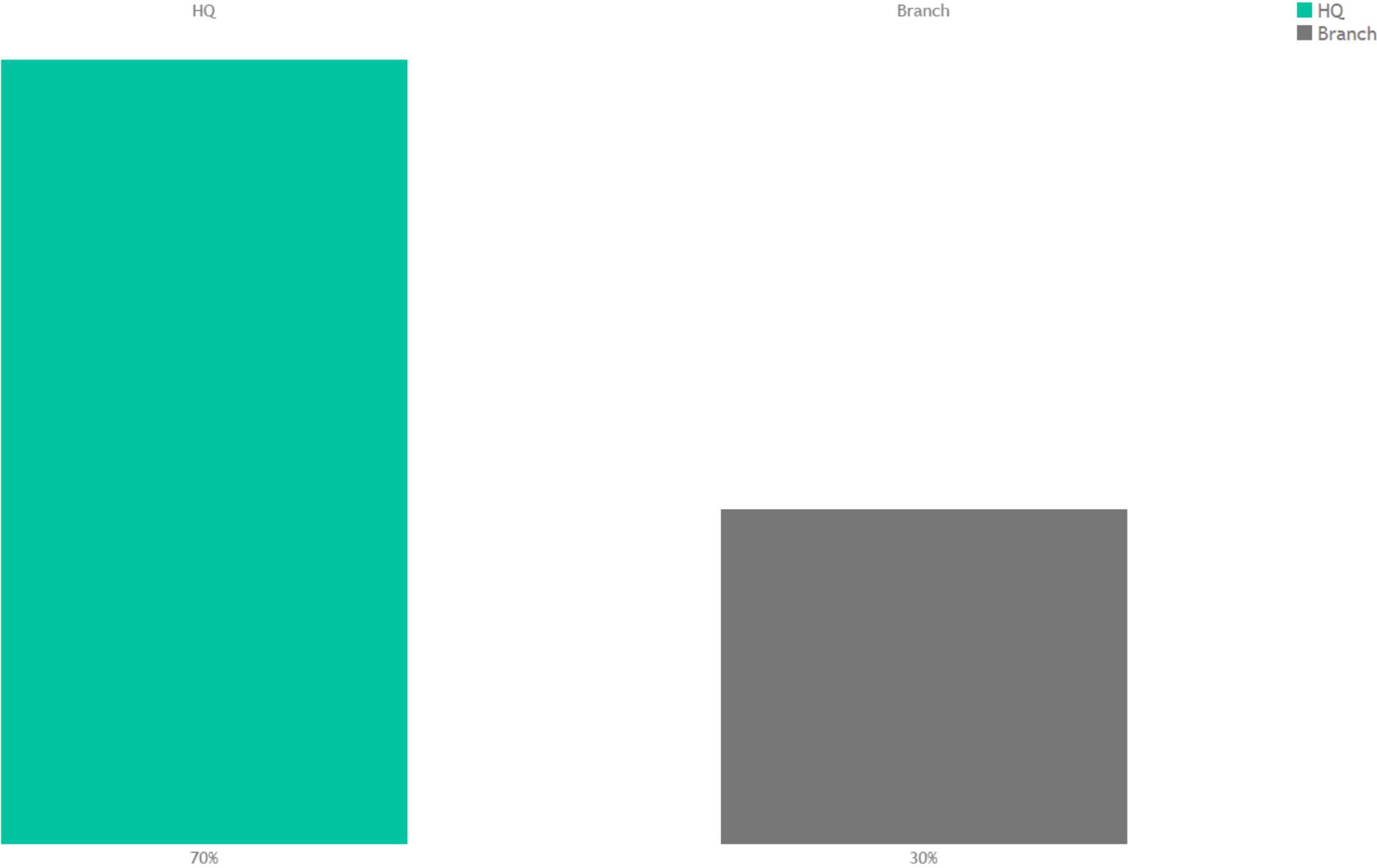
Total Hired for each INDEX() broken down by State. Color shows details about Rank Top 2. The marks are labeled by Total Hired. The data is filtered on Tooltip (Status,Department), Tooltip (Location), Status, Location, Gender and Hiredate Year. The Tooltip (Status,Department) filter keeps 14 members. The Tooltip (Location) filter keeps 2 members. The Status filter keeps Hired and Terminated. The Location filter keeps Branch and HQ. The Gender filter keeps Female and Male. The Hiredate Year filter keeps 10 of 10 members.

Cities



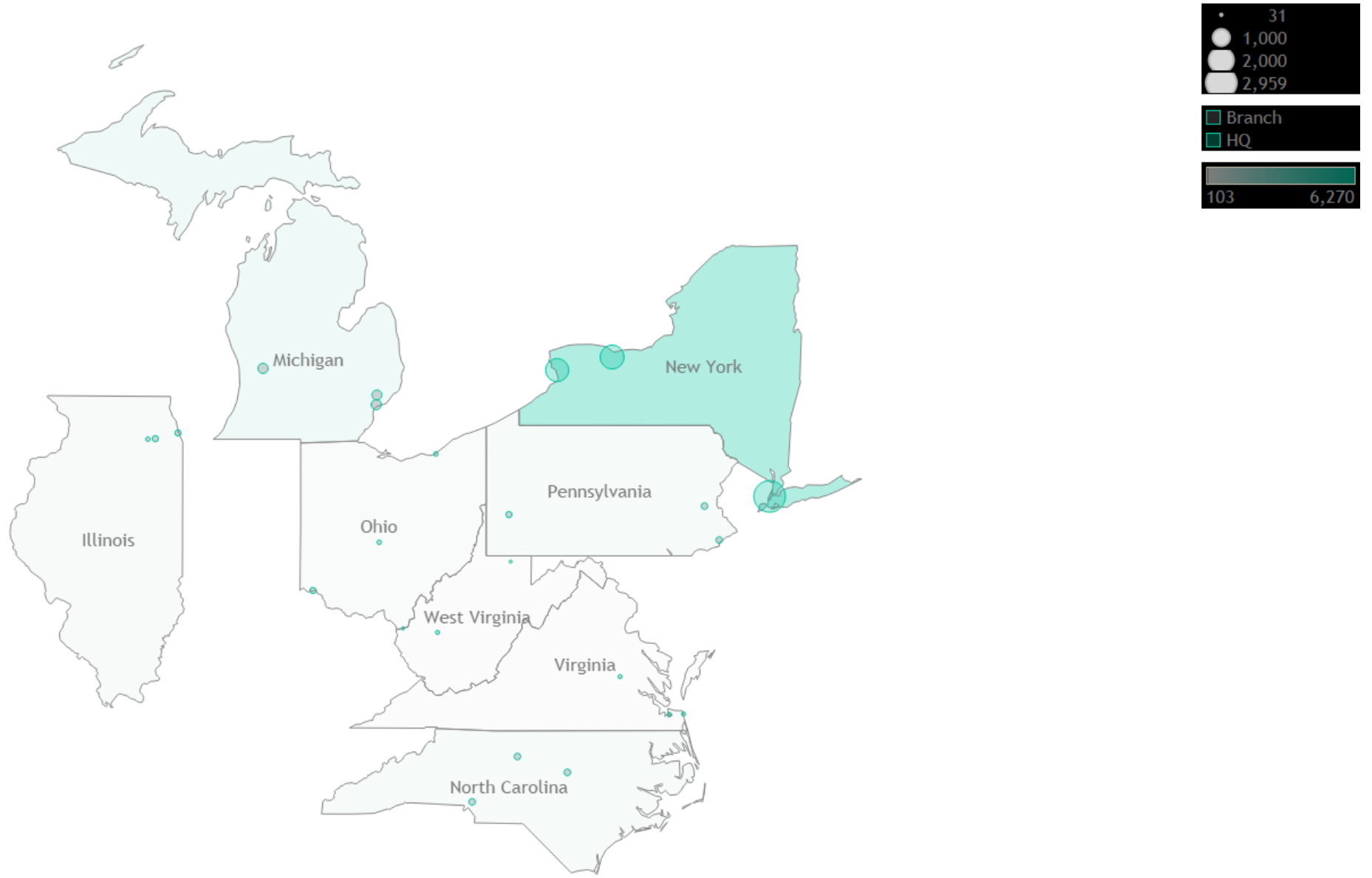
Total Hired for each INDEX() broken down by City. Color shows details about Rank Top 1. The marks are labeled by Total Hired. The data is filtered on Tooltip (Status,Department), Tooltip (Location), Tooltip (State), Status, Location, Gender and Hiredate Year. The Tooltip (Status,Department) filter keeps 14 members. The Tooltip (Location) filter keeps 2 members. The Tooltip (State) filter keeps 1 member. The Status filter keeps Hired and Terminated. The Location filter keeps Branch and HQ. The Gender filter keeps Female and Male. The Hiredate Year filter keeps 10 of 10 members.

Location



Total Hired for each % Total Hired broken down by Location. Color shows details about Location. The data is filtered on Status, Gender, Hiredate Year and Action (Status,Department). The Status filter keeps Hired and Terminated. The Gender filter keeps Female and Male. The Hiredate Year filter keeps 10 of 10 members. The Action (Status,Department) filter keeps 14 members. The view is filtered on Location, which keeps Branch and HQ.

Map States

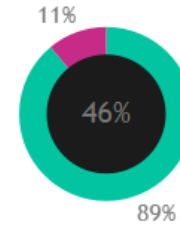


Map based on Longitude (generated) and Latitude (generated). For marks layer State: Color shows Total Hired. The marks are labeled by State. Details are shown for State. For marks layer City: Color shows details about Location. Size shows Total Hired. Details are shown for City and State. The data is filtered on Status, Gender, Hiredate Year and Action (Status,Department). The Status filter keeps Hired and Terminated. The Gender filter keeps Female and Male. The Hiredate Year filter keeps 10 of 10 members. The Action (Status,Department) filter keeps 14 members. The view is filtered on Location, which keeps Branch and HQ.

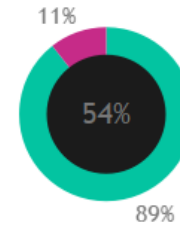
Gender

Status
Hired
Terminated

Female




Male



AVG(0) and AVG(0) for each Gender. For pane AVG(0): Color shows details about Status. The marks are labeled by % Total Hired. For pane AVG(0) (2): The marks are labeled by % Total Hired. The data is filtered on Location, Hiredate Year and Action (Status,Department). The Location filter keeps Branch and HQ. The Hiredate Year filter keeps 10 of 10 members. The Action (Status,Department) filter keeps 14 members. The view is filtered on Status and Gender. The Status filter keeps Hired and Terminated. The Gender filter keeps Female and Male.

Age vs Education



Highlight Max (color) and Total Hired (size) broken down by Education Level vs. Age Groups. The data is filtered on Status, Location, Gender, Hiredate Year and Action (Status,Department). The Status filter keeps Hired and Terminated. The Location filter keeps Branch and HQ. The Gender filter keeps Female and Male. The Hiredate Year filter keeps 10 of 10 members. The Action (Status,Department) filter keeps 14 members.

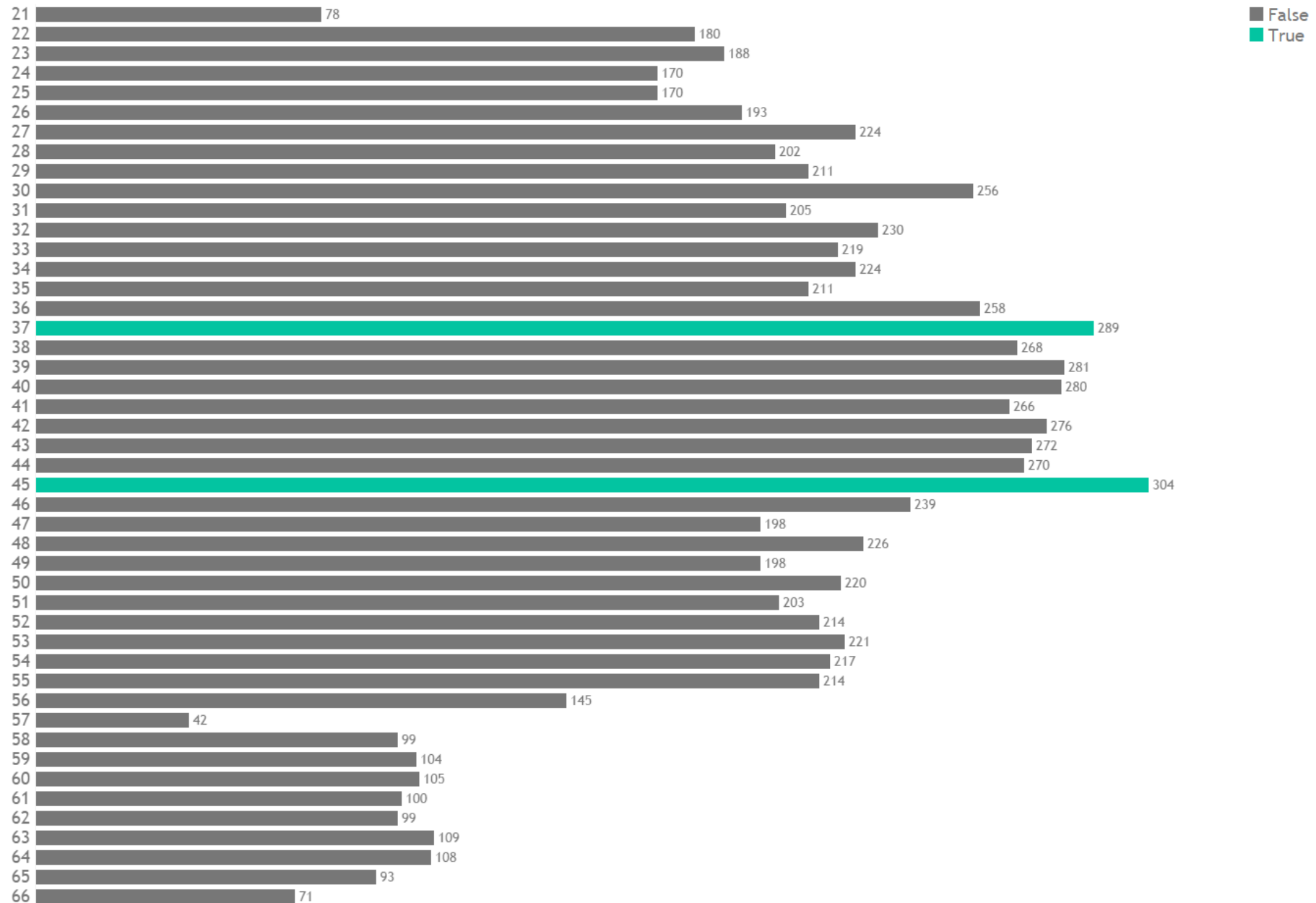
Age Groups

False
True



Total Hired for each Age Groups. Color shows details about Highlight Max. The data is filtered on Status, Location, Gender, Hiredate Year and Action (Status,Department). The Status filter keeps Hired and Terminated. The Location filter keeps Branch and HQ. The Gender filter keeps Female and Male. The Hiredate Year filter keeps 10 of 10 members. The Action (Status,Department) filter keeps 14 members.

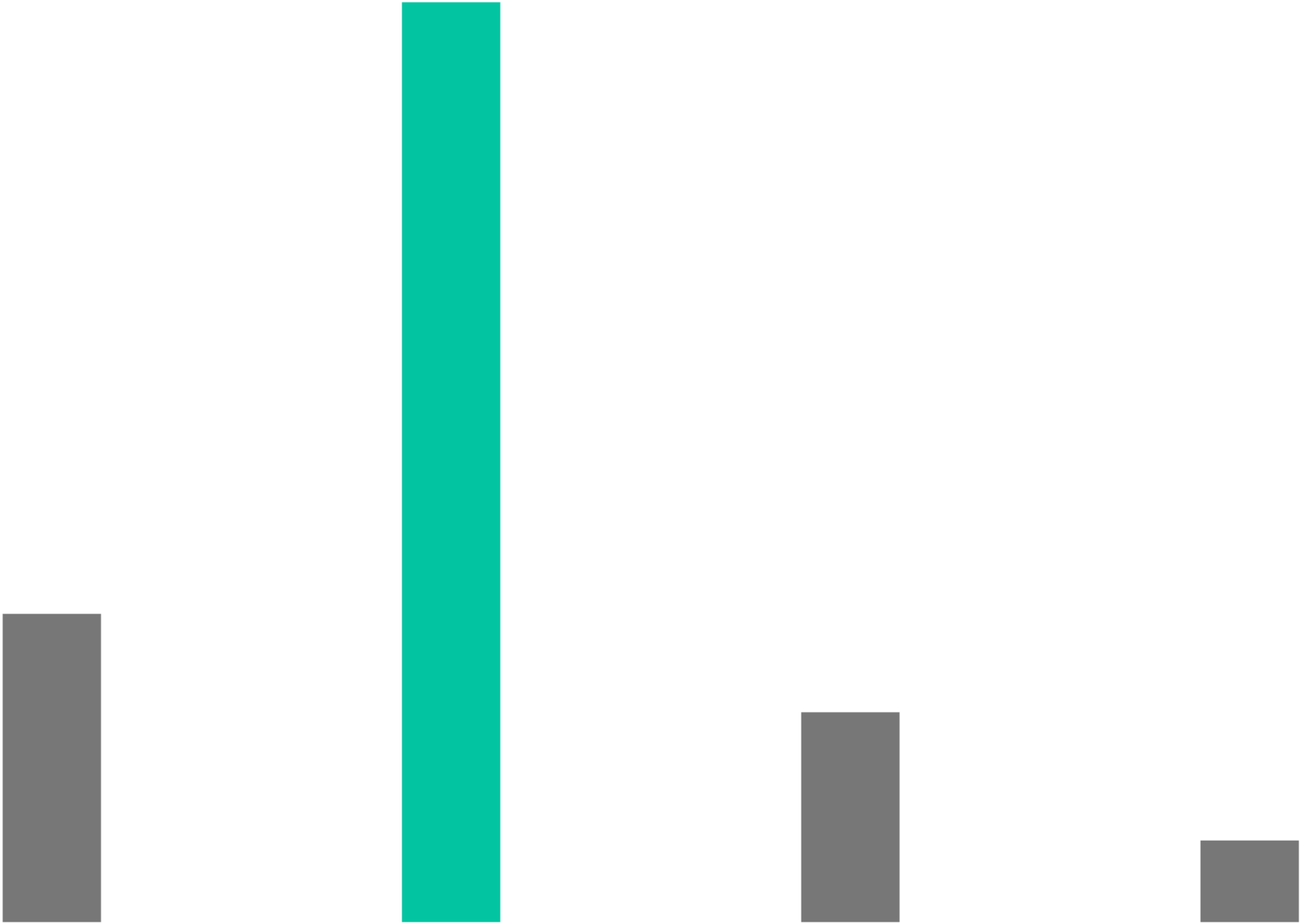
Age



Total Hired for each Age. Color shows details about Rank Top 2. The marks are labeled by Total Hired. The data is filtered on Tooltip (Status,Department), Tooltip (Location), Tooltip (Age Groups), Status, Location, Gender and Hiredate Year. The Tooltip (Status,Department) filter keeps 14 members. The Tooltip (Location) filter keeps 2 members. The Tooltip (Age Groups) filter keeps 5 members. The Status filter keeps Hired and Terminated. The Location filter keeps Branch and HQ. The Gender filter keeps Female and Male. The Hiredate Year filter keeps 10 of 10 members.


Education Levels

False
True



Total Hired for each Education Level. Color shows details about Highlight Max. The data is filtered on Status, Location, Gender, Hiredate Year and Action (Status,Department). The Status filter keeps Hired and Terminated. The Location filter keeps Branch and HQ. The Gender filter keeps Female and Male. The Hiredate Year filter keeps 10 of 10 members. The Action (Status,Department) filter keeps 14 members.

Education vs Performance



% Total Hired broken down by Education Level vs. Performance Rating. Color shows details about % Highlight Max. Size shows % Total Hired. The marks are labeled by % Total Hired. The data is filtered on Status, Location, Gender, Hiredate Year and Action (Status,Department). The Status filter keeps Hired and Terminated. The Location filter keeps Branch and HQ. The Gender filter keeps Female and Male. The Hiredate Year filter keeps 10 of 10 members. The Action (Status,Department) filter keeps 14 members.

Gender vs Education Level



The trends of average of Salary and average of Salary for Education Level. For pane Average of Salary (2): Color shows details about Gender. Shape shows details about Gender. The marks are labeled by average of Salary. The data is filtered on Status, Location, Hiredate Year and Action (Status,Department). The Status filter keeps Hired and Terminated. The Location filter keeps Branch and HQ. The Hiredate Year filter keeps 10 of 10 members. The Action (Status,Department) filter keeps 14 members. The view is filtered on Gender, which keeps Female and Male.

Age vs Salary



Average of Age vs. average of Salary. The marks are labeled by Job Title. Details are shown for Job Title. The data is filtered on Status, Location, Gender, Hiredate Year and Action (Status,Department). The Status filter keeps Hired and Terminated. The Location filter keeps Branch and HQ. The Gender filter keeps Female and Male. The Hiredate Year filter keeps 10 of 10 members. The Action (Status,Department) filter keeps 14 members.