


Credit Card Transaction Report

week_start_date

All

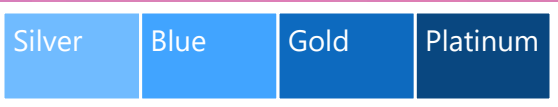
55M

Sum of Revenue



45M

Sum of total_trans_amt

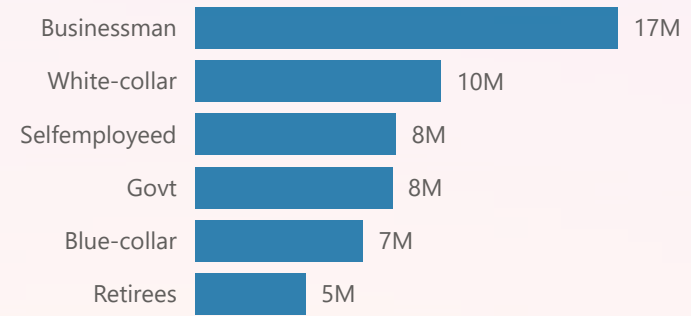


8M

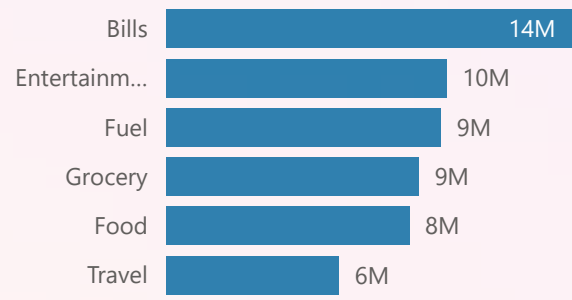
Sum of interest_earned



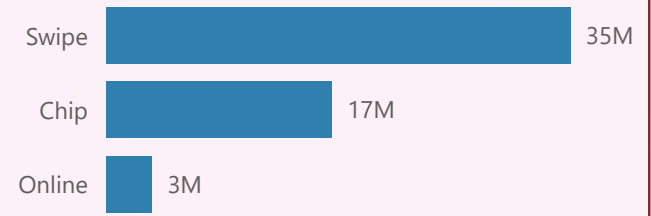
Revenue by expenditure type



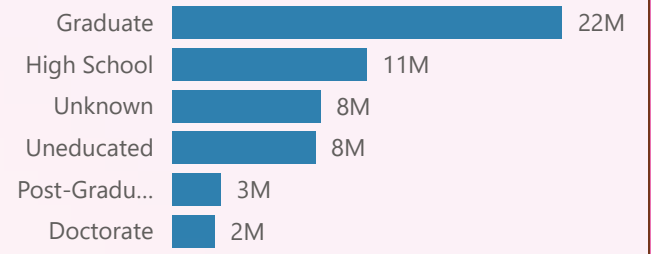
Revenue by expenditure type



Revenue by expenditure type

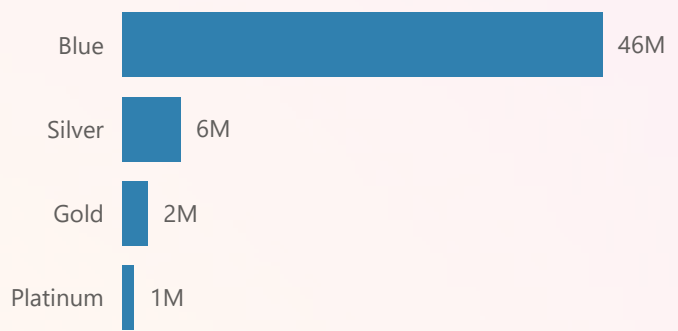


Revenue by expenditure type



card_category	Sum of Revenue	Sum of total_trans_amt	Sum of interest_earned
Blue	46139398	36957875	6495888
Silver	5586332	4586746	812081
Gold	2454072	2024078	373784
Platinum	1135608	953314	161629
Total	55315410	44522013	7843382

Revenue by expenditure type



QTR revenue and total_trans_count

