



# SUMMER OLYMPICS DATA ANALYSIS

Country

All

Year

All

Sport

All

Athlete

All

Gender

All

127

Total Countries

11337

Total Athletes

28

Total Sports

289

Total Events

2137

Gold

2178

Silver

2446

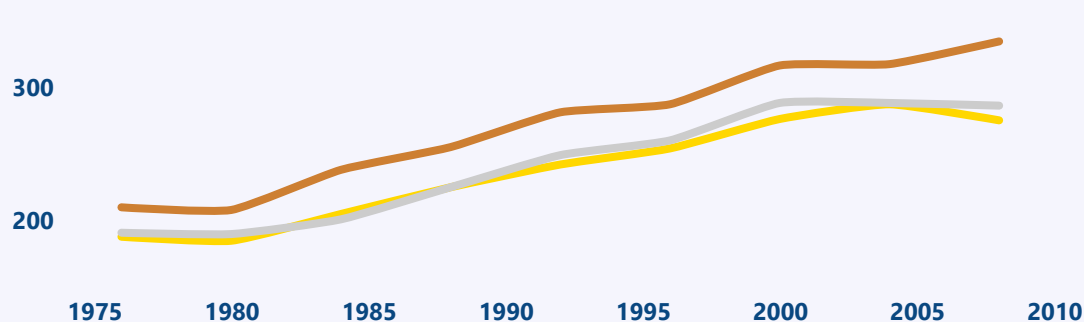
Bronze

6761

Total Medals

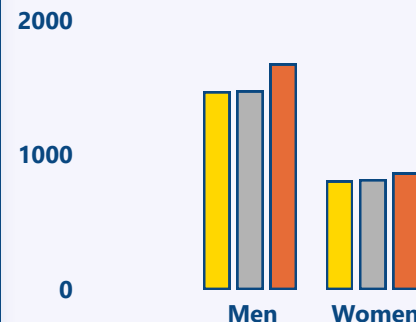
## Medal Trends Over Years

● Bronze ● Gold ● Silver



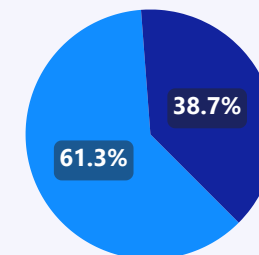
## Medals : A Gender Perspective

● Gold ● Silver ● Bronze



## Athlete Participation by Gender

● Men ● Women



## Medal Distribution by Country

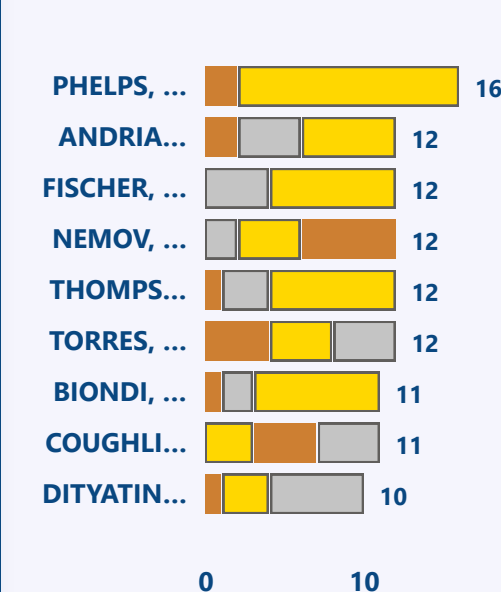
| Country        | Gold | Silver | Bronze |
|----------------|------|--------|--------|
| United States  | 295  | 263    | 210    |
| Soviet Union   | 157  | 126    | 101    |
| China          | 132  | 108    | 85     |
| Russia         | 101  | 91     | 78     |
| East Germany   | 116  | 91     | 70     |
| Germany        | 85   | 78     | 62     |
| Australia      | 70   | 85     | 72     |
| France         | 72   | 69     | 62     |
| United Kingdom | 62   | 74     | 79     |
| Italy          | 79   | 62     | 67     |
| Romania        | 67   | 61     | 64     |
| Total          | 2137 | 2178   | 2446   |

## Medal Count by Sport

| Sport         | Gold | Silver | Bronze |
|---------------|------|--------|--------|
| Aquatics      | 314  | 315    | 314    |
| Archery       | 25   | 26     | 25     |
| Athletics     | 355  | 368    | 355    |
| Badminton     | 18   | 23     | 18     |
| Baseball      | 5    | 5      | 5      |
| Basketball    | 14   | 17     | 14     |
| Boxing        | 104  | 104    | 104    |
| Canoe / Kayak | 125  | 124    | 125    |
| Cycling       | 103  | 103    | 103    |
| Equestrian    | 43   | 46     | 43     |
| Fencing       | 70   | 76     | 70     |
| Total         | 2137 | 2178   | 2446   |

## Top 10 Athletes by Medal

● Bronze ● Gold ● Silver



## Gender Distribution in Sports

● Men ● Women

