



Human Resources

Research & Development

Sales

Female

Male

HR Dashboard

Total Employees

1470

Active Employees

1233

Attrition

237

Attrition Rate

16%

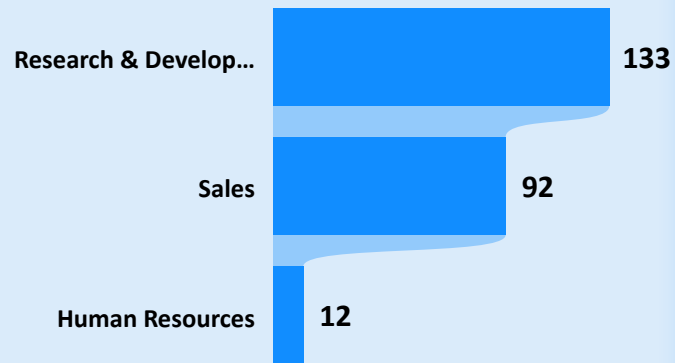
Average Age

37

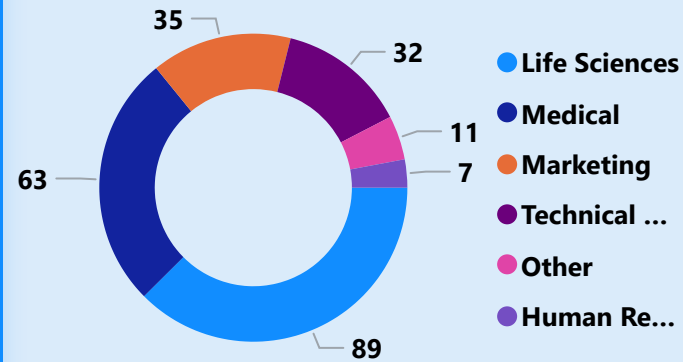
Avg. Monthly
Income

6.50K

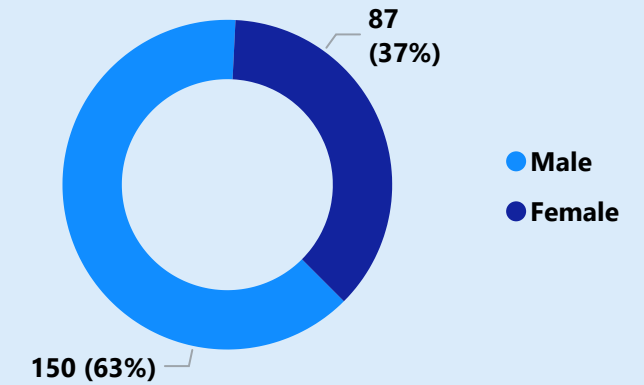
Attrition by Departments



Attrition by Education Field



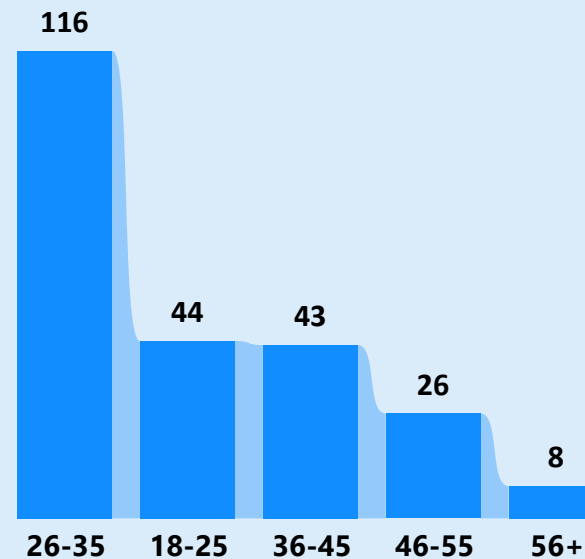
Attrition by Gender



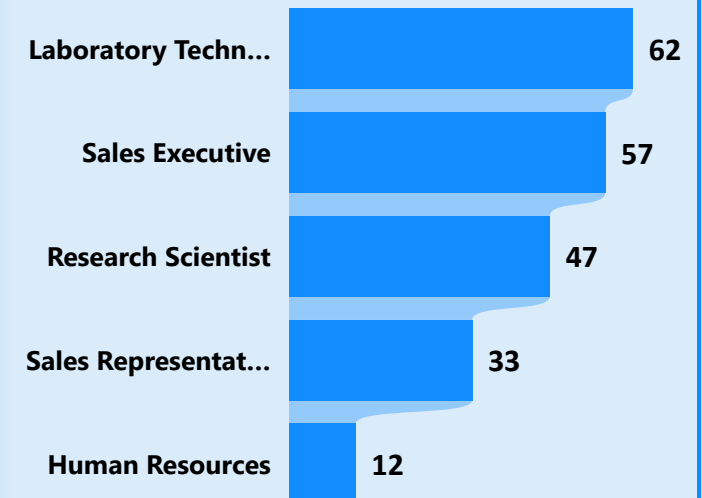
Attrition by Environment Satisfaction

Environment Satisfaction	Human Resources	Research & Development	Sales
<input type="checkbox"/> 1	11	187	86
No	7	144	61
Yes	4	43	25
<input type="checkbox"/> 2	12	177	98
No	9	159	76
Yes	3	18	22
<input type="checkbox"/> 3	26	292	135
No	24	254	113
Yes	2	38	22
Total	63	961	446

Attrition by Age Group



Attrition by Job Role





Human Resources

Research & Development

Sales

Female

Male

HR Dashboard

Total Employees

1470

Active Employees

1233

Attrition

237

Avg. Years at
Company

7.0

Average Age

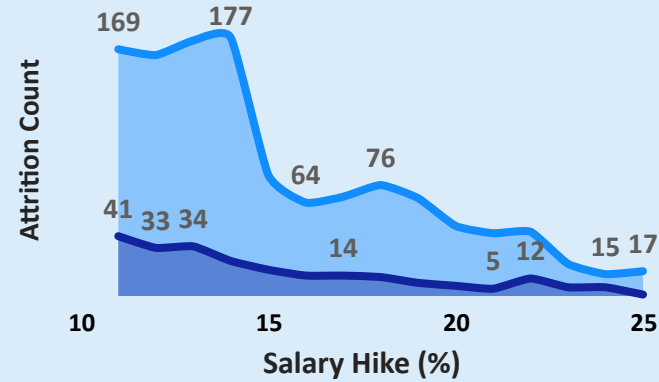
37

Avg. Monthly
Income

6.50K

Salary Hike vs Attrition

Attrition ● No ● Yes

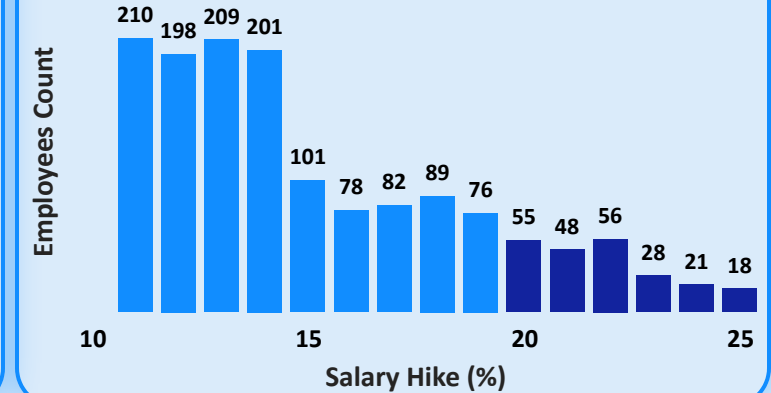


Job Role wise Work Life Balance vs Attrition

WorkLifeBalance	No	Yes	Total
<input checked="" type="checkbox"/> Bad	55	25	80
<input checked="" type="checkbox"/> Best	126	27	153
<input checked="" type="checkbox"/> Better	766	127	893
<input checked="" type="checkbox"/> Good	286	58	344
Healthcare Representative	28	2	30
Human Total	4	2	6
	1233	237	1470

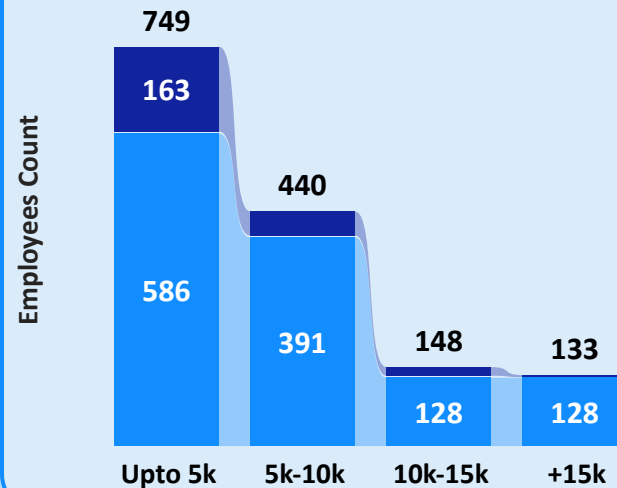
Performance Rating vs Salary Hike

Performan... ● 3 ● 4



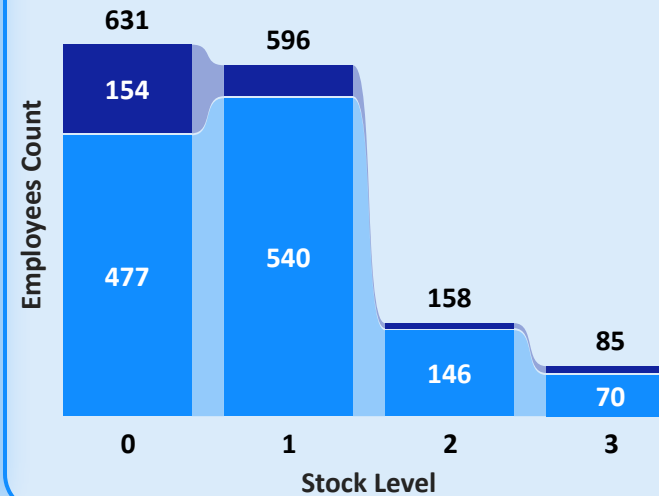
Monthly Salary vs Attrition

Attrition ● No ● Yes



Stock Level vs Attrition

Attrition ● No ● Yes



Performance Rating vs Attrition

Attrition ● No ● Yes

