

Credit Card Transaction Report

Total Revenue

55M

Total Intrest

8M

Trans Amount

45M

Trans Count

656K

Card_Category	Sum of Revenue	Sum of Total_Trans_Amt	Sum of Interest_Earned
Blue	46139398	36957875	64,95,887.74
Silver	5586332	4586746	8,12,081.28
Gold	2454072	2024078	3,73,784.16
Platinum	1135608	953314	1,61,629.05
Total	55315410	44522013	78,43,382.23

Low

Med

High

Week_Start_Date

All

F

M

Silver

Gold

Blue

Platinum

Q4

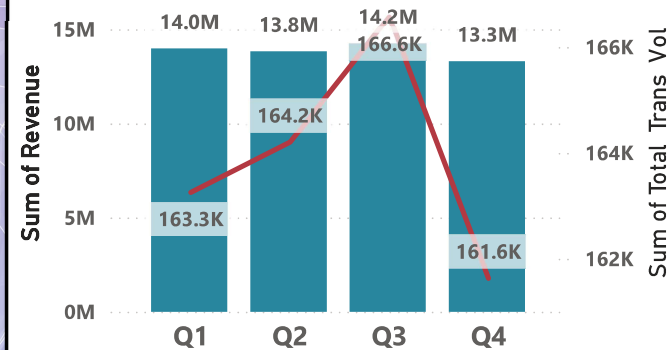
Q2

Q3

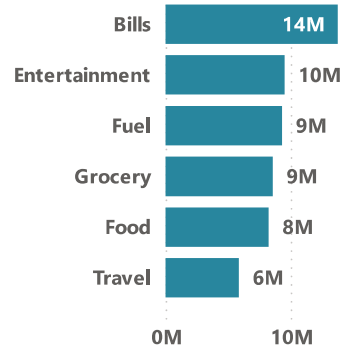
Q1

QTR Revenue and Total Trans Count

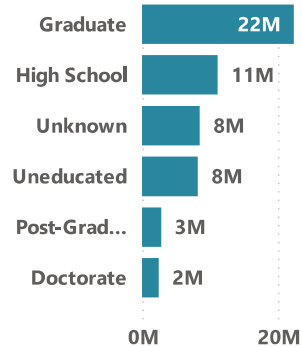
● Sum of Revenue ● Sum of Total_Trans_Vol



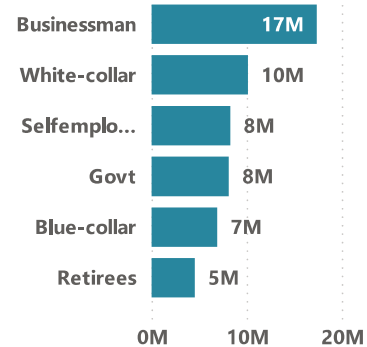
Revenue by Expenditure Type



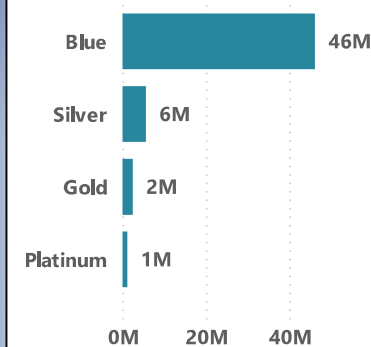
Revenue by Graduate



Revenue by Customer job



ustomer Acq Card



Revenue by Use Chip

