

Amazon Products Sales Analysis

amazon

\$2.18M

YTD Sales

\$811.09K

QTD Sales

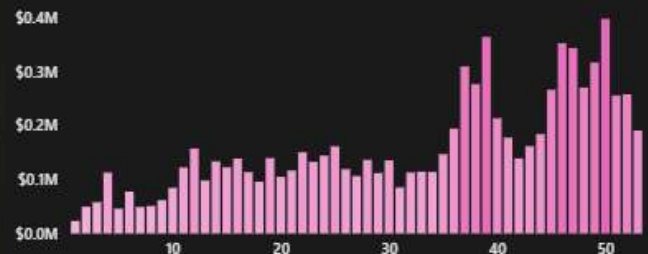
27.75K

YTD Products Sold

19M

YTD Reviews

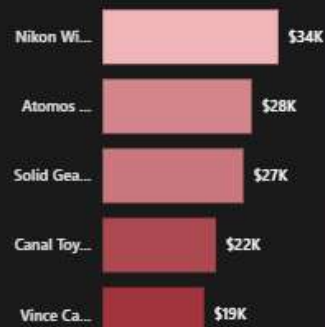
Sales by Week



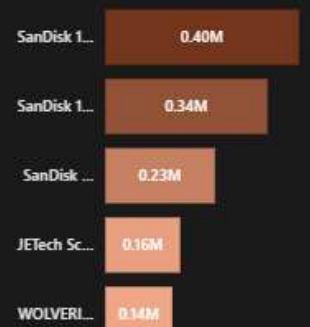
Sales by Month Name



Top 5 Products by YTD Sales



Top 5 Products by YTD Reviews



Sale By Product Category

Product Category	YTD Sales	QTD Sales	%GT YTD Sales
Men Shoes	\$9,40,266.00	\$3,25,090.00	43.18%
Camera	\$4,92,521.00	\$1,88,381.00	22.62%
Men Clothes	\$3,57,644.00	\$1,36,700.00	16.42%
Car Accessories	\$2,37,290.00	\$91,359.00	10.90%
Toys	\$1,10,839.00	\$30,382.00	5.09%
Mobile & Accessories	\$39,178.00	\$39,178.00	1.80%
Total	\$21,77,738.00	\$8,11,090.00	100.00%

Filter

Product C...

All

Qtr

All