



## Uber Trip Analysis | Overview Analysis

Date  
01-06-2024 - 30-06-2024

City  
All

103.7K  
Total Bookings

\$1.6M  
Total Booking value

\$15.0  
Avg Booking Value

347K miles  
Total Trip Distance

3 miles  
Avg Trip Distance

16min  
Avg Trip Time

Overview Analysis

Time Analysis

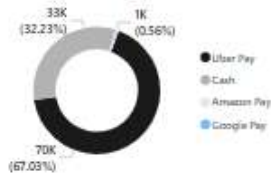
Details

Total Bookings

Total Booking value

Total Trip Distance

Total Bookings by Payment\_type



Total Bookings by Trip (Day/Night)



Total Bookings by Day



Location Analysis

Most Frequent Pickup Point

Penn Station/Madison Sq...

Most Frequent Dropoff Point

Upper East Side North


Farthest Trip

Pickup: Lower East Side – Drop-off: Crown Heights North (...)

Vehicle Type Analysis

Vehicle	Total Bookings	Total Booking value	Avg Booking Value	Total Trip Distance
UberXL	16698	\$2,49,424	\$15	55442
UberX	38744	\$5,83,880	\$15	130874
Uber Green	14498	\$2,16,181	\$15	48538
Uber Comfort	17078	\$2,53,995	\$15	56563
Uber Black	16710	\$2,50,192	\$15	55893

Total Bookings by Location



Most Preferred Vehicle For location Pickup





# Uber Trip Analysis | Time Analysis

Date01-06-202430-06-2024

CityAll

103.7K  
Total Bookings

\$1.6M  
Total Booking value

\$15.0  
Avg Booking Value

347K miles  
Total Trip Distance

3 miles  
Avg Trip Distance

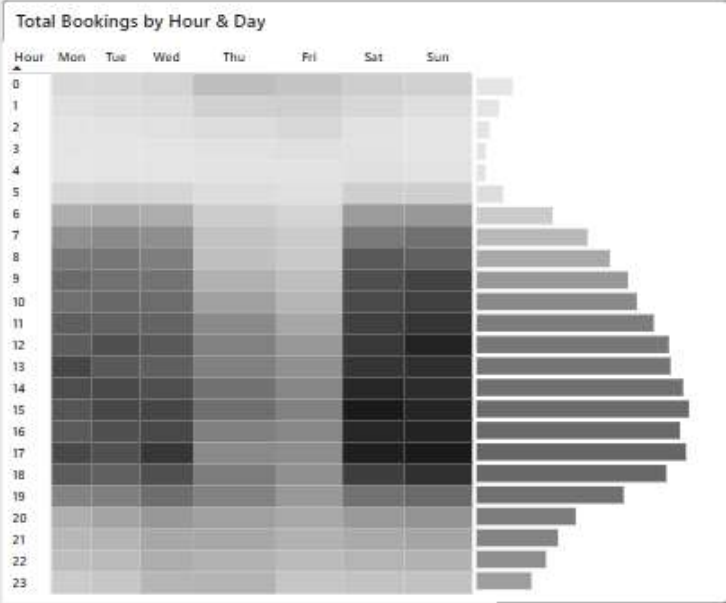
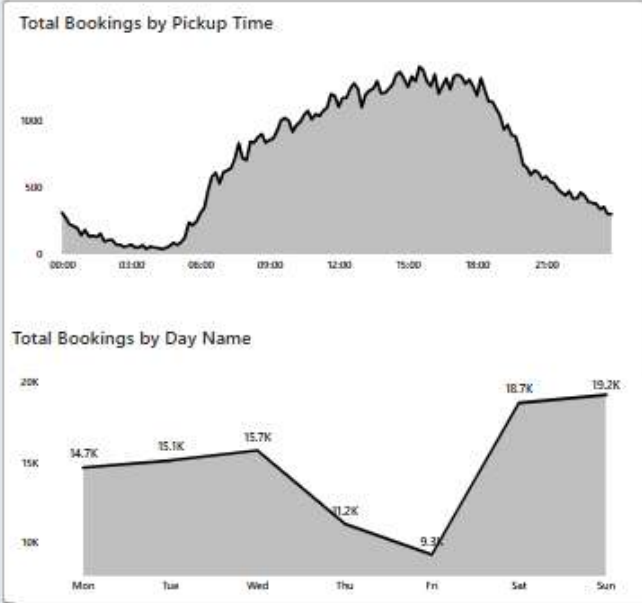
16min  
Avg Trip Time

- Overview Analysis
- Time Analysis
- Details

Total Bookings

Total Booking value

Total Trip Distance



Overview Analysis

Time Analysis

Details

# Uber Trip Analysis | Details



Trip ID	Pickup Date	Pickup Hour	Vehicle	Payment type	No of Passenger	Trip Distance	Booking value	Pickup Location	Total Bookings
1	01 June 2024	00:42:50	UberX	Uber Pay	1	6	\$21.5	East Village	1.0
2	01 June 2024	00:06:29	Uber Black	Cash	1	2	\$8.0	Lincoln Square East	1.0
3	01 June 2024	00:08:05	Uber Black	Cash	1	3	\$13.0	Sutton Place/Turtle Bay North	1.0
4	01 June 2024	00:28:20	UberX	Cash	1	2	\$9.0	Prospect-Lefferts Gardens	1.0
5	01 June 2024	00:38:05	Uber Black	Cash	1	2	\$8.0	Garment District	1.0
6	01 June 2024	00:06:00	UberX	Cash	6	3	\$14.0	Central Harlem	1.0
7	01 June 2024	00:40:41	UberX	Cash	2	2	\$8.5	Lincoln Square East	1.0
8	01 June 2024	00:32:01	Uber Comfort	Cash	2	4	\$12.5	Clinton East	1.0
9	01 June 2024	00:20:27	Uber Green	Cash	1	1	\$5.5	Clinton East	1.0
10	01 June 2024	00:54:40	UberX	Uber Pay	2	2	\$11.6	Lenox Hill East	1.0
11	01 June 2024	00:18:51	UberXL	Uber Pay	1	7	\$28.5	Clinton East	1.0
12	01 June 2024	00:17:18	Uber Comfort	Uber Pay	2	13	\$36.5	Kips Bay	1.0
13	01 June 2024	00:00:31	Uber Green	Cash	1	13	\$37.0	JFK Airport	1.0
14	01 June 2024	00:21:51	UberXL	Cash	1	1	\$5.5	Clinton East	1.0
15	01 June 2024	00:29:31	UberX	Cash	1	9	\$27.0	Morningside Heights	1.0
16	01 June 2024	00:46:55	Uber Black	Uber Pay	1	2	\$10.4	Kips Bay	1.0
17	01 June 2024	00:46:26	UberXL	Uber Pay	1	3	\$13.0	Midtown North	1.0
18	01 June 2024	00:14:47	Uber Comfort	Uber Pay	1	3	\$14.6	Greenwich Village South	1.0
19	01 June 2024	00:42:52	UberXL	Uber Pay	1	6	\$21.3	East Williamsburg	1.0
20	01 June 2024	00:20:49	Uber Green	Uber Pay	1	2	\$8.6	Clinton East	1.0
21	01 June 2024	00:44:00	Uber Comfort	Cash	1	2	\$8.5	Fort Greene	1.0
22	01 June 2024	00:04:52	UberXL	Uber Pay	1	6	\$25.5	Penn Station/Madison Sq West	1.0
23	01 June 2024	00:50:26	Uber Comfort	Uber Pay	1	2	\$10.5	Penn Station/Madison Sq West	1.0
24	01 June 2024	00:03:50	Uber Comfort	Uber Pay	1	5	\$21.2	Clinton East	1.0
26	01 June 2024	00:02:46	UberX	Cash	1	1	\$7.0	East Village	1.0
27	01 June 2024	00:11:35	Uber Green	Cash	1	2	\$7.0	Clinton East	1.0
28	01 June 2024	00:42:11	UberX	Uber Pay	1	8	\$33.2	Kips Bay	1.0
29	01 June 2024	00:23:24	UberXL	Uber Pay	1	7	\$23.5	Kips Bay	1.0
Total					146478	347310	\$15,53,672.0		103728.0