

Week No Total Bookings Total Revenue

	5716	₹ 7,16,13,369
W 19	11076	₹ 14,07,13,020
W 20	10166	₹ 12,85,98,765
W 21	9816	₹ 12,52,66,176
W 22	10202	₹ 12,96,09,069
W 23	9807	₹ 12,37,89,948
W 24	11015	₹ 13,95,83,930
W 25	10204	₹ 12,95,58,544
W 26	9795	₹ 12,46,24,861
W 27	10866	₹ 13,78,19,495
W 28	10721	₹ 13,63,00,386
W 29	9802	₹ 12,49,64,422
W 30	8542	₹ 10,82,66,696
W 31	6572	₹ 8,42,00,266
W 32	290	₹ 38,62,282
Total	134590	₹ 1,70,87,71,229

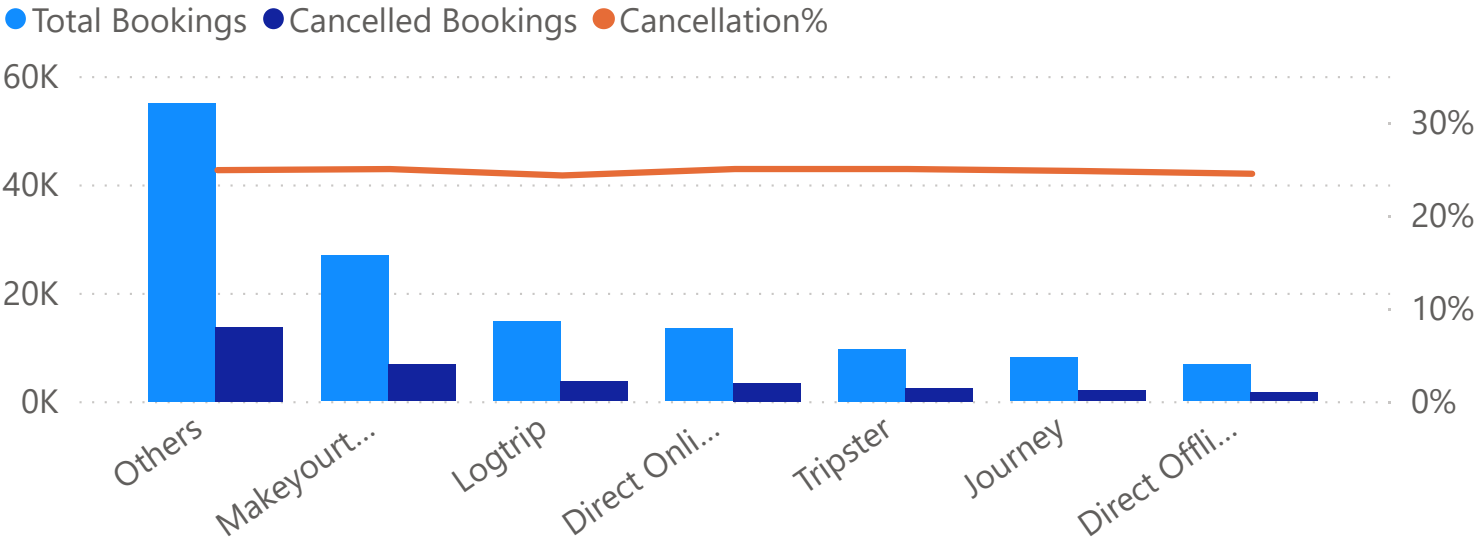
Day Type			
Select all	(Blank)	Weekeday	Weekend

Average Rating	Average Days	Total Guest	Occupancy %
3.6	2.4	274K	58.31%

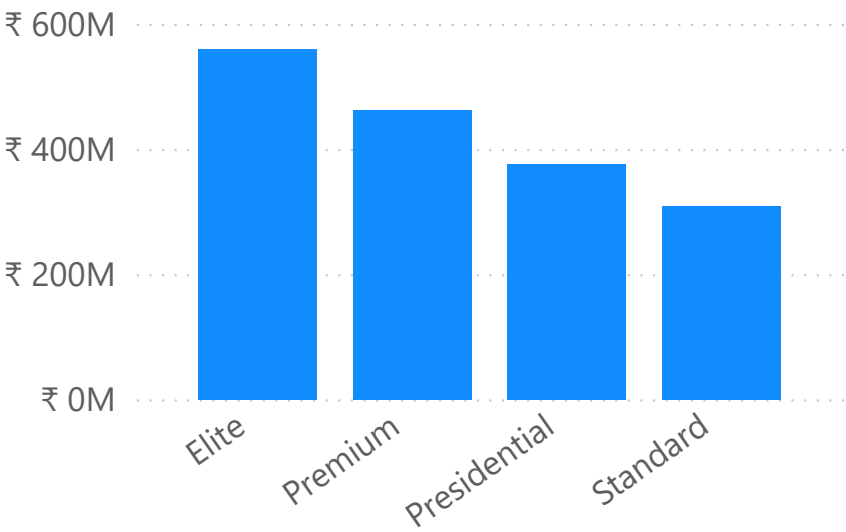
Total Revenue

City		Room Category	
Mumbai	₹ 669M	Luxury	₹ 1,053M
Bangalore	₹ 420M	Business	₹ 656M
Hyderabad	₹ 325M		
Delhi	₹ 295M		

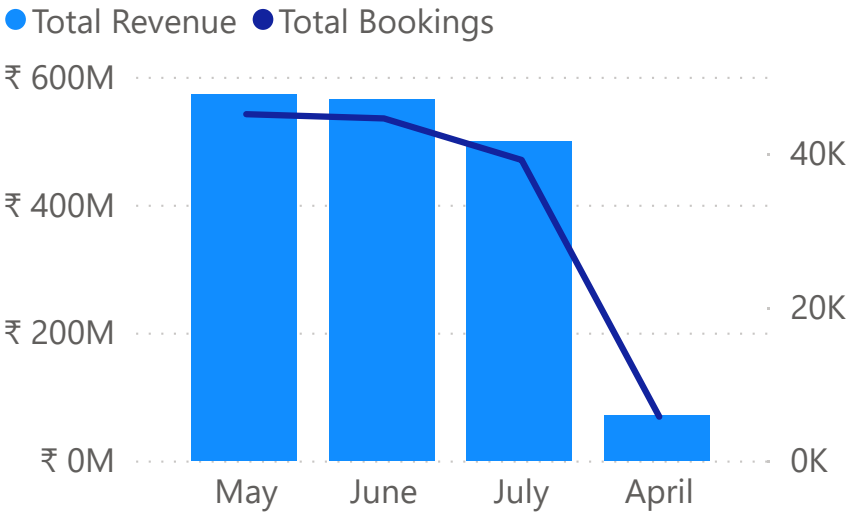
Booking Platform



Room Type



Booking Month



Property Name

