

Filter By City

All

Filter By Room Type

All

Filter By Rating

All

May 22

Jun 22

Jul 22

W 19

W 20

W 21

W 22

W 23

W 24

W 25

W 26

W 27

W 28

>

Revenue

1.69bn

↑ 0.00

RevPar

7.34K

↑ 0.00

DSRN

2.53K

→ 0.00

Occupancy %

57.79%

↑ 0.00

ADR

12.70K

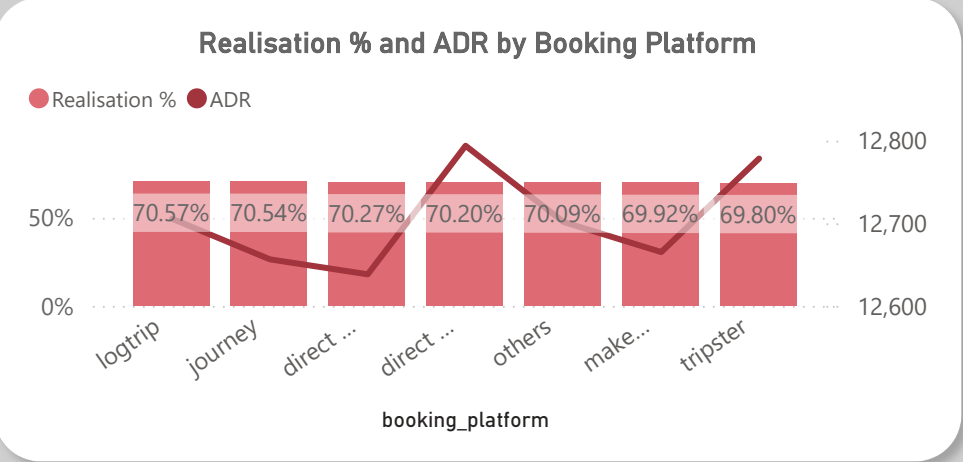
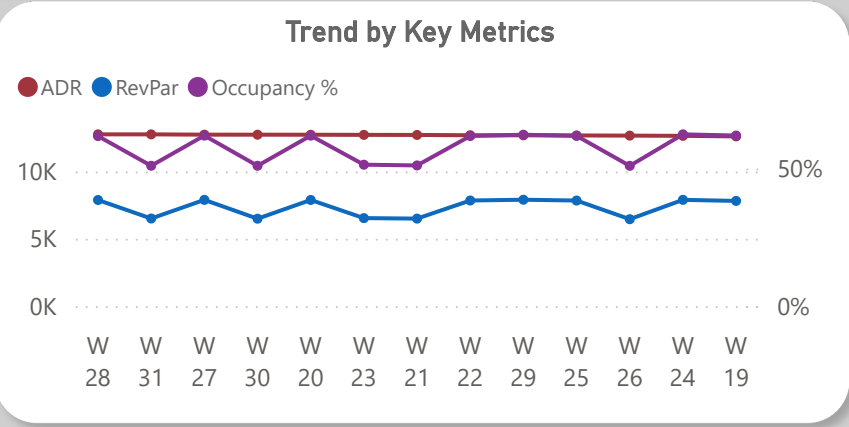
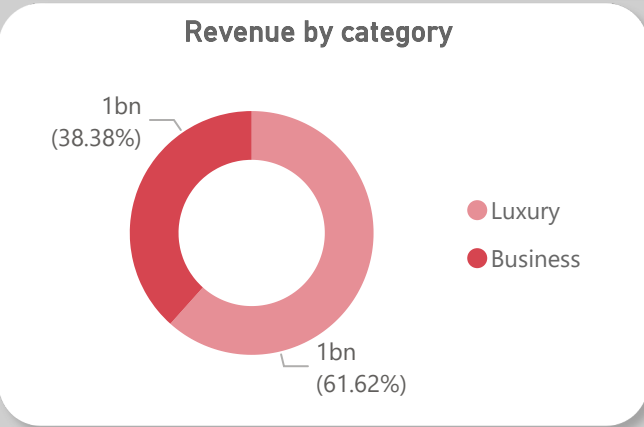
↑ 0.00

Realization %

70.14%

↓ 0.00

day_type	RevPar	Occupancy %	ADR	Realisation %
Weekday	7,082.53	55.85%	12,682.41	69.94%
Weekend	7,971.63	62.64%	12,725.49	70.59%
Total	7,336.56	57.79%	12,695.75	70.14%



propert y_id	property_na me	city	Reven ue	RevPar	Occup ancy %	ADR	DSR N	DBR N	DUR N	Realisat ion %	Cancell ation %	Avera ge Ratin g
16559	Atliq Exotica	Mumbai	117M	10,629	65.9%	16,141	121	80	56	70.4%	24.6%	4.32
17559	Atliq Exotica	Mumbai	93M	10,107	66.1%	15,293	101	67	47	70.8%	24.0%	4.32
18562	Atliq Bay	Hyderabad	68M	6,216	65.8%	9,446	121	80	56	70.2%	24.7%	4.31
17561	Atliq Blu	Mumbai	73M	9,447	66.2%	14,271	85	56	39	70.1%	24.4%	4.30
17563	Atliq Palace	Mumbai	100M	10,592	66.1%	16,016	104	69	49	70.7%	24.4%	4.29
19560	Atliq City	Bangalore	81M	8,965	65.5%	13,680	99	65	45	69.0%	26.5%	4.28
19562	Atliq Bay	Bangalore	81M	9,312	65.7%	14,183	96	63	44	70.5%	24.3%	4.28
16561	Atliq Blu	Delhi	57M	8,612	65.7%	13,115	73	48	33	69.9%	25.6%	4.28
16563	Atliq Palace	Delhi	88M	8,269	66.3%	12,480	117	78	54	70.0%	25.2%	4.27
18560	Atliq City	Hyderabad	60M	6,068	66.1%	9,185	109	72	51	70.9%	24.1%	4.26
16558	Atliq Grands	Delhi	36M	7,525	65.8%	11,436	52	34	24	70.0%	25.1%	4.25
18561	Atliq Blu	Hyderabad	55M	5,679	65.5%	8,676	107	70	49	70.4%	24.3%	4.25
19561	Atliq Blu	Bangalore	72M	6,774	53.2%	12,722	117	62	43	69.8%	24.6%	3.08
18563	Atliq Palace	Hyderabad	44M	5,014	52.9%	9,480	97	51	36	69.6%	26.0%	3.07
16562	Atliq Bay	Delhi	56M	6,254	53.4%	11,712	98	52	36	69.3%	25.2%	3.07
18558	Atliq Grands	Hyderabad	46M	5,514	53.4%	10,331	91	49	34	69.7%	25.1%	3.06
17558	Atliq Grands	Mumbai	74M	7,953	53.6%	14,839	102	55	38	69.9%	25.7%	3.05
Total			1688M	7,337	57.8%	12,696	2,528	1,461	1,025	70.1%	24.8%	3.62