

# Super Store Sales Dashboard

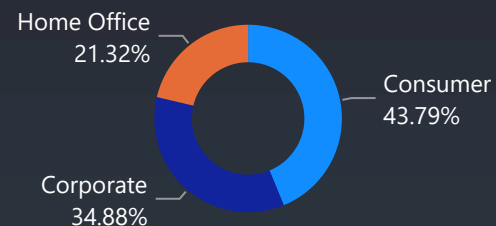
Central

East

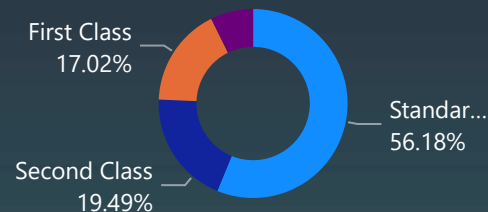
South

West

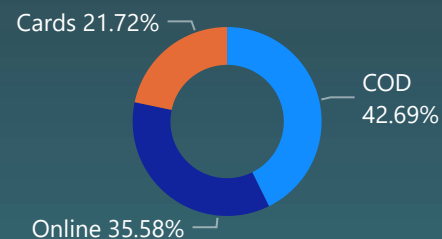
## Coustermer Segmentation by Sales



## Coustermer Segmentation by Ship Mode



## Coustermer Segmentation by Payment



Sales  
522.44K

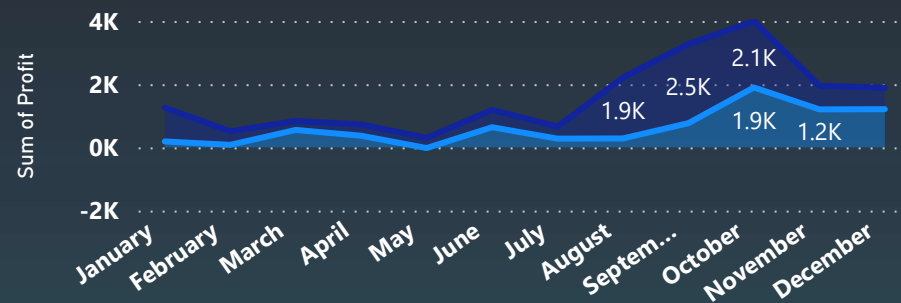
Total Profit  
67.86K

Total Order  
7298

Avg. Time  
4

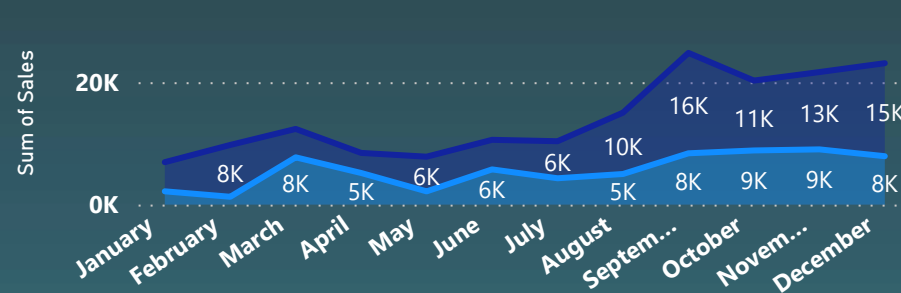
## Profit per month

Year ● 2019 ● 2020



## Sales per month

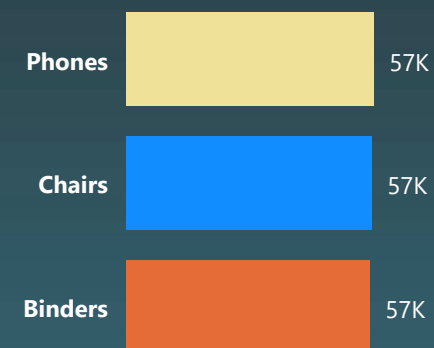
Year ● 2019 ● 2020



## Sales by Shipment Mode



## Sales by Sub-Category



## Sum of Profit, Sum of Sales, Count of Returns and Sum of Quantity by State



## Sales by Category

