




**Team 9**

**J.K. Rowling's  
Creative Kids**

**Mentor : Pavani Ganapuram**

# Team Members



**Nisha Bhagat**

MCKV Institute of Engineering  
(MAKAUT)



**Shailja Rani**

Birla Institute of Technology,  
Mesra, Patna Campus




**Rishika Agrawal**

Vellore Institute of Technology,  
Vellore



**Nirmayi Kelkar**

Pune Institute of Computer  
Technology



**Nidhi Singhal**

Meerut Institute of Engineering  
and Technology

# Problem Statement

**Theme:** A shortage of female role models is a major barrier – as is a lack of understanding of how technology can enable women to change the world.

- To build Job Shadowing Platform
- Female Technology Professionals
- Daily Routines, Challenges & Successes
- Availability for Job Shadowing Slots
- Scheduling Appointments
- Feedback Mechanism
- Report Submission
- Smooth UI Experience



## Tech Stack

### MERN



# Business Understanding

This application will help both the female job aspirants and the female job professionals. The aspirants can shadow the leading professionals to achieve success. The professionals can guide the aspirants to do better in their respective fields.



## Front end



### User Functions:

- Sign Up
- Log In
- Job Shadow Request
- Job Shadow Availability
- Feedback
- Report Submission

### Professional User Functions:

- Sign Up
- Log In
- Post availability
- My Appointments
- Feedback
- Report Submission

# Back end

## Model Layer:

User Model, Availability Model, Request Model , Feedback Model , Report Model, Admin Model, Professional Model

## Controller Layer :

Authorization Controller, Admin Controller , User Controller , Professional User Controller

## Actors:

User , Professional User , Admin

# Software Requirements

## Front-end:

- HTML
- CSS
- JavaScript
- BootStrap
- React

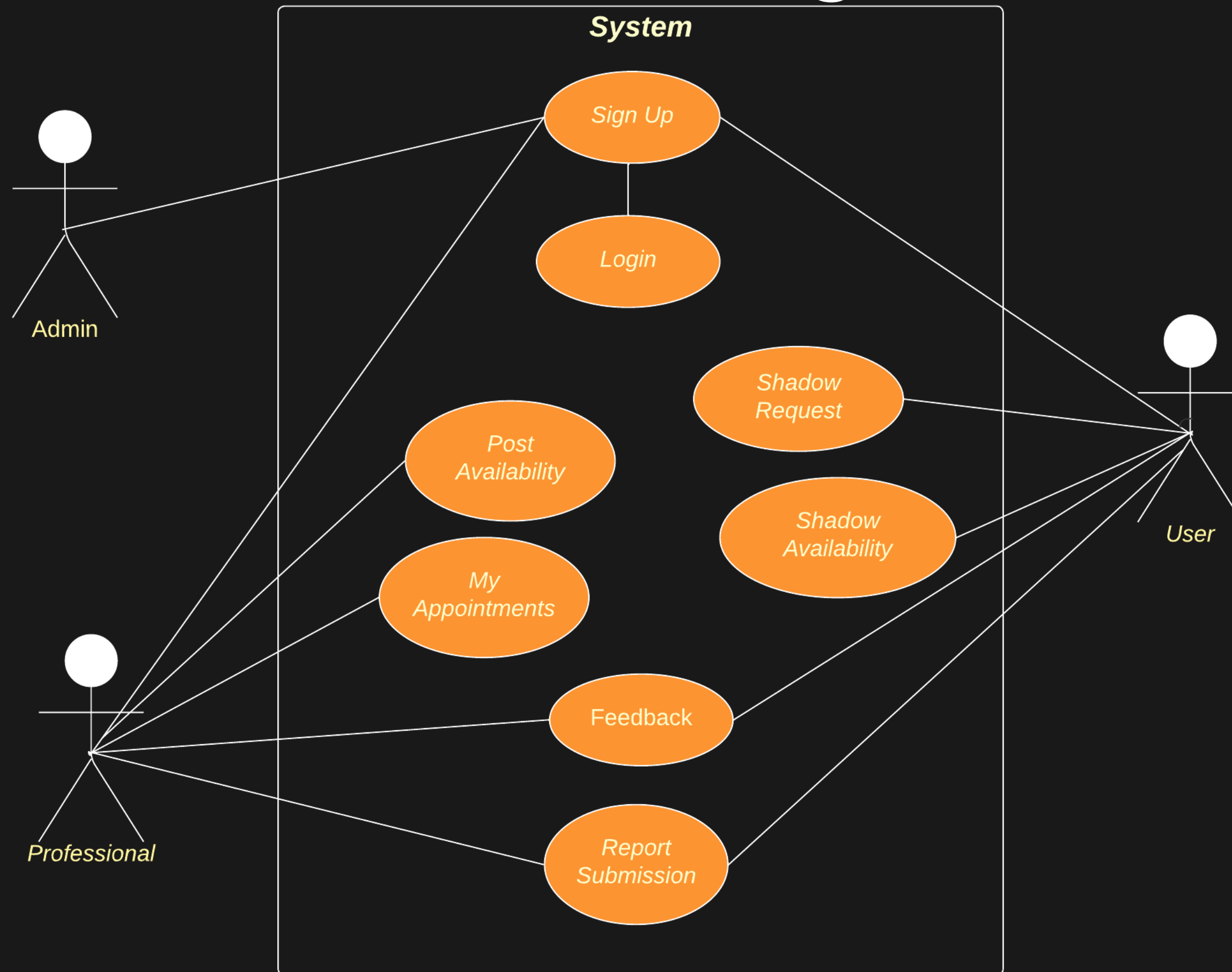
## Server Side

- Node JS
- Express JS

## Database

- Mongo DB

# Use Case Diagram



# E-R Diagram

```

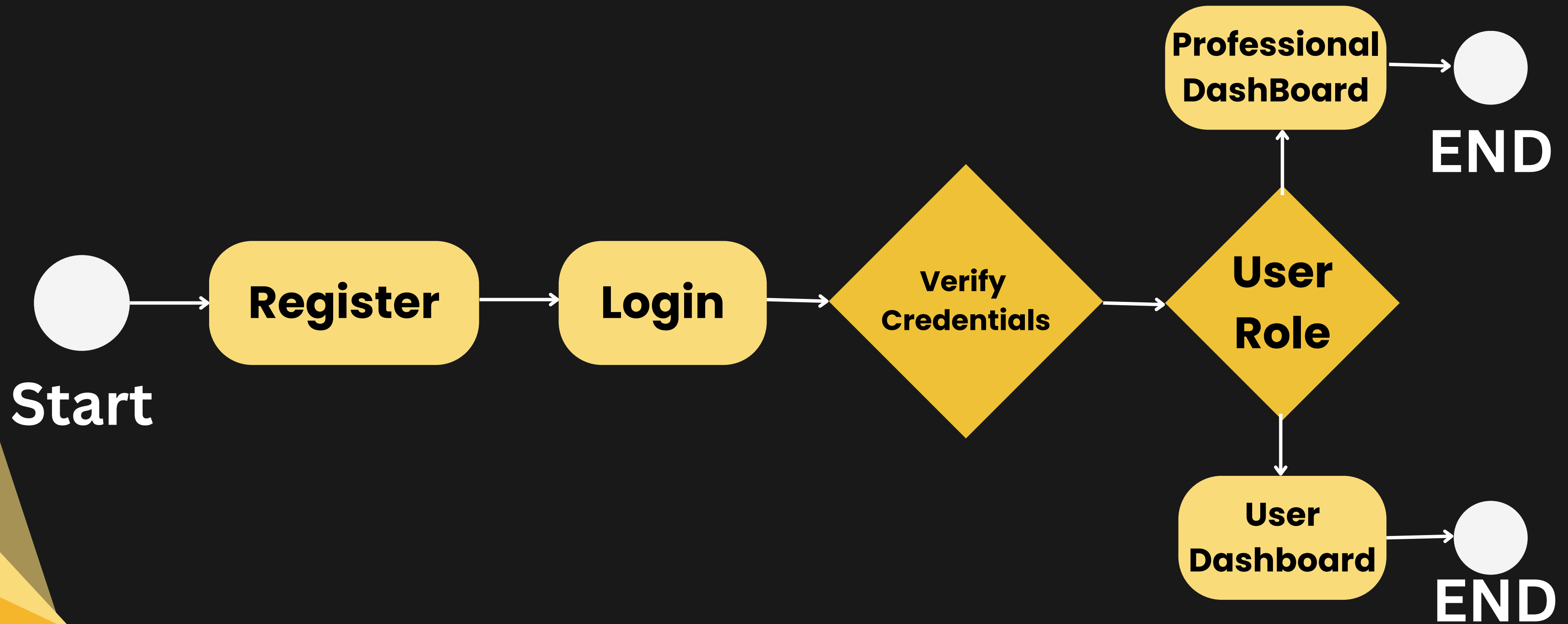
    erDiagram
        REGISTER ||--o{ USER_INFO : "has"
        REGISTER ||--o{ USER_REQUESTED_PROOF : "has"
        USER_INFO ||--o{ REQUEST : "has"
        REQUEST ||--o{ JOB_REQUEST : "has"
        REQUEST ||--o{ REPORT : "has"
        USER_REQUESTED_PROOF ||--o{ FEEDBACK : "has"
        FEEDBACK ||--o{ REPORT : "has"
        PROF_INFO ||--o{ POST : "has"
        PROF_INFO ||--o{ REPORT : "has"

        REGISTER {
            string FIRST_NAME
            string LAST_NAME
            string EMAIL
            string PASSWORD
        }
        USER_INFO {
            string EMAIL
            string LAST_NAME
            string FIRST_NAME
            string USER_TYPE
            string PASSWORD
        }
        FEEDBACK {
            string NAME
            string MSG
            string PHONE
            string COMPANY
            string EMAIL
        }
        PROF_INFO {
            string NAME
            string PHONE
            string MSG
            string COMPANY
            string EMAIL
        }
        REPORT {
            string NAME
            string UPLOAD_FILE
            string MENTORS_NAME
            string TECH_DOMAIN
        }
        AVAILABILITY {
            string NAME
            string FROM_DATE
            string TO_DATE
        }
        JOB_REQUEST {
            string LOCATION
            string NAME
            string EMAIL
            string DURATION
            string TEAM_DOMAIN
        }

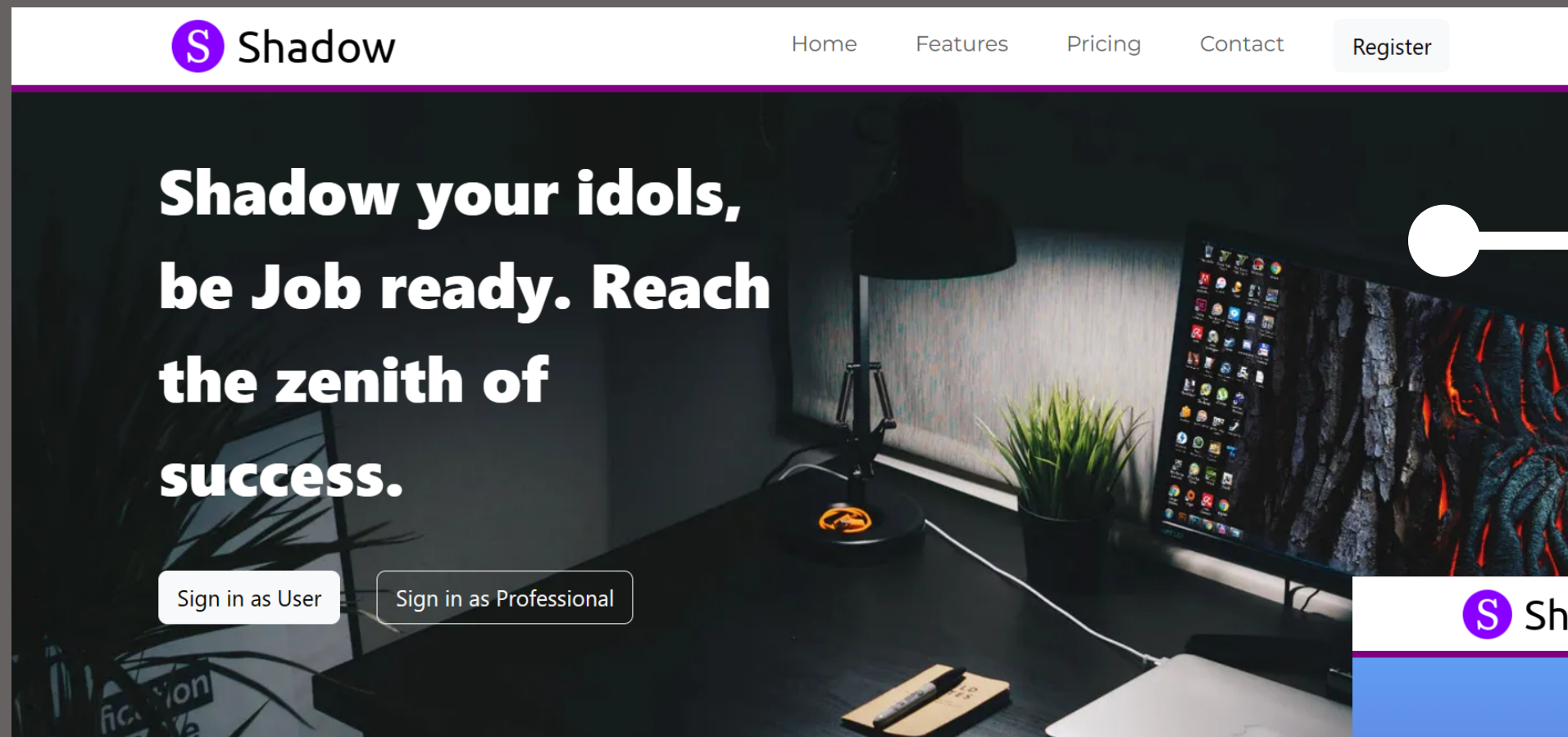
        REGISTER }|--o{ USER_INFO : "REQUEST"
        REGISTER }|--o{ USER_REQUESTED_PROOF : "REQUESTED PROOF"
        USER_INFO }|--o{ REQUEST : "REQUEST"
        REQUEST }|--o{ JOB_REQUEST : "REQUEST"
        REQUEST }|--o{ REPORT : "REQUEST"
        USER_REQUESTED_PROOF }|--o{ FEEDBACK : "REQUESTED PROOF"
        FEEDBACK }|--o{ REPORT : "REQUESTED PROOF"
        PROF_INFO }|--o{ POST : "REQUESTED PROOF"
        PROF_INFO }|--o{ REPORT : "REQUESTED PROOF"
  
```



# Activity Diagram – Registration Page

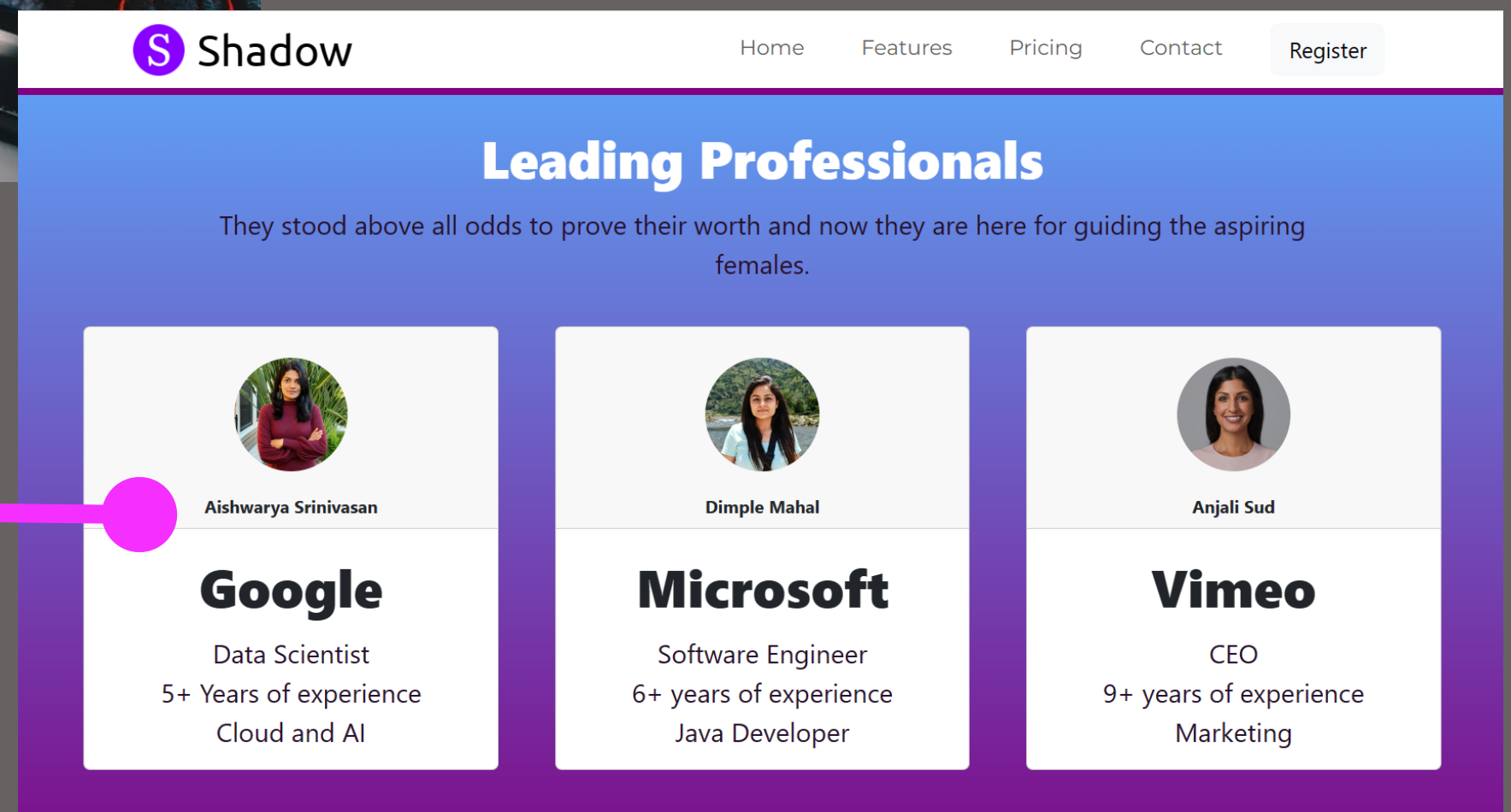


# HomePage



Sign In

Professionals



S Shadow

[Home](#)[Features](#)[Pricing](#)[Contact](#)[Register](#)

## A Plan for everyone's need

A wide range of plans for users and professionals of all domains and affordable by all.

FREE

\$0

1 session per week  
Access to premium prof.  
Mentoring in group

Sign up

Premium for Users

\$500/month

Priority over free users  
3 sessions per week  
Track Progress

Sign up

Premium for Professionals

\$300/week

Appointments scheduling  
as per leisure.  
Mentor min. 3 users/week

Sign up

Pricing

S Shadow

[Home](#)[Features](#)[Pricing](#)[Contact](#)[Register](#)

✓ Job Shadow Request

✓ Post Availability

✓ Job Shadow Availability

✓ Report Submission

✓ My Appointments

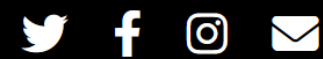
✓ Give Feedback

Features

# Be job ready. Join us.

Sign in as User

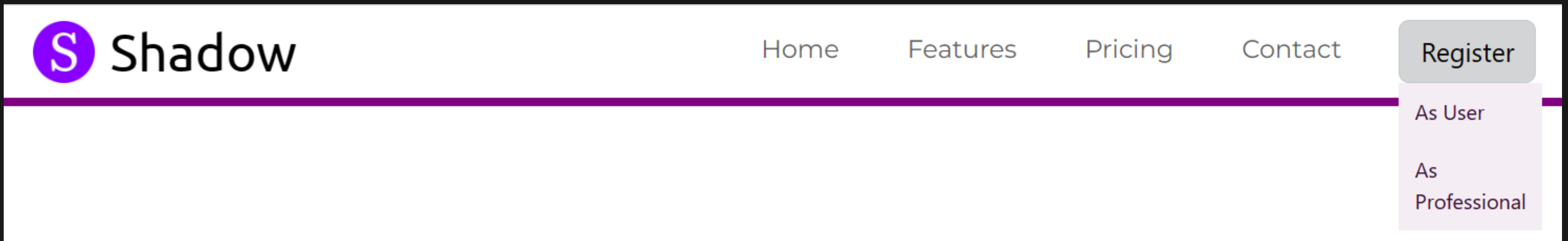
Sign in as Professional



© Copyright 2023 Shadow

Footer

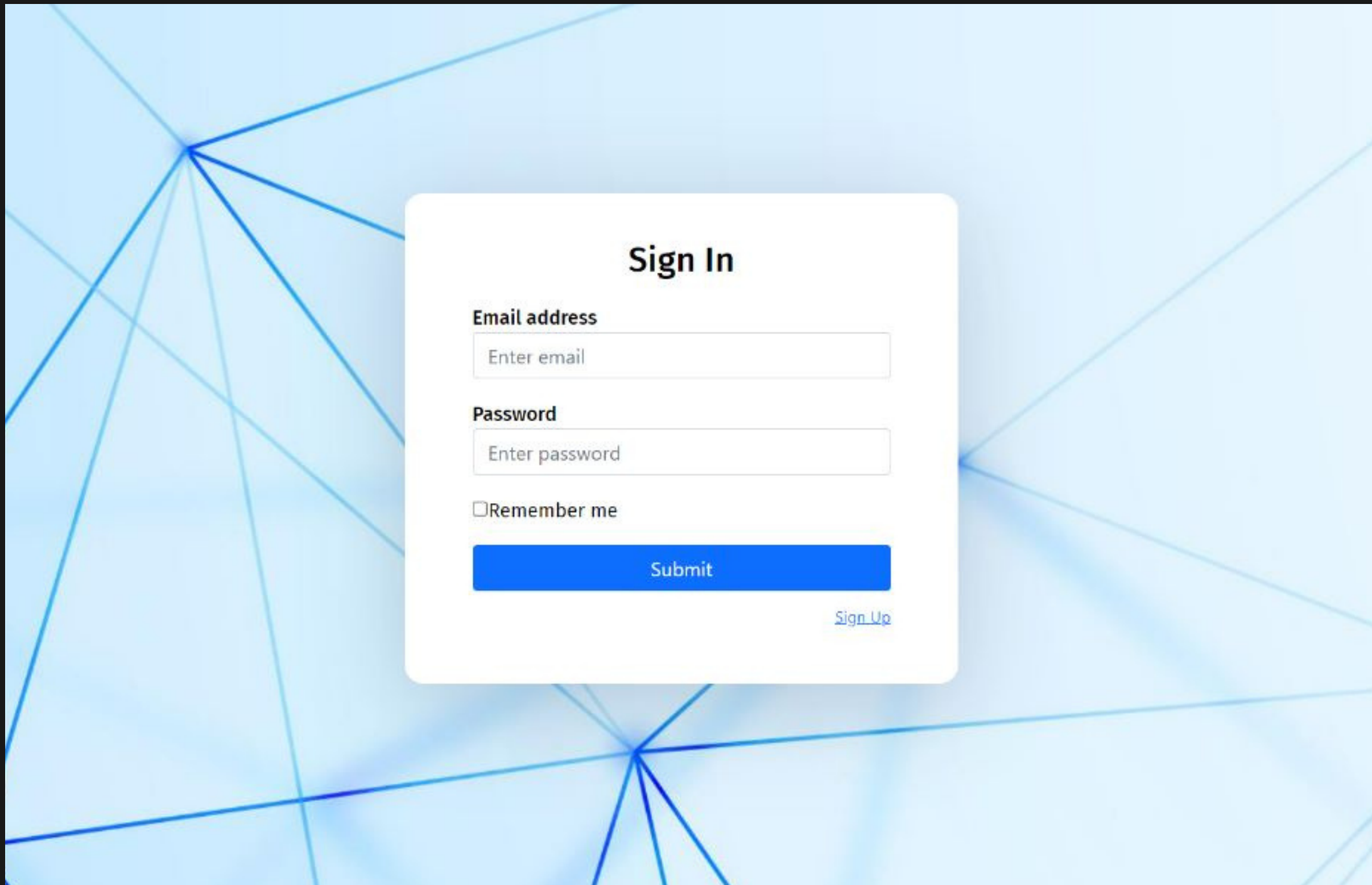
# HomePage



# Sign Up/ Register Page:

The screenshot shows a 'Sign Up' form on a light blue background with a geometric pattern. The form is a white card with the title 'Sign Up' at the top. Below the title are two radio buttons for 'Register As' with options 'User' (selected) and 'Admin'. The form contains four input fields: 'First name', 'Last name', 'Email address', and 'Password'. Each field has a placeholder text: 'First name', 'Last name', 'Enter email', and 'Enter password'. Below the input fields is a blue 'Sign Up' button. At the bottom right of the form, there is a link that says 'Already registered [sign in?](#)'.

# Sign In:



**Sign In**

**Email address**

**Password**

☐ Remember me

[Sign Up](#)

## ➤➤ User's DashBoard

✓ **Job Shadow Request**

✓ **Report Submission**

✓ **Job Shadow Availability**

✓ **Give Feedback**

## ➤➤ Professional's DashBoard

✓ **Post Availability**

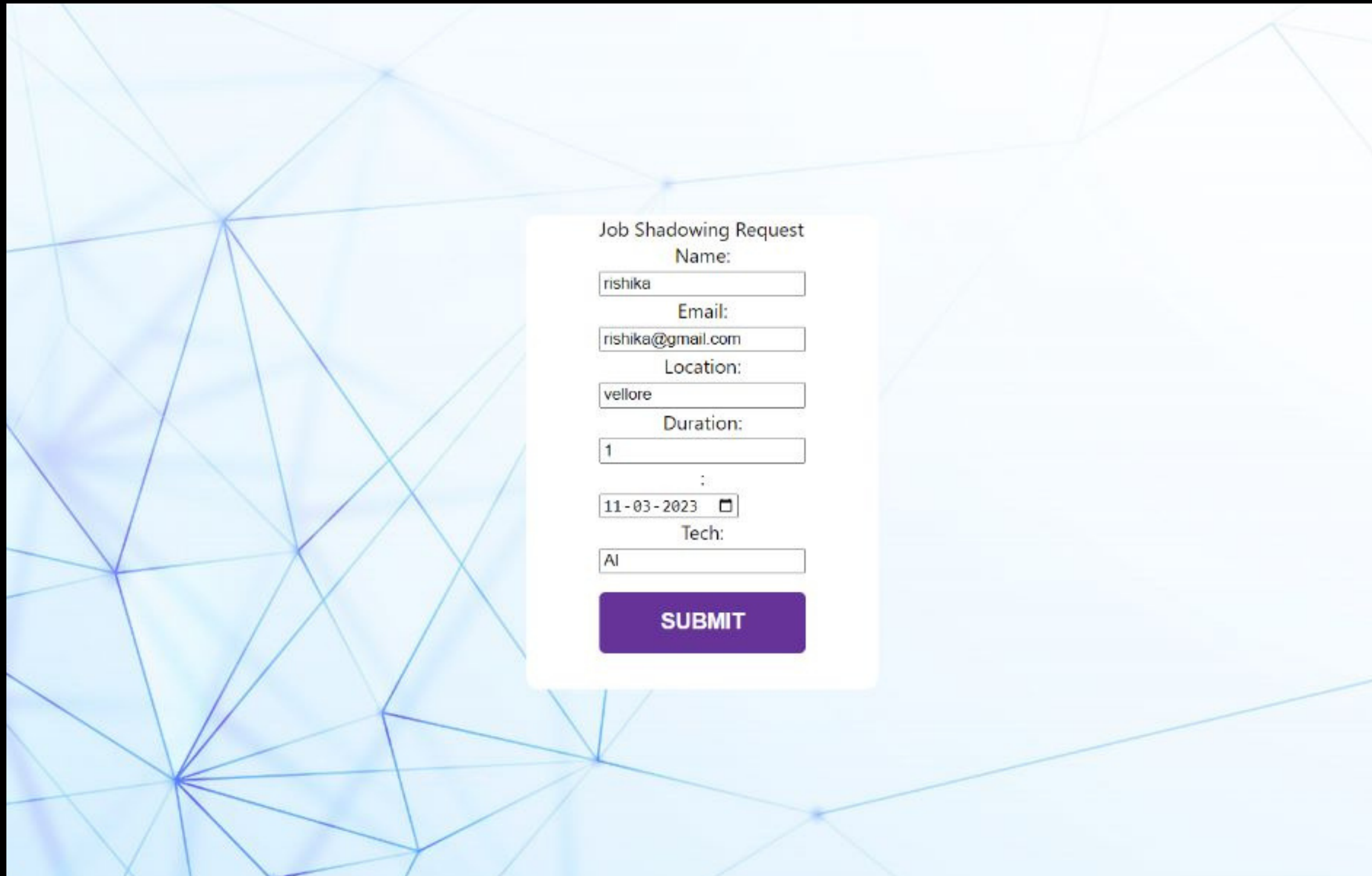
✓ **Report Submission**

✓ **My Appointments**

✓ **Give Feedback**



# Job Shadowing Request Form

A screenshot of a web form titled "Job Shadowing Request" set against a light blue background with a faint geometric pattern of lines and dots. The form is a white rectangular box with a thin border. It contains several input fields for personal and request details, followed by a purple "SUBMIT" button.

Job Shadowing Request

Name:

Email:

Location:

Duration:

:

☐

Tech:

**SUBMIT**



# Job Shadowing Availability Form

## Job Shadowing Availability

Name:

From Date:

11-03-2023




To Date:

11-03-2023



SUBMIT



# Feedback Form

## GET IN TOUCH

Name

---

Email

---

Person You Shadowed

---


Contact Number

---

Message

---

SUBMIT



# Report Submission Form


## Report Submission

Select a File to upload

Choose File

No file chosen

Upload File



# Search User on Dashboard

SUBMIT

Name: Nirmayi Kelkar

From Date: 2023-03-19T00:00:00.000Z


To Date: 2023-03-20T00:00:00.000Z

Name: Nirmayi Kelkar


From Date: 2023-03-19T00:00:00.000Z

To Date: 2023-03-20T00:00:00.000Z

# GIT Hub Repo

 Search or jump to...

[Pull requests](#) [Issues](#) [Codespaces](#) [Marketplace](#) [Explore](#)


 iamneo-production / [c9b6c853-7733-4ba2-930e-7e03009bbe8a](#) Public

[Edit Pins](#) [Watch 0](#) [Fork 0](#) [Star 0](#)

[Code](#) [Issues](#) [Pull requests](#) [Actions](#) [Projects](#) [Wiki](#) [Security](#) [Insights](#)

[main](#) [4 branches](#) [0 tags](#)













[Go to file](#) [Add file](#) [Code](#)

 Rishika631 Add files via upload

5b4c802

now

6 commits

 .github/workflows	build	2 days ago
 Report Submission	Add files via upload	now
 availability	Add files via upload	5 minutes ago
 client	Add files via upload	5 minutes ago
 dashboard_prof	Add files via upload	5 minutes ago
 dashboard_users	Add files via upload	5 minutes ago
 feedbackform	Add files via upload	2 minutes ago
 homepage_main	Add files via upload	2 minutes ago
 homepage_prof	Add files via upload	2 mi
 homepage_users	Add files via upload	2 mi
 profreg	Add files via upload	2 mi
 request	Add files via upload	

About

[https://sonarcloud.io/summary/overall?id=examly-test\\_c9b6c853-7733-4ba2-930e-7e03009bbe8a](https://sonarcloud.io/summary/overall?id=examly-test_c9b6c853-7733-4ba2-930e-7e03009bbe8a)

 Readme

 0 stars













 0 watching

 0 forks

Releases

No releases published

[Create a new release](#)

 feedbackform	Add files via upload	2 minutes ago
 homepage_main	Add files via upload	2 minutes ago
 homepage_prof	Add files via upload	2 minutes ago
 homepage_users	Add files via upload	2 minutes ago
 profreg	Add files via upload	2 minutes ago
 request	Add files via upload	now
 search_dash_board	Add files via upload	now
 server	Add files via upload	now
 userreg	Add files via upload	now
 README.md	Add files via upload	now
 package-lock.json	Add files via upload	now
 sonar-project.properties	property file	2 days ago

README.md

virtusa-hackathon

No releases published  
[Create a new release](#)

## Packages

No packages published  
[Publish your first package](#)

## Contributors 2

 neojarvis

 Rishika631

## Languages

HTML 48.5%

JavaScript 27.2%

CSS 23.7%

EJS 0.6%

# ► Non Functional Requirements

- User Friendly Interface
- Security
- Performance
- Compatibility
- Accessibility

# What's Next ?

- Mail Confirmation
- Reset Password
- Pricing and Payment
- Admin Participation



# Thank You