

CAR SALES ANALYSIS

Date

1/2/2022

12/31/2023

23906

Total Sale

27.09%

QOQ Sale

672M

Total Revenue

27.76%

QOQ Revenue

5108

Female Car sale

18798

Male Car sale

11K

Manual Cars

13K

Auto Cars

Transmission

- ☐ Auto
- ☐ Manual

Body Style

- ☐ Hardtop
- ☐ Hatchback
- ☐ Passenger
- ☐ Sedan
- ☐ SUV

Engine

- ☐ Double Overhead C...
- ☐ Overhead Camshaft

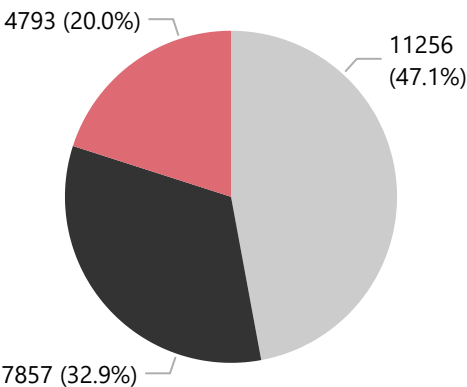
Gender

- ☐ Female
- ☐ Male

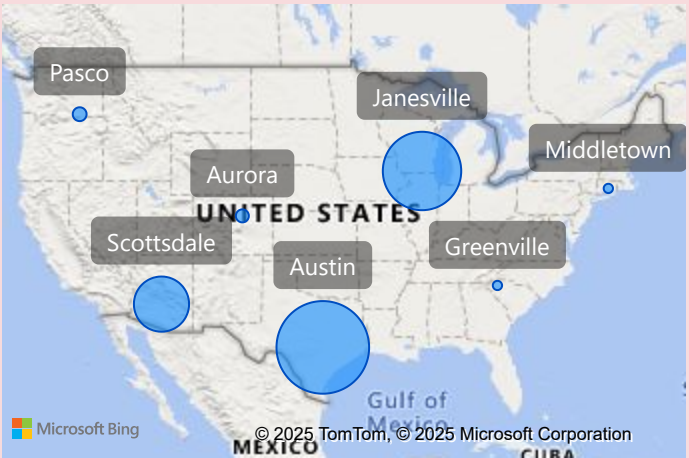
Total Sale by Year, Quarter and Month



Total Sale by Color

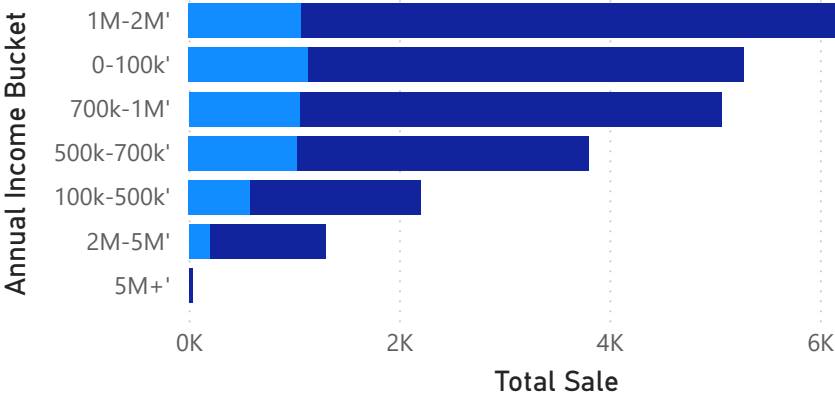


Total Sale by Dealer_Region



Total Sale by Annual Income Bucket and Gender

Gender Female Male



Total Revenue by Top 5 Company

