

CREDIT CARD TRANSACTION REPORT

55.32M

Sum of Revenue

45M

Sum of Total_Trans_Amt

7.84M

Sum of Interest_Earned

Week_Start_Date

All

Card Category

All

Q2

Q1

Q4

F

M

Card_Category	Sum of Revenue	Sum of Total_Trans_Amt	Sum of Interest_Earned
---------------	----------------	------------------------	------------------------

Blue	46,139,397.74	36957875	6,495,887.74
------	---------------	----------	--------------


Gold	2,454,072.16	2024078	373,784.16
------	--------------	---------	------------

Platinum	1,135,608.05	953314	161,629.05
----------	--------------	--------	------------

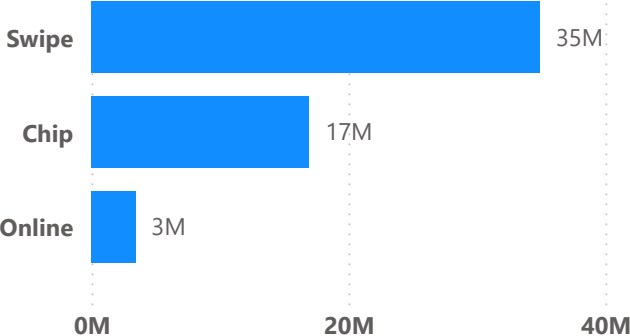
Silver	5,586,332.28	4586746	812,081.28
--------	--------------	---------	------------

Total	55,315,410.23	44522013	7,843,382.23
--------------	----------------------	-----------------	---------------------

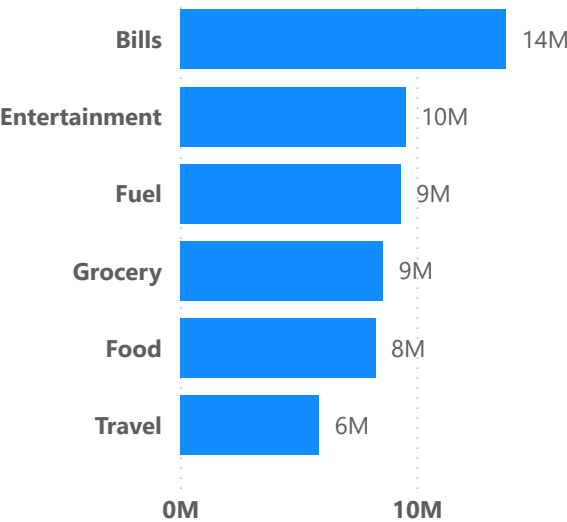
Sum of Revenue by Card_Category



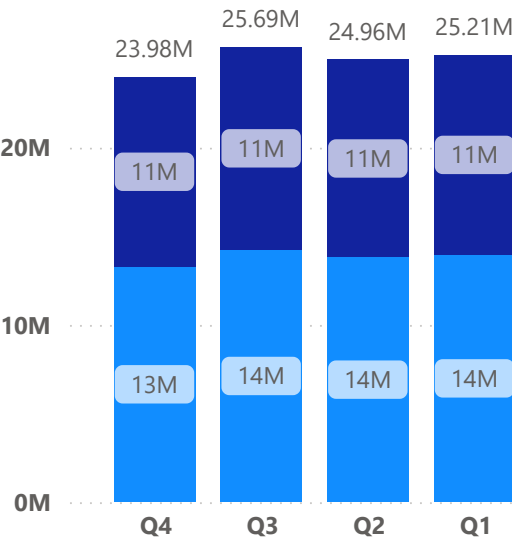
Sum of Revenue by Use Chip



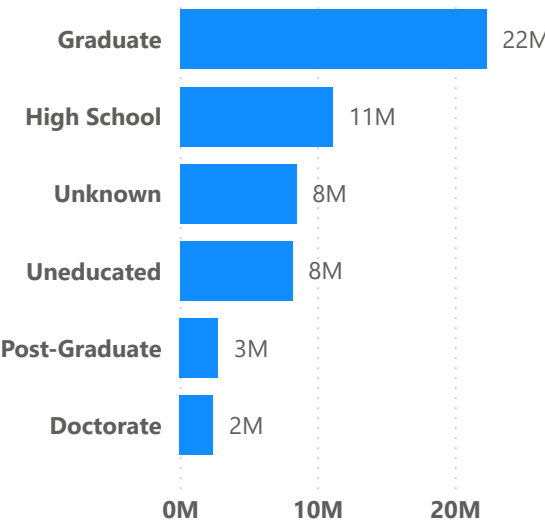
Sum of Revenue by Exp Type



Quarter Wise Revenue



Sum of Revenue by Education_Level



Sum of Revenue by Customer_Job

