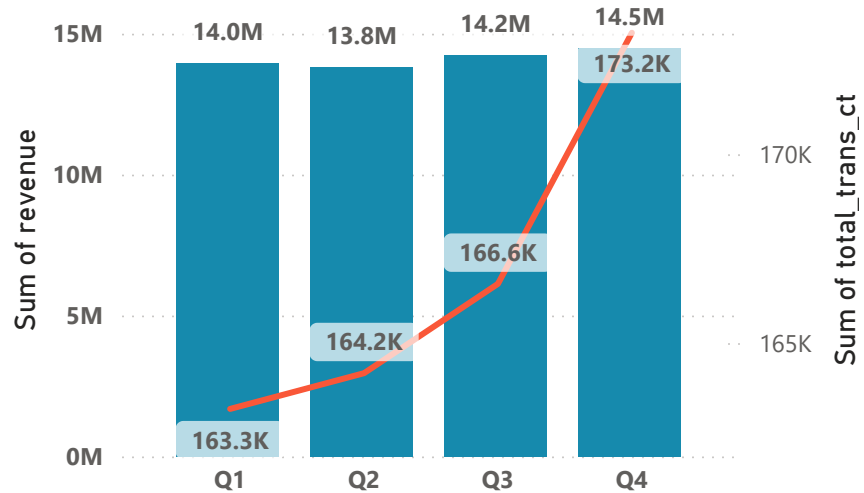


Credit Card Transaction Report

QTR Revenue and total trans count

● Sum of revenue ● Sum of total_trans_ct



Revenue

57M

Total Interest

8.0M

Amount

45.5M

Count

667.2K

Q4

Q3

Q2

Q1

Gold

Silver

Blue

Platinum

F

M

Low

Med

High

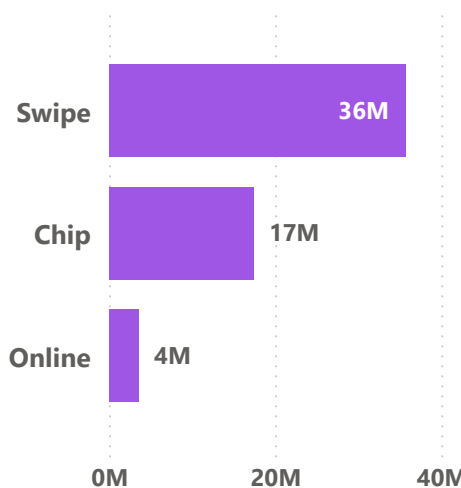
| card_category | Sum of revenue | Sum of total_trans_amt | Sum of interest_earned |
|---------------|----------------|------------------------|------------------------|
| Blue | 47188612 | 37840749 | 66,14,172.62 |
| Gold | 2533682 | 2091362 | 3,84,755.16 |
| Platinum | 1135608 | 953314 | 1,61,629.05 |
| Silver | 5659109 | 4647596 | 8,21,922.98 |
| Total | 56517011 | 45533021 | 79,82,479.81 |

Week_Start_Date

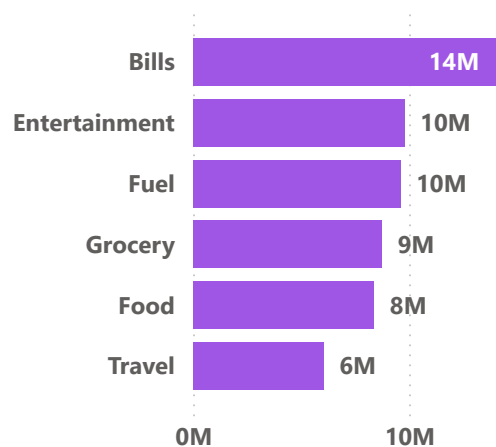
All



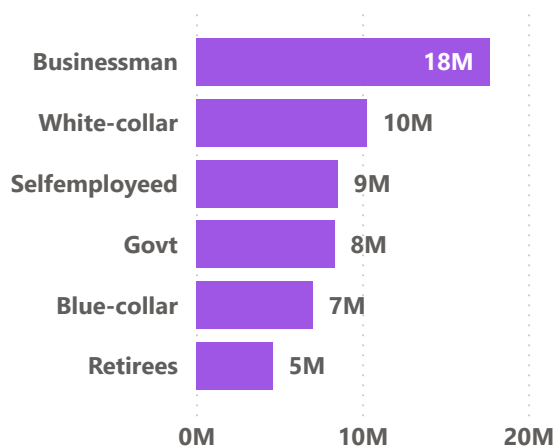
Revenue by card type



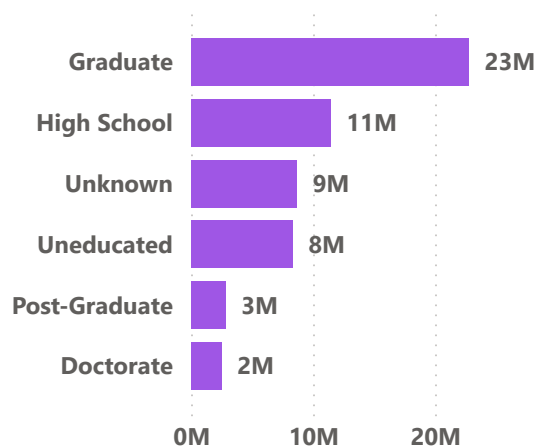
Revenue by Expenditure type



Revenue by Profession



Revenue by Education



Revenue by card category

