

# OYO SALES DATA

Filter by City

All

Filter by room class

All

May 22

Jun 22

Jul 22

W 19

W 20

W 21

W 22

W 23

W 24

W 25

W 26

W 27

W 28

W 29

W 30

W 31

Revenue

1.04bn

↓ -0.5%

RevPar

7,247

↓ -0.5%

DSRN

1577

↓ -0.5%

Occupancy %

57.6%

↓ -0.2%

ADR

12.58K

↓ -0.3%

Realisation

70.2%

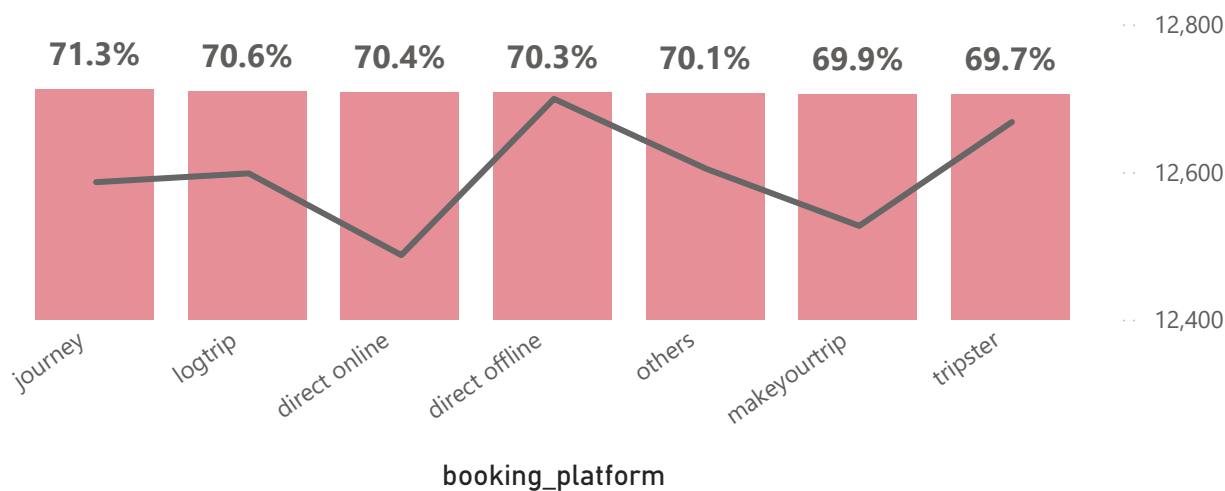
↓ -1.3%

% values in bottom are Week on Week Change

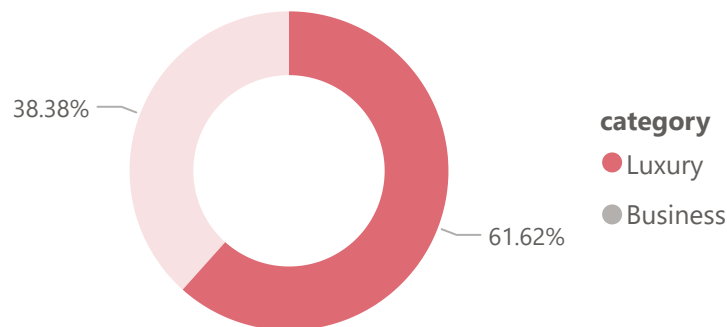
Day Type	RevPAR	Occupancy %	ADR	Realisation %
Weekday	7,003	55.6%	12,586	70.1%
Weekend	7,857	62.5%	12,581	70.4%
Total	7,247	57.6%	12,584	70.2%

## Realisation % and ADR by Platform

● Realisation % ● ADR

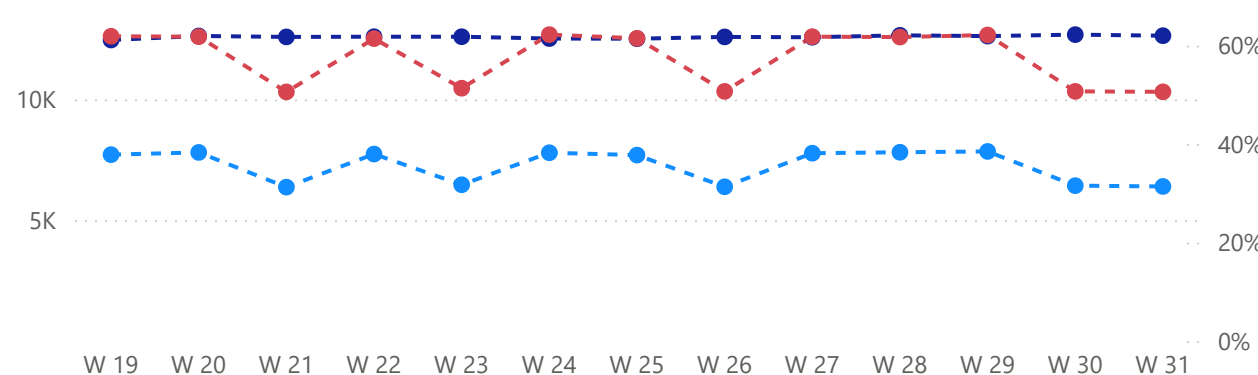


## % Revenue by category



## Trend by Key Metrics

● RevPAR ● ADR ● Occupancy %



## Property by Key Metrics

property_id	property_name	city	Revenue	Total Bookings	RevPAR	Occupancy %	ADR	DSRN	DBRN	DURN	Realisation %	Cancellation %	Average Rating
16559	Atliq Exotica	Mumbai	117M	7251	10,629	65.9%	16,141	121	80	56	70.4%	24.6%	4.32
18562	Atliq Bay	Hyderabad	68M	7246	6,216	65.8%	9,446	121	80	56	70.2%	24.7%	4.31
18561	Atliq Blu	Hyderabad	55M	6374	5,679	65.5%	8,676	107	70	49	70.4%	24.3%	4.25
17559	Atliq Exotica	Mumbai	93M	6074	10,107	66.1%	15,293	101	67	47	70.8%	24.0%	4.32
19562	Atliq Bay	Bangalore	81M	5736	9,312	65.7%	14,183	96	63	44	70.5%	24.3%	4.28
19561	Atliq Blu	Bangalore	72M	5669	6,774	53.2%	12,722	117	62	43	69.8%	24.6%	3.08
18559	Atliq Exotica	Hyderabad	47M	5192	4,061	44.6%	9,111	128	57	40	70.6%	24.3%	2.33
17561	Atliq Blu	Mumbai	73M	5120	9,447	66.2%	14,271	85	56	39	70.1%	24.4%	4.30
17558	Atliq Grands	Mumbai	74M	4975	7,953	53.6%	14,839	102	55	38	69.9%	25.7%	3.05
16562	Atliq Bay	Delhi	56M	4762	6,254	53.4%	11,712	98	52	36	69.3%	25.2%	3.07
19559	Atliq Exotica	Bangalore	59M	4645	6,851	53.7%	12,751	95	51	36	70.8%	24.5%	3.04
18558	Atliq	Hvderabad	46M	4420	5,514	53.4%	10,331	91	49	34	69.7%	25.1%	3.06
Total			1040M	82644	7,247	57.6%	12,584	1577	908	637	70.2%	24.7%	3.62

RevPAR - Revenue per available room | DSRN - Daily sellable room nights | ADR - Average Daily Rate | DBRN - Daily Booked Room Nights | DURN - Daily Utilized Room Nights