

Total sales:\$5
01,240

region

Central

501,240

primary region



Central

No of orders
:2,323

Region

Central

2,323

primary region



Central

No of cus-
tomers:2,323

Region
Central

2,323

Number of
prod-
ucts:2,323

Region
Central

2,323

First order DA

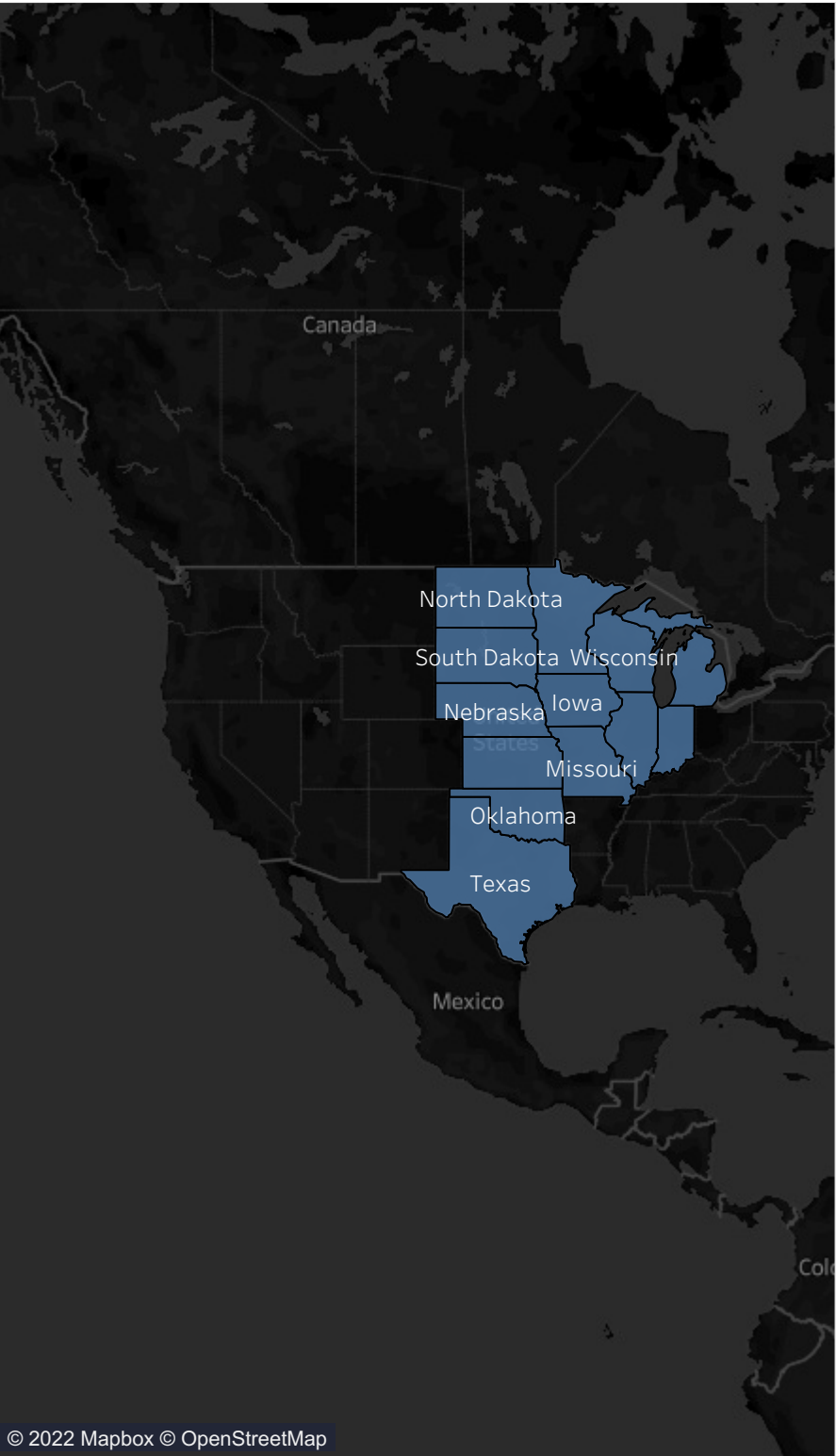
TE:1/3/2014

Region	
Central	501,240

Average sales
per or-
der:\$215.8

Region
Central

Central map

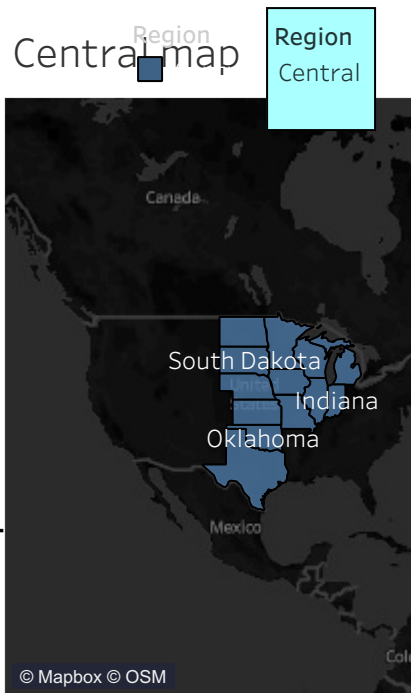


Region

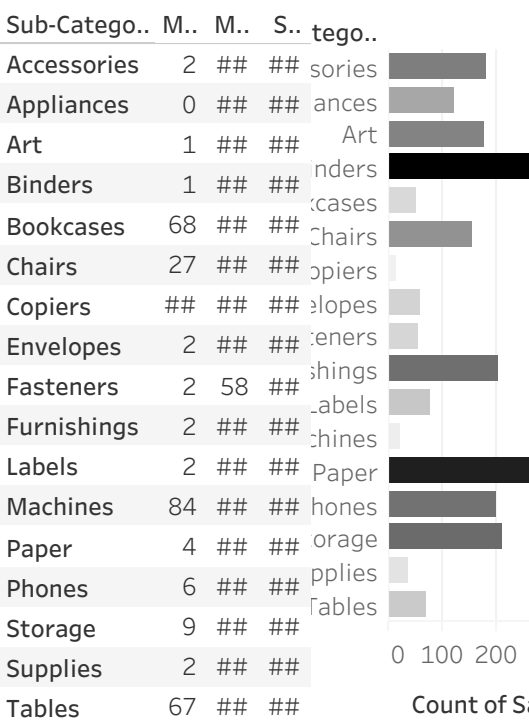
- Central

Sales dashboard

Total sales
:\$501,240
No of
orders
No of cust
omers:2,323
Number of
prod-
First order
ucts:2,323
DATE:1/3/2014
Average sales
per
order:\$215.8



sc table 1 count of sales 1

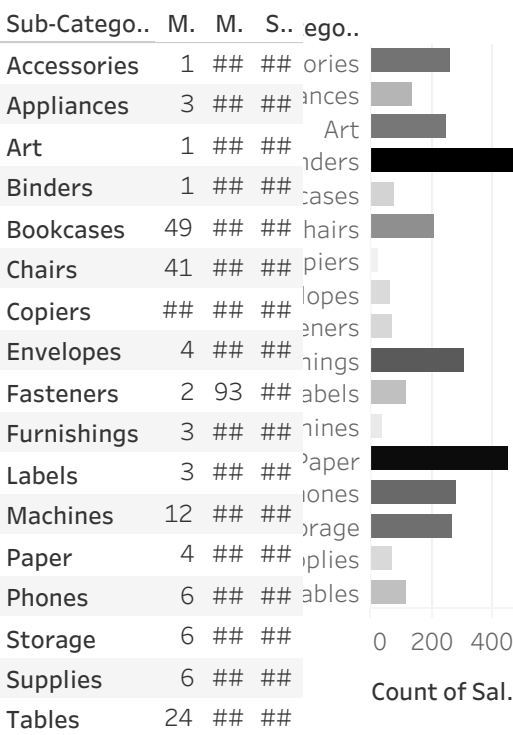


west map

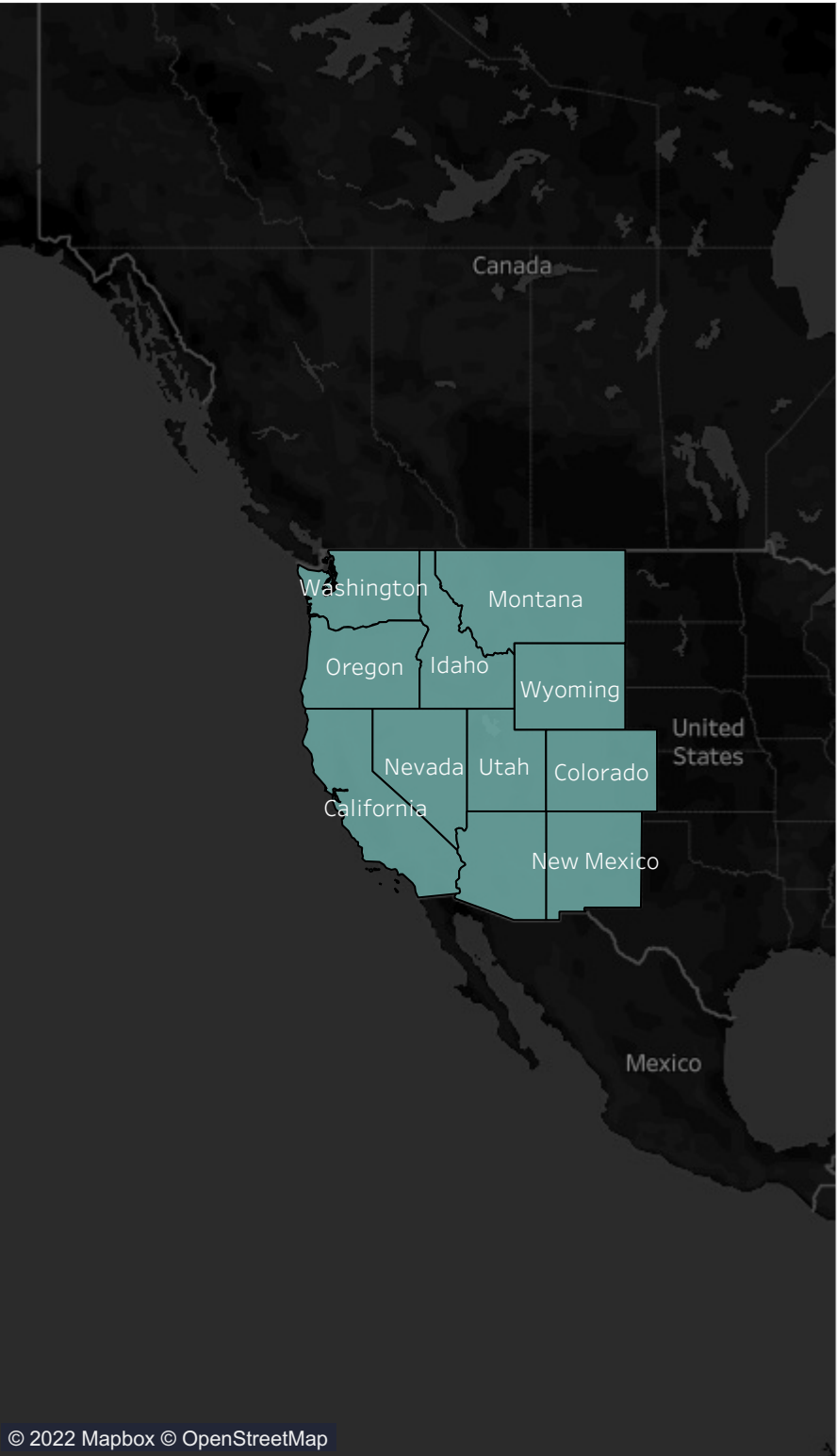


Total sales:\$
725,458
Number of
Orders:3,203
Number of
Customers:3,
Number of
Prod-
First order D
ucts:3,203
ATE:1/6/2014
Average sales per
Order :226.5

sc table 2 count of sales 2



west map



Region

- West

Total sales:\$7
25,458

Region	
West	725,458

Number of Orders:3,203

Region	
West	3,203

Number of
Cus-
tomers:3,203

Region	
West	3,203

Number of
Prod-
ucts:3,203

Region	
West	3,203

First order DA

TE:1/6/2014

Region	
West	725,458

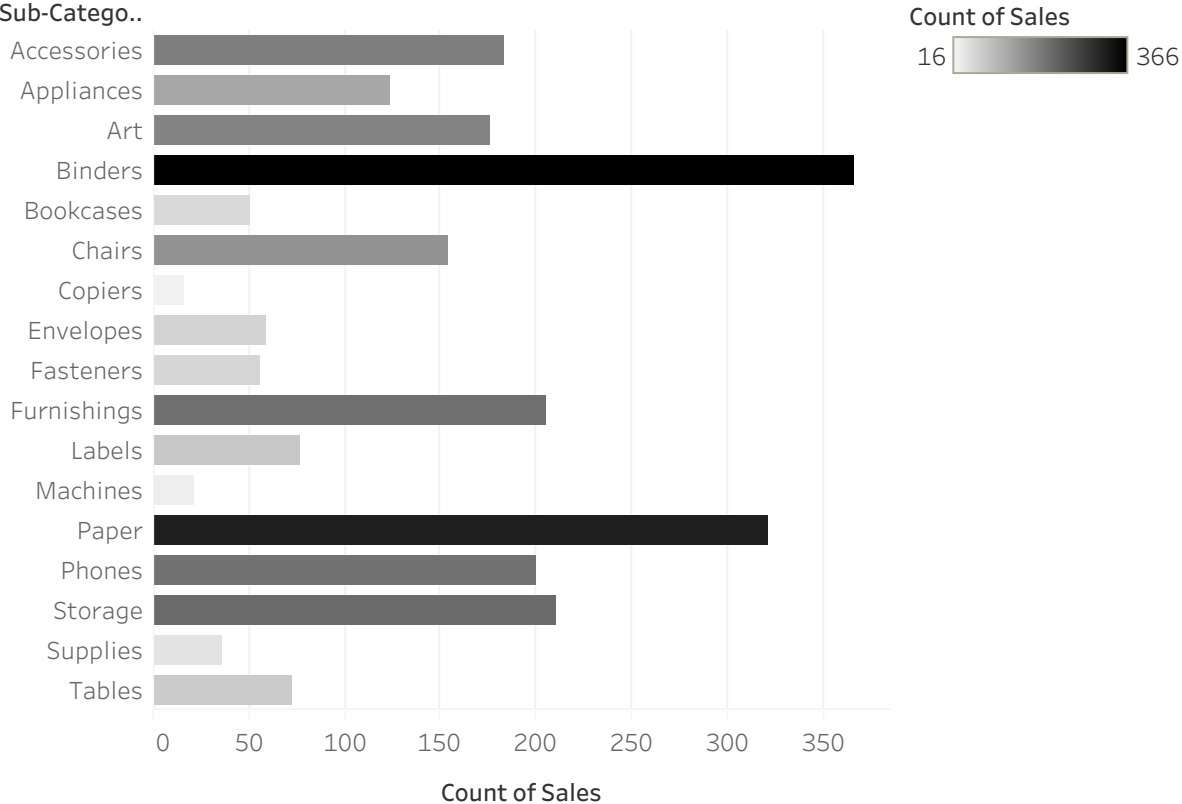
Average sales
per Order
:226.5

Region
West

sc table 1

	Min.	Max.	
Sub-Catego..	Sales	Sales	Sales
Accessories	2	1,929	33,956
Appliances	0	2,405	23,582
Art	1	210	5,765
Binders	1	9,893	56,923
Bookcases	68	2,396	24,157
Chairs	27	3,505	85,231
Copiers	320	17,500	37,260
Envelopes	2	605	4,637
Fasteners	2	58	778
Furnishings	2	1,336	15,254
Labels	2	492	2,451
Machines	84	8,160	26,797
Paper	4	629	17,492
Phones	6	2,736	72,403
Storage	9	1,555	45,930
Supplies	2	4,164	9,467
Tables	67	2,679	39,155

count of sales 1



sc table 2

Sub-Catego..	Min. Sal..	Max. Sa..	Sales
Accessories	1	3,347	61,114
Appliances	3	2,518	30,236
Art	1	1,113	9,212
Binders	1	5,084	55,961
Bookcases	49	3,407	36,004
Chairs	41	2,804	101,781
Copiers	300	14,000	49,749
Envelopes	4	420	4,118
Fasteners	2	93	923
Furnishings	3	1,049	30,073
Labels	3	786	5,079
Machines	12	4,800	42,444
Paper	4	734	26,664
Phones	6	4,159	98,684
Storage	6	1,856	70,533
Supplies	6	8,188	18,127
Tables	24	3,611	84,755

count of sales 2

