



UBER



Overall



Vehicle Type



Revenue



Cancellation



Ratings

Date

01-07-2024



30-07-2024



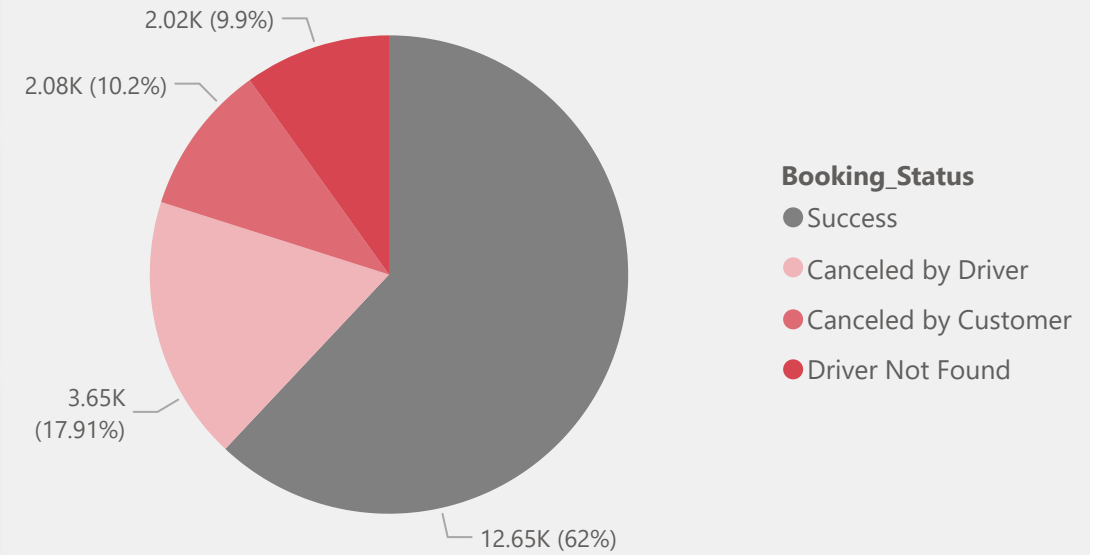
Total bookings

20.41K

Total booking value


7M

Booking Status Breakdown




Volume over time







UBER




Overall




Vehicle Type



Revenue










Cancellation



Ratings

Date

01-07-202430-07-2024

Vehicle Type	Total Booking Value	Success Booking Value	Avg. Distance Travelled	Total Distance Travelled
<div><div>Prime Sedan</div></div>	1.67M	1.06M	15.27	44.97K
<div><div>Prime SUV</div></div>	1.58M	962.25K	15.19	44.73K
<div><div>Prime Plus</div></div>	1.54M	934.88K	14.87	41.46K
<div><div>Mini</div></div>	1.57M	973.65K	15.72	45.06K
<div><div>Auto</div></div>	1.59M	992.78K	6.21	18.12K
<div><div>Bike</div></div>	1.58M	985.07K	16.16	47.64K
<div><div>E-Bike</div></div>	1.62M	994.76K	15.68	46.99K



UBER



Overall



Vehicle Type



Revenue

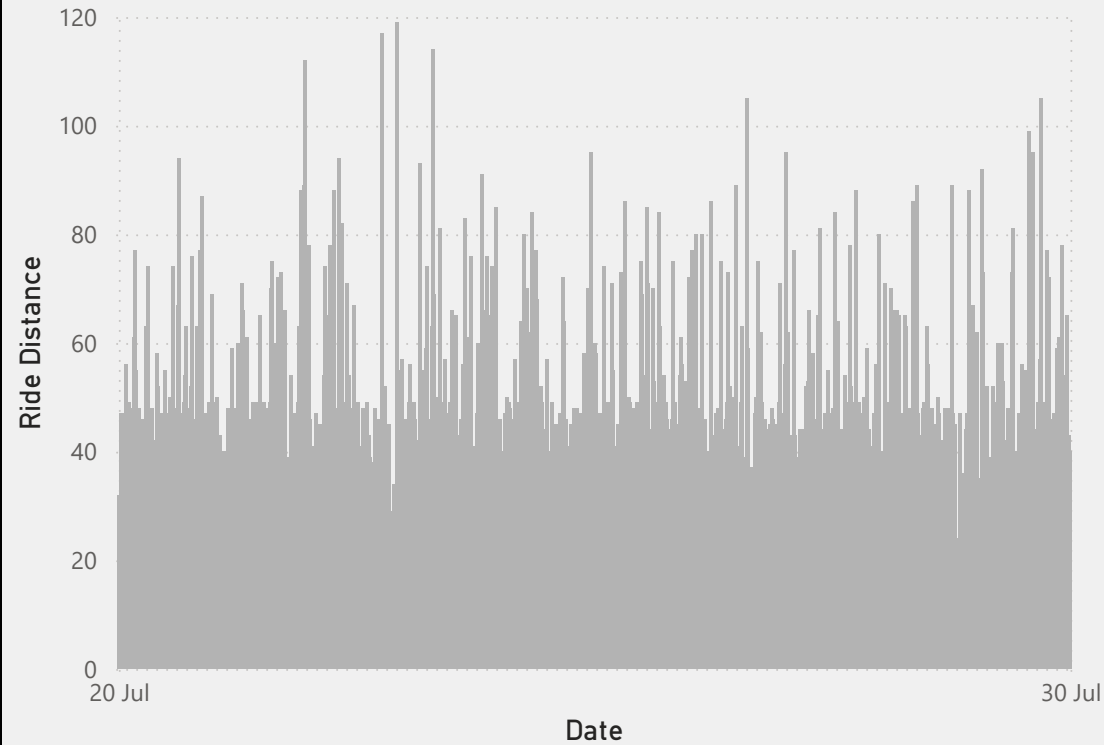


Cancellation



Ratings

Total Distance by Date



Date

20-07-2024



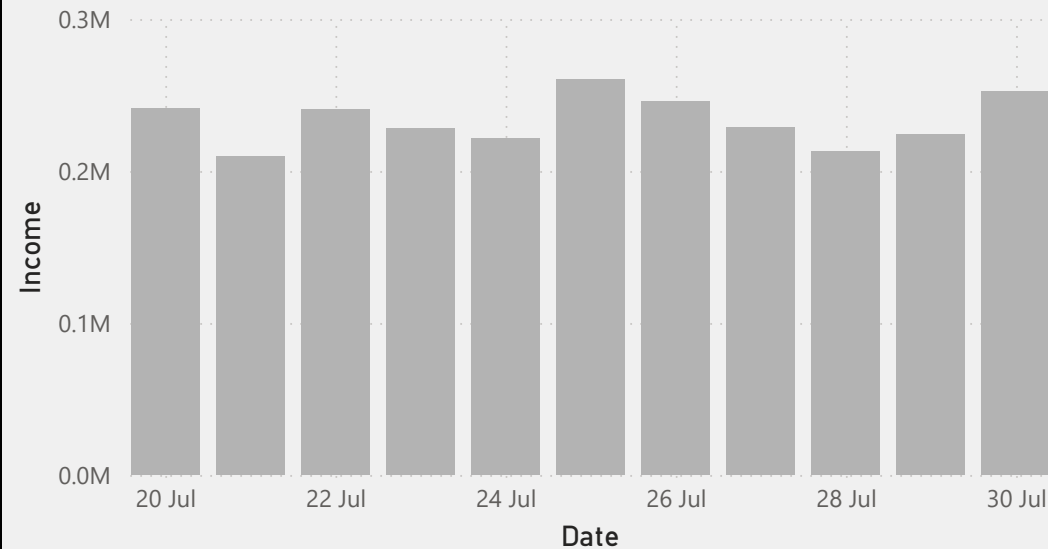
30-07-2024



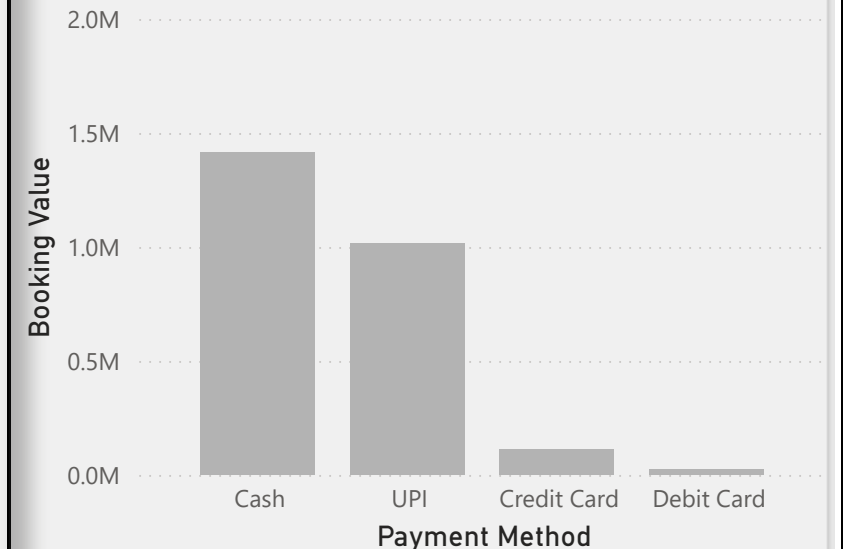
Top 5 Customers

Customer_ID	Sum of Booking_Value
CID970390	2989
CID120072	2991
CID211966	2994
CID159544	2998
CID836942	3757
Total	15729

Income By Date



Revenue by Payment Method





UBER



Overall



Vehicle Type



Revenue



Cancellation



Ratings

Date

17-07-2024



30-07-2024



Total bookings

9488

Succesed bookings

5904

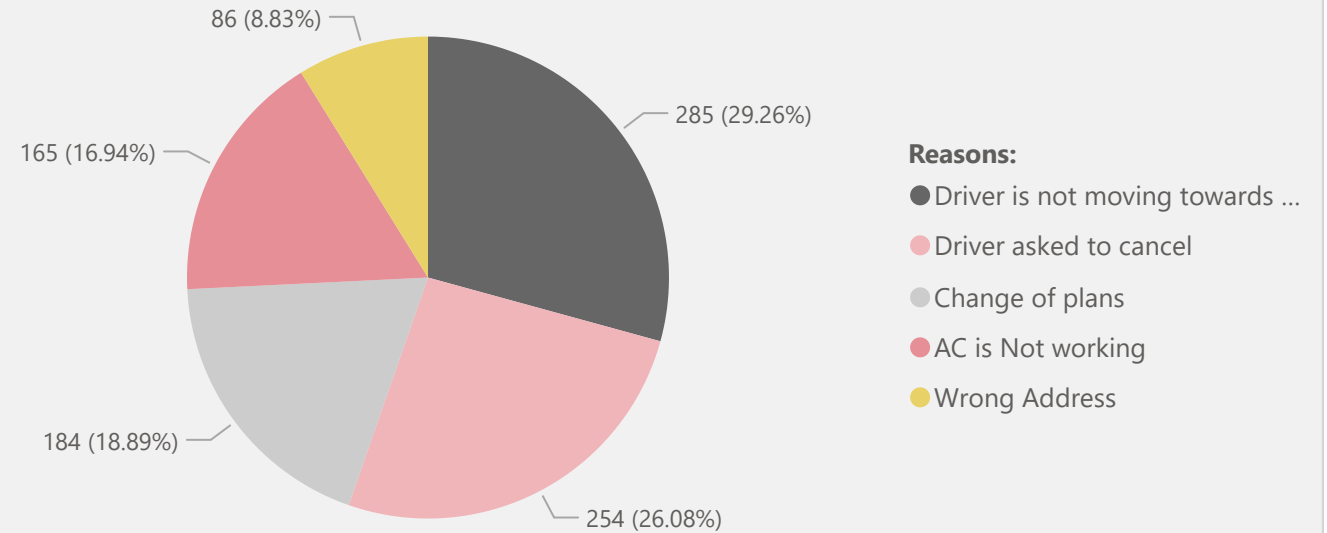
Canceled bookings

2674

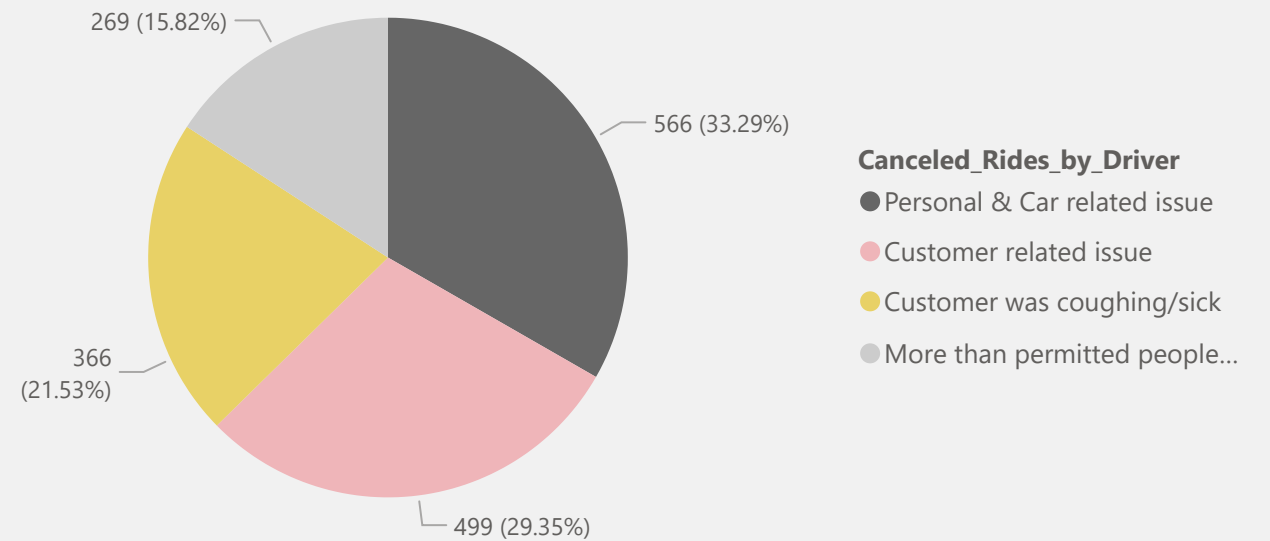
Canceled booking percentage


28.18

Canceled Ride By Customer




Canceled By Driver







UBER




Overall




Vehicle Type



Revenue










Cancellation










Ratings

Driver Rating Average

							
4.00	4.00	4.01	3.99	3.99	3.99	3.99	4.00

Car Rating Average

							
3.99	3.98	4.00	4.02	4.00	3.98	3.98	3.98